
# **Deloitte.** Insights



**FEATURE** 

# Seven lessons COVID-19 has taught us about data strategy

How governments can maximize the value they derive from data

William D. Eggers, Bruce Chew, Nina-Marie Nunes, Alyssa Davis, and Glynis Rodrigues

THE DELOITTE CENTER FOR GOVERNMENT INSIGHTS

Data has played a major role in governments' efforts to combat the effects of COVID-19. Several key lessons have emerged that can shape governments' data strategy even beyond the pandemic.

## Data has enabled rapid pandemic responses

Data drives better decisions. Governments are not new to data-driven decision-making-their efforts to use data to replace intuition with objectivity span decades. In the current COVID-19 crisis, too, governments have quickly reacted to available data and developed strategies to combat the effects of the virus on people, governments, and the economy. Using data, analytics, and emerging technologies, governments made informed policy decisions to enforce restrictive protocols such as travel bans, school closures, quarantine measures, and social distancing to reduce the spread of the virus. In addition, data has informed policy decisions around the release of economic aid, reopening of cities, improving public health capacity, and much more.2

This response has highlighted some key data strategy lessons for governments. From the collection, expiration, and presentation of data to governance and privacy issues, the following seven lessons (figure 1) have emerged postcoronavirus:

- 1. Real-time data is key to resilience
- Data presentation is most effective when it's centered on users
- 3. Cloud converts data from a luxury to a utility
- 4. Data governance is crucial
- 5. A data strategy is incomplete without privacy and security
- 6. Data-sharing enables innovation
- 7. Identifying and addressing data issues can strengthen decision-making

This article provides a quick look into how these principles have helped tackle the pandemic and brought about a change in the thinking of governments when it comes to data strategy.


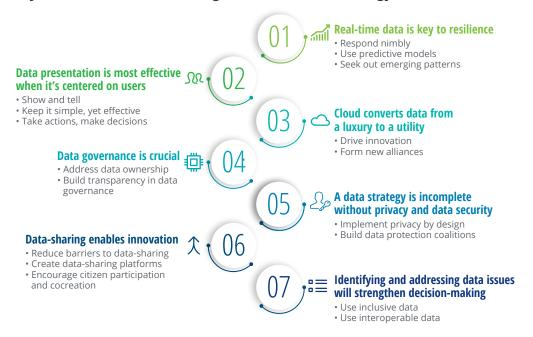


FIGURE 1

#### Seven key lessons COVID-19 has taught us about data strategy



Source: Deloitte analysis.

## 1. Real-time data is key to resilience

To address current uncertainties, governments have accelerated more real-time, data-intensive approaches.<sup>3</sup> These approaches leverage available economic and health data to track and model the spread of the virus, develop therapeutics and vaccines, and manage health care capacity, while also helping ensure a safe passage back to the new normal.

Real-time or "high-velocity" data can be used in multiple ways.

#### RESPOND NIMBLY

Governments have tapped into fast-moving, realtime data to respond quickly. Taiwan, for example, was able to combat the spread of COVID-19 with the help of digital democracy tools focusing on three principles: *fast*, *fair*, and *fun*. The government quickly responded to the threat by testing flight passengers from Wuhan as early as in December 2019. It also activated the Central Epidemic Command Center (CECC), an effort established in 2003 after SARS, to ensure resilience against the COVID-19 spread. To avoid shortages of face masks, it mapped the real-time availability—updated every 30 seconds—of masks in 6,000 pharmacies across the country. Finally, it quickly addressed rumors and conspiracy theories on social media—within two hours—to avoid the spread of misinformation.<sup>4</sup> These tools were key in keeping infection rates in the country as low as 45 infections per million people.<sup>5</sup>

#### **USE PREDICTIVE MODELS**

A host of governments, academic, and health care institutions developed models to predict the virus spread. For example, The US Department of Homeland Security's National Biodefense Analysis and Countermeasures Center developed a predictive modeling tool to evaluate the natural decay of the virus on surfaces. It developed an

online calculator to assess the decay of the virus with a combination of environmental factors such as relative humidity, UV index, and temperature.<sup>6</sup>

#### SEEK OUT EMERGING PATTERNS

Emerging technologies such as artificial intelligence (AI) can enhance the usefulness of data by identifying patterns. To assist researchers in tracking changes in the genetic structure of the virus, a group of health care specialists developed an innovative COVID-19 genotyping tool. Using data from the Global Initiative on Sharing All Influenza Data's COVID-19 data set, the tool compares samples from individual hospitals with global samples. The AI-driven platform takes minutes to generate results-an effort that would have previously taken days. The results provide an understanding of the outbreak and the genetic pattern of the virus, and are assisting in the development of therapeutics and vaccines to fight the virus.7

For a real-time data approach to be effective, processes should be enabled by digital systems that produce data on a real-time basis. Those not yet on the digital transformation journey should move in that direction.<sup>8</sup>

## 2. Data presentation is most effective when it's centered on users

Using the basic principles of data visualization, governments and other institutions are working to make COVID-19 data more easily understandable and accessible. With COVID-19, we've seen the power of a good visualization to go viral and change behavior. Some popular examples include "Flattening the curve," the Johns Hopkins COVID-19 tracker, and the *Washington Post*'s

animated-dots simulation that showed the viral spread in humans over a period of time (figure 2).<sup>12</sup>

Several key takeaways have emerged from leading examples of COVID-19-related data visualization.

#### SHOW AND TELL

The human brain processes images 60,000 times faster than it does text. This means that data shown on a map is more meaningful and can be processed with greater efficiency than numbers on a spreadsheet. The Washington State Department of Health displays important COVID-19 information using visualization tools and metrics on its website for citizens' and policymakers' better understanding. 14

#### KEEP IT SIMPLE, YET EFFECTIVE

Data collected and published regularly by government should be designed keeping the end users in mind. It should be simple and quick to understand, yet powerful, and clearly conveys the desired message.

#### TAKE ACTIONS, MAKE DECISIONS

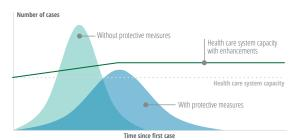
The end goal of data presentation is to improve decision-making and take action. National dashboards should allow users to compare between countries and regions on the same graph, providing a bird's-eye view of the situation. The COVID-19 Healthcare Coalition's COVID-19 Decision Support Dashboard organizes a large amount of vital, complex data into red, yellow, and green indicators that guide reopening strategies for governments and businesses. Additionally, it allows users to tailor their search to focus regions, facilitating comparison and enabling insights on how areas are coping and the effects of policy changes over time.15 The value of data is determined not by the data itself but by the message conveyed, decisions made, and actions taken.

#### FIGURE 2

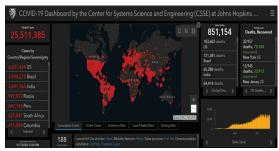
#### Data presentation is most effective when it's centered on users

Examples of powerful data visualization

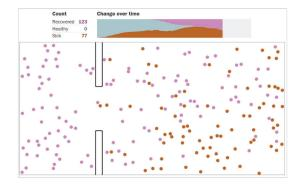
"Flattening the curve"



Johns Hopkins University's Center for Systems Science and Engineering COVID-19 dashboard



The Washington Post's simulation



Sources: William D. Eggers et al., *Governments' response to COVID-19*, Deloitte Insights, April 16, 2020; Johns Hopkins University Coronavirus Resource Center, "Global map," accessed September 2, 2020; Harry Stevens, "Why outbreaks like coronavirus spread exponentially, and how to 'flatten the curve," *Washington Post*, March 14, 2020.

## 3. Cloud converts data from a luxury to a utility

Cloud's importance has also been elevated as a result of the pandemic. Many governments had to abruptly shift to cloud to allow telework, ensure uninterrupted functioning of critical tasks, and provide real-time data updates on the spread of the virus. A sudden transition to a virtual environment has led to a massive increase in the amount of data stored on the cloud.

The pandemic has nudged governments to increasingly use the cloud for a host of other reasons.

#### **DRIVE INNOVATION**

The US Department of Defense created a cloudbased health information management system to build "virtual critical care wards" where COVID patients can be admitted to field hospitals around the country as necessary. The patients can then be monitored with the help of local sensors and we arable devices by a tele-connected critical care team.  $^{16}$ 

#### FORM NEW ALLIANCES

A move to cloud-based tools has accelerated information-sharing and increased connectivity across the ecosystem. A number of organizations including The Future Society, Stanford University's Institute for Human-Centered Artificial Intelligence (HAI), and UNESCO joined forces to organize data collected on the pandemic globally, to assist world leaders to make better decisions and take actions.<sup>17</sup>

#### 4. Data governance is crucial

The current pandemic has highlighted several data usage concerns and raised important questions about data governance, driving pressures for robust data governance frameworks that include data ownership and transparency.

#### ADDRESS DATA OWNERSHIP

Data control and ownership is an ongoing concern; one study found that 79% of individuals want to be informed when their data is shared. <sup>18</sup> Establishing frameworks to determine the purpose of the data, who manages it, and when or how it can be captured and stored can make data usage more ethical and effective, even under the pressure of a pandemic. For example, in the COVID-19 app of the UK National Health Service (NHS), the Department of Health and Social Care, along with NHS England and NHS Improvement are the designated data controllers that decide the purpose of data collection, whether data should be further shared, the duration for which the app can retain the data, and more. <sup>19</sup>

## BUILD TRANSPARENCY INTO DATA GOVERNANCE

Transparency raises trust and increases the likelihood of compliance with rules and guidelines.

When Singapore rolled out its contact-tracing app TraceTogether, the government was transparent about the logic, code, and algorithm used. Additionally, a policy brief and a government report explaining the rationale behind the app, the protocol, and the codebase was published to facilitate an open review.<sup>20</sup>

A "purpose-built" system should show users what data is being collected and how it is being used, as well as outline the ability of the citizen to control both. Going forward, with user controls, citizens can adjust how much data they wish to share and for what benefits with different government agencies. This could help increase citizens' willingness to part with some privacy and share data for the greater good.<sup>21</sup>

## 5. A data strategy is incomplete without privacy and data security

With vast troves of personal data being collected by governments, there has been obvious concern about data protection. Since the pandemic exploded in early 2020, instances of data breaches, phishing scams, ransomware attacks, and frauds targeting government, health care, and citizens have been on the rise. <sup>22</sup> Cyberattacks reported to the FBI increased 400% in the early days of COVID-19. <sup>23</sup> In April, the United Kingdom's National Cyber Security Centre took down 83 phishing attempts within a day of introducing its new suspicious email reporting service. <sup>24</sup> Due to the increasing level of concern, data security and privacy have to be a part of government's DNA.

#### IMPLEMENT PRIVACY BY DESIGN

Privacy is an essential component of data strategy in the post-COVID world. The concept of privacy by design aims to protect individuals' privacy by incorporating it upfront into the design of technologies, processes, and infrastructure. <sup>25</sup> For

example, Google and Apple have joined hands to help the US health authorities control the spread of the virus through their app with privacy built into the system. The privacy steps include anonymizing data, use of cyclic keys (instead of static) to protect identity, and explicit user consent to upload activity data to the cloud.<sup>26</sup>

The concept of privacy by design aims to protect individuals' privacy by incorporating it upfront into the design of technologies, processes, and infrastruture.

Anonymizing data by either encrypting, removing, or replacing sensitive data within the data sets, while still ensuring the essence of the data set, is a common approach used to protect privacy. For example, in Belgium, telecommunication operators are providing mobile-location data to be combined with health data to generate a collective anonymized data set to guide the government's response to COVID-19.<sup>27</sup>

#### **BUILD DATA PROTECTION COALITIONS**

Staying on the right side of legal, ethical, and privacy concerns requires constant effort and monitoring by governments, citizens, and the private sector. For example, Estonia sought assistance from the private sector to develop a contact-tracing app that protects citizen privacy according to guidelines from the European Data Protection Board.<sup>28</sup> In another example, the Global Privacy Assembly, comprising 30 data protection regulators across countries, launched a COVID-19 taskforce to address governments' privacy

concerns, along with promoting innovation through data to battle the pandemic.<sup>29</sup>

With extensive collection of personal data in recent times, the need for stronger data privacy laws has become more urgent in many countries. For example, two federal COVID-19 privacy bills—the Public Health Emergency Privacy Act and the COVID-19 Consumer Data Protection Act—were introduced in the US Congress to help ensure transparency of data collection after user consent, and restriction on data usage.<sup>30</sup>

## 6. Data-sharing enables innovation

The pandemic has pushed governments to evolve existing data-sharing and interoperability norms to accelerate cross-sector and cross-border collaboration, ultimately fostering innovation as well.

REDUCE BARRIERS TO DATA-SHARING Some countries established special data-sharing frameworks to respond to the pandemic. For example, until the pandemic ends, the Italian government is following a special legal framework to allow collection and sharing of health data by public health institutions and private players that are a part of the national health ecosystem.<sup>31</sup> Such arrangements provide an opportunity for governments to reexamine their existing data-sharing processes and realign them for the future.

CREATE DATA-SHARING PLATFORMS
The US National Institutes of Health introduced a central secure repository with COVID health records of numerous patients in the country to help researchers understand the behavior of the virus and develop treatments effectively. The platform gathers medical records from health providers in the country and organizes and standardizes the data to make it accessible to researchers.<sup>32</sup>

## ENCOURAGE CITIZEN PARTICIPATION AND COCREATION

In Germany, the National Disease Control Center's smart devices app allows citizens to voluntarily donate personal data such as heart rate, temperature, and sleep patterns. The data is then anonymized and used to predict early symptoms. The insights allow health authorities to track patients all the way down to their postal codes. <sup>33</sup> In Taiwan, the government's collaboration platform, vTaiwan, brought together citizens, academia, and software developers to develop various tools to effectively respond to the virus; the real-time face mask maps mentioned previously were an outcome of the collaboration. <sup>34</sup>

Governments should continue to be open to nontraditional methods of data collection for better and accurate policy-making in the post-COVID world.

## 7. Identifying and addressing data issues will strengthen decision-making

Data-driven decisions are only as reliable as the data itself. The pandemic highlighted significant drawbacks in data currently available to governments, such as biases, reporting inconsistency, and lack of completeness. Analysts and decision-makers should identify and correct these data issues as they make critical decisions that can impact people's lives. For example, the virus affects men and women differently, which should guide vaccine development—but data dashboards often show no gender breakup in the cases. Data should, ideally, represent race, age, ethnicity, gender, and living and social conditions to avoid inequality and bias, and facilitate better decision-making.

#### **USE INCLUSIVE DATA**

To ensure its pandemic response policy was inclusive, the Italian government included a member of the European Disability Forum in the taskforce while designing phase two of reopening. <sup>36</sup> The UK Office of National Statistics is adapting existing surveys by making them more inclusive to understand the impact of the pandemic on vulnerable populations; the office is trying to collect new data, in addition to the census data, on disabled populations, ethnic groups, and others.<sup>37</sup>

#### USE INTEROPERABLE DATA

With so much rapid change on the ground, to avoid biases and ensure reliability, data should be collected from multiple sources. Existing and new data standards can also reduce data disparity. For example, Fast Healthcare Interoperability Resources (FHIR) is a standard used by many health care organizations for managing and reporting health data. In May 2020, to fast-track electronic reporting of cases, the Centers for Disease Control and Prevention developed an app based on the FHIR standards. The new tool added COVID test results to a patient's electronic health record and enabled health care providers to automatically send patients to public health departments without human intervention.<sup>38</sup>

The pandemic has shown once again that data is one of government's greatest assets. While data is available in abundance, governments need integrated and holistic data strategies to maximize the value they derive from the data. These seven key lessons from the COVID-19 response provide the opportunity for governments to refresh and strengthen their existing data strategies.

#### **Endnotes**

- 1. Mahesh Kelkar et al., *Mission analytics: Data-driven decision making in government*, Deloitte University Press, 2016.
- 2. Gabriel Wainer, "Predicting possible outcomes to coronavirus and other pandemics with models and simulations," The Conversation, April 15, 2020.
- 3. William D. Eggers et al., Governments' response to COVID-19, Deloitte Insights, April 16, 2020.
- 4. Apple Podcasts, "How Taiwan used digital tools to solve the pandemic with Audrey Tang," The TED Interview, June 1, 2020.
- 5. Dark Daily, "Taiwan's containment of COVID-19 outbreak demonstrates importance of rapid response, including fast access to clinical laboratory tests," March 23, 2020.
- 6. Global Biodefense, "DHS launches new modeling tool for predicting SARS-CoV-2 virus stability indoors," May 23, 2020; US Department of Homeland Security, "Estimated airborne decay of SARS-CoV-2 (virus that causes COVID-19)," accessed August 11, 2020.
- 7. University Health Network, "Al scientist develops platform to track changes in genetic structure of COVID-19 virus," Medical Xpress, June 15, 2020.
- 8. Nadun Muthukumarana and Costi Perricos, "Navigating the new normal with data driven decision making," Deloitte, 2020.
- 9. Tableau, "Stephen Few on Data Visualization: 8 Core Principles," accessed August 11, 2020.
- 10. Siobhan Roberts, "Flattening the coronavirus curve," New York Times, March 27, 2020.
- 11. Johns Hopkins University & Medicine Coronavirus Resource Center "Global map," accessed August 11, 2020.
- 12. Amanda Makulec, "Move over, data visualization. The era of 'data simulation' is here," Fast Company, June 1, 2020
- 13. William D. Eggers and Amrita Datar, *Connecting data to residents through data storytelling*, Deloitte Insights, May 29, 2018.
- 14. Washington State Department of Health, "New dashboards make COVID-19 data visual," press release, April 3, 2020.
- 15. COVID-19 Healthcare Coalition, "COVID-19 Healthcare Coalition launches COVID-19 decision support dashboard," Newswise, May 29, 2020.
- 16. Susan Miller, "DOD's plan for 'virtual critical care wards' for COVID-19 patients," Defense Systems, April 22, 2020.
- 17. The Future Society, "New global alliance takes on complex COVID-19 data," PR Newswire, July 9, 2020.
- 18. Cameron F. Kerry and John B. Morris, "Why data ownership is the wrong approach to protecting privacy," Brookings, June 26, 2019.
- 19. NHS England, "NHS COVID-19 Data Store," accessed September 9, 2020.
- 20. Satchit Balsari , Caroline Buckee, and Tarun Khanna, "Which Covid-19 data can you trust?," *Harvard Business Review*, May 8, 2020.

- 21. Deloitte & Ryerson University, "Privacy by design: Setting a new standard for privacy certification," accessed August 11, 2020.
- 22. Interpol, "Interpol report shows alarming rate of cyberattacks during COVID-19," August 4, 2020.
- 23. MonsterCloud, "Top Cyber security experts report: 4,000 cyber attacks a day since covid-19 pandemic," PR Newswire, August 11, 2020.
- 24. National Cyber Security Centre, "Public embraces email reporting service created after spike in coronavirus-related scams," April 22, 2020.
- 25. Piyush Pandey et al., *Making smart cities cybersecure: Ways to address distinct risks in an increasingly connected urban future*, Deloitte Insights, April 11, 2019.
- 26. Russell Brandom and Adi Robertson, "Apple and Google are building a coronavirus tracking system into iOS and Android," The Verge, April 10, 2020.
- 27. Jens-Henrik Jeppesen and Pasquale Esposito, "COVID-19: European data collection and contact tracing measures," Center for Democracy and Technology, April 29, 2020.
- 28. Anett Numa, "How do you trace Covid-19 while respecting privacy?," E-estonia, April 2020.
- 29. Global Privacy Assembly, "Global Privacy Assembly launches COVID-19 taskforce," May 27, 2020.
- Adam Schwartz, "Two federal COVID-19 privacy bills: A good start and a misstep," Electronic Frontier Foundation, May 28, 2020.
- 31. OECD, "OECD policy responses to coronavirus (COVID-19)," April 14, 2020.
- 32. Mark Rockwell, "NIH creates central database for COVID-19," FCW, June 17, 2020.
- 33. Douglas Busvine, "Germany launches smartwatch app to monitor coronavirus spread," Reuters, April 7, 2020.
- 34. Andreas Kluth, "If we must build a surveillance state, let's do it properly," Bloomberg, April 22, 2020.
- 35. Alisha Haridasani Gupta, "Does Covid-19 hit women and men differently? U.S. isn't keeping track," *New York Times*, April 3, 2020.
- 36. Rebecca Root, "How to ensure a disability-inclusive response to COVID-19," Devex, May 7, 2020.
- 37. Kate Richards, "COVID-19 is hitting the poorest the hardest, but inclusive data can help protect them," Global Partnership for Sustainable Development Data, May 21, 2020.
- 38. Neel V. Patel, "The US has no idea how to manage all the testing data it's collecting," MIT Technology Review, May 7, 2020.

### **Acknowledgments**

**Mahesh Kelkar** and **Neha Malik** from the Deloitte Center for Government Insights reviewed the draft at critical junctures and contributed their ideas and insights to this study.

Many subject matter experts from throughout the Deloitte network contributed to this report. In particular, the authors would like to thank **AnnaMaria Shaker**, **Matthew Dunagan**, **Christina Cadrecha**, and **Paul Needleman**.

#### **About the authors**

#### William D. Eggers | weggers@deloitte.com

William D. Eggers is the executive director of Deloitte's Center for Government Insights, where he is responsible for the firm's public sector thought leadership. His most recent book is *Delivering on Digital: The Innovators and Technologies that Are Transforming Government* (Deloitte University Press, 2016). His other books include *The Solution Revolution*, the *Washington Post* best-seller *If We Can Put a Man on the Moon*, and *Governing by Network*. He coined the term Government 2.0 in a book by the same name. His commentary has appeared in dozens of major media outlets including the *New York Times*, the *Wall Street Journal*, and the *Washington Post*.

#### Bruce Chew | brchew@deloitte.com

Bruce Chew is a managing director with Monitor Deloitte, Deloitte Consulting LLP's strategy service line. For more than 20 years, his work has focused on strategy development and implementation and the building of organizational capabilities. Chew is a former Harvard Business School professor and has twice served on the advisory board panel for the President's Federal Customer Service Awards. He has worked with the federal government, universities, and companies across a broad range of industries.

#### Nina-Marie Nunes | ninunes@deloitte.com

Nina-Marie Nunes is a leader in the Analytics & Cognitive practice of Deloitte's Government & Public Services practice. She focuses on connecting data to mission-related objectives in health care.

#### Alyssa Davis | alydavis@deloitte.com

Alyssa Davis is a senior consultant in the Strategy practice of Deloitte's Government & Public Services practice. She works with agencies to implement new strategies, business processes, and emerging technologies to address their most pressing challenges.

#### Glynis Rodrigues | glyrodrigues@deloitte.com

Glynis Rodrigues is a researcher with the Deloitte Center for Government Insights. Her research focuses on emerging trends in government and topics related to higher education.

#### **Contact us**

Our insights can help you take advantage of change. If you're looking for fresh ideas to address your challenges, we should talk.

#### **Practice leadership**

#### Mark Urbanczyk

Principal | Analytics and Cognitive, GPS Strategy & Analytics +1 571 882 7166 | murbanczyk@deloitte.com

Mark Urbanczyk is a principal in the Analytics and Cognitive offering within the GPS Strategy & Analytics offering portfolio.

#### Juergen Klenk

Principal | Deloitte Consulting +1 571 212 4396 | jklenk@deloitte.com

Juergen Klenk is a principal with Deloitte Consulting LLP's Monitor Strategy practice.

#### The Deloitte Center for Government Insights

#### William D. Eggers

Executive director | Deloitte Center for Government Insights | Deloitte Services LP +1 571 882 6585 | weggers@deloitte.com

William D. Eggers is the executive director of Deloitte's Center for Government Insights, where he is responsible for the firm's public sector thought leadership.

#### **Bruce Chew**

Managing director | Deloitte Consulting LLP +1 617 437 3526 | brchew@deloitte.com

Bruce Chew is a managing director with Monitor Deloitte, Deloitte Consulting LLP's Strategy service line.

### **About the Deloitte Center for Government Insights**

The Deloitte Center for Government Insights shares inspiring stories of government innovation, looking at what's behind the adoption of new technologies and management practices. We produce cutting-edge research that guides public officials without burying them in jargon and minutiae, crystalizing essential insights in an easy-to-absorb format. Through research, forums, and immersive workshops, our goal is to provide public officials, policy professionals, and members of the media with fresh insights that advance an understanding of what is possible in government transformation. To learn more, visit Deloitte.com.

#### **Government & Public Services practice**

Deloitte's Government & Public Services practice—our people, ideas, technology, and outcomes—are all designed for impact. Deloitte Consulting LLP is recognized as an industry leader, ranked No. 1 globally by IDC, Gartner, and ALM Intelligence, and also named a leader in US systems integrators serving the federal government by IDC and in global cloud consulting by ALM Intelligence. Deloitte's Government & Public Services practice serves all 15 US cabinet-level agencies, the majority of civilian agencies, all branches and agencies of the Department of Defense (DoD), and many state and local governments. Deloitte's team offers industry-leading experience and capabilities in strategy and analytics, operations, technology and cloud consulting, and customer experience transformation, and has a proven track record with government. To learn more, visit Deloitte.com.



Sign up for Deloitte Insights updates at www.deloitte.com/insights.



Follow @DeloitteInsight

#### **Deloitte Insights contributors**

Editorial: Aditi Rao, Sayanika Bordoloi, Abrar Khan, and Rupesh Bhat

Creative: Sylvia Yoon Chang and Molly Woodworth

Promotion: Alexandra Kawecki Cover artwork: Alex Nabaum

#### **About Deloitte Insights**

Deloitte Insights publishes original articles, reports and periodicals that provide insights for businesses, the public sector and NGOs. Our goal is to draw upon research and experience from throughout our professional services organization, and that of coauthors in academia and business, to advance the conversation on a broad spectrum of topics of interest to executives and government leaders.

Deloitte Insights is an imprint of Deloitte Development LLC.

#### About this publication

This publication contains general information only, and none of Deloitte Touche Tohmatsu Limited, its member firms, or its and their affiliates are, by means of this publication, rendering accounting, business, financial, investment, legal, tax, or other professional advice or services. This publication is not a substitute for such professional advice or services, nor should it be used as a basis for any decision or action that may affect your finances or your business. Before making any decision or taking any action that may affect your finances or your business, you should consult a qualified professional adviser.

None of Deloitte Touche Tohmatsu Limited, its member firms, or its and their respective affiliates shall be responsible for any loss whatsoever sustained by any person who relies on this publication.

#### **About Deloitte**

Deloitte refers to one or more of Deloitte Touche Tohmatsu Limited, a UK private company limited by guarantee ("DTTL"), its network of member firms, and their related entities. DTTL and each of its member firms are legally separate and independent entities. DTTL (also referred to as "Deloitte Global") does not provide services to clients. In the United States, Deloitte refers to one or more of the US member firms of DTTL, their related entities that operate using the "Deloitte" name in the United States and their respective affiliates. Certain services may not be available to attest clients under the rules and regulations of public accounting. Please see www.deloitte.com/about to learn more about our global network of member firms.