Deloitte. Insights

A report from the Deloitte Center for Technology, Media & Telecommunications



2022 Digital media trends, 16th edition

Toward the metaverse

About the Deloitte Center for Technology, Media & Telecommunications

In a world where speed, agility, and the ability to spot hidden opportunities can separate leaders from laggards, delay is not an option. Deloitte's Center for Technology, Media & Telecommunications helps organizations detect risks, understand trends, navigate tough choices, and make wise moves.

While adopting new technologies and business models normally carries risk, our research helps clients take smart risks and avoid the pitfalls of following the herd—or sitting on the sidelines. We cut through the clutter to help businesses drive technology innovation and uncover sustainable business value. Armed with the Center's research, TMT leaders can efficiently explore options, evaluate opportunities, and determine whether it's advantageous to build, buy, borrow, or partner to attain new capabilities.

The Center is backed by Deloitte LLP's breadth and depth of knowledge—and by its practical TMT industry experience. Our TMT-specific insights and world-class capabilities help clients solve the complex challenges our research explores. Now, you have access to select research and resources that can help you see risk differently, act with confidence, and command your future.

Connect

To learn more about the Deloitte Center for Technology, Media & Telecommunications and to stay up to date on our latest research and insights, please visit www.deloitte.com/us/tmtcenter.

Subscribe

To receive TMT email communications, please subscribe at https://my.deloitte.com/subscriptions.html and select your areas of interest.

Engage

Follow us on Twitter at: @DeloitteTMT.

Contents

Introduction

The SVOD conundrum

How can SVOD providers ke

The shifting sands of media

People are finding more rele entertainment on social me

Gaming draws younger generation connected life

Toward the metaverse

Endnotes

	2
	4
eep subscribers around?	6
and entertainment	8
evant, engaging, and shared dia	9
erations more accustomed to	10
	12
	16
	17

Introduction

HIS YEAR'S DIGITAL media trends survey revealed that media companies in the United States are now feeling more turbulence from the deeper currents shaping consumer behavior. After 15 years of growth, streaming video on-demand (SVOD) services have successfully unbundled video, lowered costs to consumers, and ignited fierce competition among providers. Top SVOD services are consolidating content and taking the competition for subscribers into global markets. But they face greater pressure to attract and retain subscribers who have grown savvier about their subscriptions and more cost-conscious.

SVOD services should be aware that more audiences are finding entertainment, community, and even meaning, elsewhere.

In that same 15 years, screen-based entertainment has evolved beyond TV and movies. Streamers and studios are challenged to attract and retain younger generations who have grown up with smartphones, social media, and video games, which deliver finely tuned experiences that are social, interactive, and immersive. So, while SVOD providers may have disrupted TV and movies, the medium—and its business models—still looks much the same as it did when they were created 15 years ago.

Since then, social media has expanded and evolved dramatically. Social media services now deliver


finely tuned and personalized feeds of images, video, music, news, gaming, and shoppable media to billions of users, all lit up by social networking and provided *for free*. Top services are adding new lines of revenue by becoming retail destinations and leveraging influencers and creator economies to reinforce engagement and purchasing.

Meanwhile, thanks to smartphones, competitive esports, and rich, Hollywood-level experiences that cast the player as the star, gaming has gone global and expanded across generations. Gaming may have started as an individual experience, but it is now highly social. And game companies have evolved to monetize many aspects of gaming, from subscriptions, in-game purchasing, and extensible games that operate more like services, to embracing the social experience of gaming with multiplayer, branded content, and virtual goods.

Although SVOD broke apart the cable bundle, since then, streamers and studios have mostly focused their innovation strategies on content delivery and licensing rights. Social media and gaming companies have been quickly evolving their business models and products, leveraging technology, and capitalizing on behaviors. This doesn't mean all digital media must become social and interactive. But SVOD services should be aware that more audiences are finding entertainment, community, and even meaning, elsewhere.

This year's study expanded beyond the United States: We also included the United Kingdom, Germany, Brazil, and Japan—areas where media and entertainment companies are competing for digitally mature audiences. Overall, the trends we're seeing in the United States are echoed in these countries, with the same generational contours. Amidst a global pandemic that has constrained in-person activity, people and companies are being accelerated into digital life, setting the stage for the current excitement about the metaverse—where virtual spaces become common destinations for work and play. But these shifts were already in place before COVID-19. With millions recording themselves doing the latest viral dance moves, influencers driving sudden demand spikes for products, top musicians delivering other-worldly concert experiences to global gaming audiences, and virtual goods becoming valuable and scarce with

Amidst a global pandemic that has constrained in-person activity, people and companies are being accelerated into digital life, setting the stage for the current excitement about the metaverse—where virtual spaces become common destinations for work and play.



non-fungible tokens (NFTs) and cryptocurrencies, digital life may be gaining on so-called real life.

Social media broke open the TV screen and made fame much more accessible. Gaming enables us to act in the movie. Media and entertainment executives—and especially those in SVOD—should be thinking hard about how people socialize around entertainment and how entertainment itself is becoming more personalized, interactive, and immersive. The business models that have brought them this far, and even the technologies they have relied on, may not carry them through the next wave of change.

ABOUT DIGITAL MEDIA TRENDS

The 16th edition of the Digital Media Trends survey was conducted by Deloitte's Technology, Media and Telecommunications (TMT) practice. The US survey was fielded by an independent research firm in December 2021 and employed an online methodology among 2,000 US consumers. All data is weighted back to the most recent Census data to give a representative view of consumer sentiment and behaviors. The survey was also fielded in the UK (n=1,002), Germany (n=1,002), Brazil (n=1,000), and Japan (n=1,000) in December 2021 and January 2022. All data from the global markets is weighted to be nationally representative. For meaningful changes, we look for differences in year-over-year tracking and generations of at least five percentage points. We define the five generations represented in the survey below:



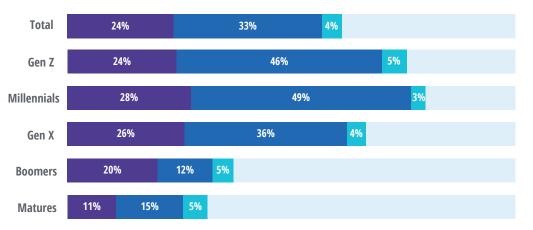
The SVOD conundrum

HE SHIFT TO streaming video has been extremely successful at disrupting television, though potentially far less profitable.¹ Like T and movies before them, SVOD companies have relied on the innate emotional and intellectual value of their stories to engage audiences and monetize their attention. But will people always value this kind of passive, lean-back-and-watch experience? That's the big question. As more major media providers launch their own streaming video services, competition among them has heated up, just as their value proposition to audiences may be losing some of its luster.

For top SVOD services, growth in North American subscribers has slowed.² As they pursue global markets, and as those markets mature, they may FIGURE 1

Churn for paid streaming video services remains high in the United States—especially among younger generations Changes to paid streaming video services (percentage US consumers)

Added during the last six months



Note: N (All US consumers) = 2,000. Source: Digital media trends, 16th edition (March 2022).

,		
v		
v		

be facing the same challenge. For consumers, getting their entertainment through the fragmented SVOD landscape requires more effort and, increasingly, nearly as much money.³ Over the past two years, US consumers have become increasingly frustrated when they lose content to other services, have to manage multiple subscriptions, and receive poor recommendations.

These conditions lead to churn: when people cancel, or both add and cancel, a paid SVOD service. In the United States, the average churn rate has remained consistent since 2020 at about 37% across all paid SVOD services (figure 1).4 It should be noted, however, that churn for a given service might be significantly lower than the overall average. In the United Kingdom, Germany,

Both added and cancelled during the last six months

Cancelled during the last six months
Neither added nor cancelled during the last six months

Brazil, and Japan, the overall churn rate is closer to 30%. (This number varies for each country, largely driven by subscription penetration and number of SVOD services.)

People are attracted to SVOD by the content, but they often leave due to cost. Generation Z consumers are especially sensitive to services being too expensive. It costs money to acquire subscribers, so losing them too quickly can hamper providers' ability to recoup their acquisition costs.⁵ However, cancelling a service doesn't mean they won't return. One-quarter of US consumers have cancelled a streaming video service in the past 12 months and resubscribed to the same service, with younger generations significantly more likely to return (figure 2). In

the United Kingdom, Germany, Brazil, and Japan, around 22% overall have churned and returned. Once again, the behavior is stronger among younger generations.

Why do respondents say they churn and return? Either a new season of their favorite show was released, they got a free or discounted rate, or content they wanted to watch moved to the service. Around a quarter of people across the countries we surveyed admit they routinely cancel and resubscribe to manage costs. In every country we surveyed, consumers-particularly Gen Zs and Millennials—are getting savvier about determining how much money they will spend on what content. As we have stated before, it looks like consumers are winning the streaming wars.

FIGURE 2

Younger generations are also prone to canceling and then resubscribing

Cancels and then renews paid streaming video service within the last 12 months (percentage consumers)

		Generation Z	Millennials	Generation X	Boomers + Matures
US	25%	35	38	28	7
Brazil	33%	42	39	31	21
UK	23%	44	33	23	6
Germany	19%	38	34	16	6
Japan 129	%	24	20	11	4

Notes: N (All US consumers) = 2.000: (All Brazil consumers) = 1.000: (All UK consumers) = 1.002: (All Germany consumers) = 1,002; (All Japan consumers) = 1,000. Source: Digital media trends, 16th edition (March 2022).

How can SVOD providers keep subscribers around?

O RETAIN MORE subscribers, SVOD providers are exploring ways to shift the value proposition in their favor. Offering flexible pricing options could be the most direct path. Among consumers in all five countries surveyed, options that allowed people to watch ads in exchange for lower costs-or at no cost-are the most popular (figure 3). Ad-supported tiers could attract more cost-conscious subscribers. And even when there are lulls in engaging content, subscribers may not cancel their subscription if the cost is low enough.

FIGURE 3

Across the countries we surveyed, more than half would favor an ad-supported streaming video service

Consumer preference for a new streaming video service model (percentage consumers)

	0		<u> </u>		,
	US	UK	Germany	Brazil	Japan
12 minutes of ads per hour/no monthly fee	34	44	41	34	55
Six minutes of ads per hour/monthly fee (\$6/£5/€6/R\$20/¥750)	25	17	21	26	15
No ad/monthly fee (\$12/£10/€12/R\$40/¥1,500)	41	39	38	40	30

Notes: N (All US consumers) = 2,000; (All UK consumers) = 1,002; (All Germany consumers) = 1,002; (All Brazil consumers) = 1,000; (All Japan consumers) = 1,000. Source: Digital media trends, 16th edition (March 2022).



Streaming services can also use gated content to offer consumers pricing tiers. Some companies are experimenting with offering premium access to everything at a higher price and cheaper options for less content. Our global study found that many respondents thinking of cancelling a paid SVOD service would likely keep their subscriptions if they could get a discount. Some would be willing to watch more ads, or less content, or wait 45 days to watch a new release (figure 4).

FIGURE 4

Annual subscriptions and ad-supported options might convince some global consumers to stay

Reduced cost options that might keep consumers from cancelling streaming video services (percentage of consumers)

	US	UK	Germany	Brazil	Japan
No ads or restrictions on what I can watch but requires an annual 12-month subscription	24	21	22	36	19
12 minutes of ads per hour but no restrictions on what I can watch	18	11	10	16	12
No ads but must wait 45 days after release date to watch premium TV shows and movies	12	14	10	13	13
No ads and no access to live sports, but can watch games and highlights the next day	9	10	10	11	5
None of these options would convince me to keep the subscription	37	44	48	24	51

Notes: N (All US consumers) = 2,000; (All UK consumers) = 1,002; (All Germany consumers) = 1,002; (All Brazil consumers) = 1,000; (All Japan consumers) = 1,000. Source: Digital media trends, 16th edition (March 2022).

Bundles and perks can also support subscriber retention. If US respondents were thinking about cancelling an SVOD service, 37% said that access to first-run movies would convince them to stay, and 34% would stay if a loyalty program were included. Among Gen Zs and Millennials, about 51% would stay if their subscription included a gaming or music service or another SVOD service. All of these pathways could reinforce the value of SVOD, help with retention, and even support greater profitability, but they can also put different pressures on revenues. However, SVOD itself may be facing a greater challenger in the evolving preferences of younger generations: Gen Z and Millennial consumers who have grown up with social and interactive media.

The shifting sands of media and entertainment

VERALL, OUR SURVEY showed watching TV and movies at home remains the favorite entertainment activity, but this trend skews significantly toward older generations. Across all five countries surveyed—the United States, the United Kingdom, Germany, Brazil, and Japan—Gen Z respondents cited *playing video games* as their favorite entertainment activity. More generations may catch up. For UK Millennials, gaming is a close second to watching TV and movies at home, and Japanese Millennials rank playing video games as second to browsing the internet. Similarly, use of social media is high



and skews toward younger generations. Social has become a gateway for video, music, news, gaming, and the communities and content creators that keep it all moving.

Social media and gaming further challenge retention for SVOD services. Every time a streaming show ends, a recommendation fails to engage, when subscription costs mount, or even when attention strays—these are moments when people may turn to social media and gaming. Yet, larger generational changes are likely underway, shifting the sands of the media and entertainment landscape.

People are finding more relevant, engaging, and shared entertainment on social media

OCIAL MEDIA SERVICES have become increasingly dynamic spaces. For many consumers, these services have offered essential ways to connect, gather information, and stay entertained. They provide both passive and active experiences and offer up near-infinite streams of personalized content-all lit up with swarming behaviors around trending content. And it's all free and available anywhere, anytime.

In contrast to SVOD services, social is full of content that is bite sized, snackable, and highly personalized. People log onto these platforms regularly and they can be entertained for a minute or an hour. In the United States, some 80% of social media users say they use social media services at least daily and 59% use these services *several times a day*. Across the United States, the United Kingdom, Germany, Brazil, and Japan, Gen Z, Millennial,

FIGURE 5

Across the countries we surveyed, people engage with social media for many kinds of activities

Top three most frequent activities on social media platforms (percentage consumers)

	US	UK	Germany	Brazil	Japan
Read or watch news	27	26	41	44	52
Listen to music	28	28	26	41	29
Watch TV shows and movies	23	20	16	36	30
Shop	17	16	15	32	39
Play video games	22	19	16	25	15
Watch sports	13	12	8	15	11

Notes: Respondents were shown more response options that are not listed here.

N (All US consumers) = 2,000; (All UK consumers) = 1,002; (All Germany consumers) = 1,002; (All Brazil consumers) = 1,000; (All Japan consumers) = 1,000.

Source: Digital media trends, 16th edition (March 2022).

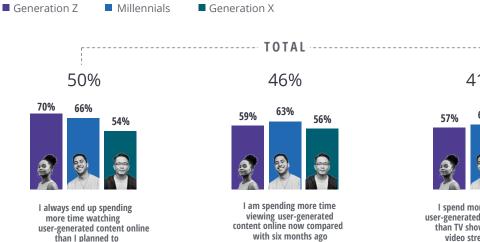
and Gen X consumers are consistently more likely to use these services.

Another differentiator from SVOD: Social is largely free. And the library of content is massive and seemingly never-ending. Users are listening to music, reading and watching news, watching TV shows and movies, and playing games, all in one place. Their newsfeeds are personalized by algorithms that serve up exactly what they want. No chasing content, and no subscription needed (figure 5).

User-generated content-which is usually shortform and easily consumable-has been bolstered by the rise and reach of video-centric, algorithmically fueled social media services.⁶ And it's often highly engaging. About half of US

FIGURE 6

In the US, younger generations spend more time than they intended engaging with user-generated content—even more so than with SVOD Percentage of US consumers who agree with the following statements



Note: N (All US consumers) = 2,000. Source: Digital media trends, 16th edition (March 2022).

respondents say they watch more user-generated content than they did six months ago, and half say they *always* end up spending *more* time watching user-generated content than they had planned (a number that jumps to 70% among Gen Zs) (figure 6).

> Rich troves of user data power algorithms that continuously refine themselves to get the most compelling and engaging content, ads, and recommended user accounts in front of the right audiences. In essence, the content discovers you. And it's competitive with the TV experience. Around four in 10 US respondents say they spend more time watching user-generated video content than they do TV shows and movies on video streaming services-a sentiment that increases to around 60% for Gen Zs and Millennials.

with six months ago

41%



I spend more time watching user-generated video content online than TV shows and movies on video streaming services

Much of this user-generated content is fueled by the creator economy and so-called influencersusers whose large followings enable them to monetize their content through brand partnerships on these platforms.7 Following influencers helps users connect with communities of like-minded people-an affordance not easily replicated on SVOD services. Seventy percent of US respondents say they follow an influencer, and one-third say these online personalities influence their buying decisions—a figure that increases to more than half for US Gen Zs and Millennials.

The appeal of influencers is a global trend: 88% of survey respondents from Brazil follow an influencer, as do 79% of respondents from Japan. People worldwide, especially younger ones, are drawn to influencers-from the content they post, to the lifestyles they promote, to the communities they create-and often relate to them on a personal level.

With such large global audiences, social media services are becoming shoppable retail destinations, enabling businesses big and small to

reach new audiences and potential customers.8 Leveraging the same data and algorithms, these services can deliver ads and product placements that are highly targeted and personalized. More than half of US respondents and around 40% or more in the United Kingdom, Germany, and Japan say they see ads on social media for products or services they have been looking for-a number that increases to 72% in Brazil. These sales are highly profitable for social media services: In addition to making money on the ads they sell, they can also take a percentage of the sale price when a product is purchased, expanding their revenues beyond advertising.

With hundreds of millions-even billions-of users, social media services and the brands they support can capitalize on fast-moving trends. Indeed, some reports show sudden spikes in demand for products that have gone viral on top social media services.⁹ So, while the audience for SVOD is larger than ever, experiences that are social, interactive, and shoppable are competing for more of our time, attention, and money.



Gaming draws younger generations more accustomed to connected life

UST AS SOCIAL media has enabled communities and women say they play, with half of smartphone to create and interact around content, and even owners saying they play on a smartphone daily. As reach the kind of stardom once reserved for we might expect, Gen Z and Millennial gamers play major celebrities, gaming has opened doors further, the most, logging an average of 11 and 13 hours per empowering people to step directly into once week, respectively. Gen X gamers follow closely impossible worlds. behind with around 10 hours of gameplay every week (figure 7).

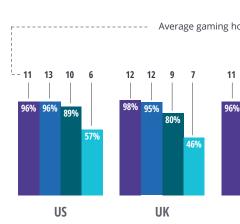
In the United States, a vast majority of respondents are playing video games. Thanks to a range of devices and content, more than 80% of both men

FIGURE 7

Generation Z

In the countries we surveyed, nearly all in the younger generations are gamers

Consumers who play video games (percentage consumers) Millennials



Notes: N (All US consumers) = 2,000; (All UK consumers) = 1,002; (All Germany consumers) = 1,002; (All Brazil consumers) = 1,000; (All Japan consumers) = 1,000. *Among only those who are occasional or frequent "gamers": those who play more than "never" across multiple devices. Source: Digital media trends, 16th edition (March 2022).

The popularity of gaming is another global trend: Most respondents in the United Kingdom (75%),

Generation X Boomers + Matures Average gaming hours per week among gamers* 12 11 8 10 10 12 10 Brazil Germany Japan

Germany (78%), Brazil (89%), and Japan (63%) play video games regularly. In all of these countries, younger generations are also more likely to be gamers, with Gen Z and Millennial gamers spending an average of 11 hours per week playing.

Whether they are simple, time-filling mobile games or rich, immersive, and social games drawing in tens of millions of players, gaming competes for screen time. Streaming video providers should note that about half of all US gamers say that playing video games has taken time away from other entertainment activities; unsurprisingly, these percentages increase for younger gamers. Other markets appear similar: Just over half of gamers in the United Kingdom, and just under half of gamers in both Brazil and Japan are also sacrificing other entertainment activities to play video games.

This stickiness may be due, in part, to the network effects enjoyed by social games. People play with friends, against strangers, and in front of audiences on social streaming services, reinforcing engagement while also satisfying more emotional needs. About half of US gamer respondents say that playing video games helps them stay connected to other people, and a similar share say making connections is important to them while gamingsentiments that emerge at a higher level for men. Overall, more than three-quarters of US gamers surveyed also say that gaming helps them relax, while nearly 60% report that gaming helped them through a difficult time. And these games are supporting identity: 61% of US gamers say that personalizing their game character or avatar helps them express themselves. Many of these sentiments, like the importance of making connections with

FIGURE 8

Gaming supports social and emotional needs and takes time away from other entertainment

Gamers who agree with the following statements (percentage gamers)

	US	UK	Germany	Brazil	Japan
Playing video games helps me relax	78	74	69	84	53
Personalizing my game character or avatar helps me express myself	61	54	43	69	39
Video games have helped me get through a difficult time	59	57	40	73	33
Playing video games help me stay connected to other people	53	52	38	69	35
l often discover new music while I'm playing video games	51	50	35	71	41
Making connections with others while playing video games is important to me	48	50	39	61	31
Video games have taken time away from my other entertainment activities	49	55	35	45	44

Notes: N (US gamers) = 1,624; (UK gamers) = 749; (Germany gamers) = 783; (Brazil gamers) = 884; (Japan gamers) = 627. Source: Digital media trends, 16th edition (March 2022).

other players, personalizing their game character or avatar, and finding relaxation through gaming, also emerge globally (figure 8).

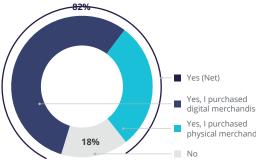
Video games offer people an outlet for selfexpression, immersion, connection, and relaxation, and game companies have monetized these qualities quite effectively. Amid lockdowns and social distancing requirements, the pandemic has only underscored the value of socialization in digital worlds. But virtual worlds can bring the downsides of physical life with them: Bullying and harassment have become a larger problem.¹⁰ These negative experiences can tarnish games, provoke regulators, and threaten revenues. Worse, social games can become toxic, with women and minorities often being targeted.11

With large, global audiences aggregated and engaged on top gaming platforms, advertisers are working to access and influence them. As game worlds become more dynamic and customizable, in-game advertising and branding opportunities get more creative. Top social games support greater personalization by offering digital clothing, skins, and gestures that increasingly include branded

FIGURE 9

Gamers engaged in live in-game events are spending money for merchandise

Percentage of US gamers making purchases in a live in-game event



Note: N (US gamers who attended a live event inside a video game) = 373. Source: Digital media trends, 16th edition (March 2022).

- virtual goods.12 Imagine sprucing up your avatar's appearance with a pair of your favorite brand of sneakers or buying a designer handbag you've always dreamed of.
- Gaming and music also appear closely linked: About half of US gamers in our survey say they often discover new music while playing video games. Some of the largest social games are featuring new releases from top artists, debuted on in-game radio stations and paired with branded virtual goods.¹³ And some games are offering major musicians their own storylines.¹⁴ Top musicians have delivered larger-than-life experiences in game worlds that let them perform for tens of millions globally.¹⁵ Live in-game events present a unique opportunity for brands, franchises, and performers. About a quarter of US gamers say they have attended an in-game event in the last year, with Millennials and men being the most likely attendees. Remarkably, 82% of those attending live in-game events also made a purchase because of the event: 65% purchased digital goods and 34% purchased physical merchandise, reinforcing the steady blurring between the real and virtual (figure 9).

		2		8
	TOTAL	Generation Z	Millennials	Generation X
	82	64	88	92
e	65	47	71	76
dise	34	27	39	35
	18	36	12	8

Gaming allows people to become part of the story, gives them autonomy and a chance to win, enables them to share rich experiences, and it can support their emotional needs. Games companies capitalized on this with freemium mobile games and gaming subscriptions, in-game purchases of new content, and an economy of virtual goods that has drawn in more brands and franchises. As

consolidation heats up in the games industry,¹⁶ streaming video providers may face even greater competition for younger audiences who have grown up with smartphones, social media, and video games. Will Millennial and Gen Z consumers and those that follow move away from entertainment that isn't social or interactive in some way?



Toward the metaverse

IVEN THE RAPID global adoption of social relationship away from businesses. What will this media and the steady drive toward more look like if we move further into virtual worlds complex and social gaming experiences, architected to engage, empower, and monetize? it's understandable that the metaverse has become such a big priority for leading A major shift is underway, one that could radically companies.¹⁷ Technology has advanced to enable recompose internets and economies. In the greater immersion and interaction across digital integrated marketplace of the future, streamers, systems. Many businesses and economies exist in social media, and gaming companies could see both real life and online. People have been their business models further disrupted-not just building their digital lives for a few decades now, by younger generations, but also by the emerging with social media and gaming expanding our infrastructure of Web 3.0. Activity is heating up, sense of self into digital representations. And with innumerable cryptocurrencies conferring now, two years into a pandemic that has urged us specialized rights to niche communities; NFTs to maintain physical distance, more aspects of giving weight and scarcity to digital goods; and our lives have become digitalized and virtualized. distributed ledgers such as blockchain working to decentralize assets and distribute trust. Social The web and all it may entail is no longer just a game worlds built on blockchains and NFTs are destination or a place we sometimes opt into. It's attracting users-and celebrities-and monetizing become a routine part of our lives—enough to feel the new digital scarcity.18 Edge computing and 5G just as real for many people. Our smartphones are delivering the next generation of computation have become more of an extension of ourselves and connectivity needed to unleash it all. Billions than an independent tool we use. The metaverse of dollars are already flowing in to support this may be riding a hype cycle because we already shift. And yet, these trends toward decentralization and user empowerment would seem to run counter spend much of our lives there. to the goals of some platform companies racing to own the first billion metaverse users.¹⁹ Here's just one example of an activity that could happen in a consumer metaverse: Shopping for virtual clothes to wear when we join our friends for For now, streaming video, social media, and a concert in the game world. But for that to happen, gaming are all very successful without full deeper questions about ownership, rights, immersion, tokenized economies, and universal

interoperability, monetization pathways, and interoperability. But the twin engines of capital partnerships would have to be answered. It's and human behavior may be moving irrevocably further complicated by the ongoing empowerment toward that kind of unlimited reality. Media and of users, influencers, and content creators who can entertainment companies may need to aggregate their own loval audiences, attract collaborate more to create a future where they advertisers, and wrestle more of the customer remain at the center.

Endnotes

- 1. Economist, "Disney, Netflix, Apple: Is anyone winning the streaming wars?," February 12, 2022.
- 2. Hannah Avery, "Fight to retain subscribers heats up as streaming growth stalls in the US," Kantar, November 3, 2021.
- 3. Tmera Hepburn, "The average U.S. household spends \$47/month on streaming service subscriptions," *Cord Cutters News*, February 1, 2021.
- 4. Our consumer churn rate is the percentage of people who have cancelled, or both added and cancelled, a paid SVOD service in the last six months. While churn numbers for individual SVOD services are much lower, the 37% figure represents an aggregate percentage of consumers who cancelled, or both added and cancelled, any one of those specific services.
- 5. Chris Arkenberg et al., *Digital media trends: How streaming video services can tackle subscriber churn*, Deloitte Insights, January 19, 2021.
- 6. Kevin Sebastian, "Short form is the new norm and here's why it's dominating the Digital Space," *PC Mag*, April 20, 2021.
- 7. Jade Scipioni, "Here's how many social media followers you need to make \$100,000," CNBC, April 30, 2021.
- 8. Pamela N. Danziger, "Social commerce is a \$1.2 trillion opportunity and the next global shopping revolution," *Forbes*, January 27, 2022.
- 9. Terry Nguyen, "How online shopping became unavoidable," *Vox*, March 24, 2021.
- Anti-Defamation League, "Free to play? Hate, harassment and positive social experience in online games 2020," November 2020.
- 11. Ian Sherr, "Gaming can be toxic toward women and minorities. Electronic Arts wants to help fix that," *CNET*, June 13, 2019.
- 12. Jennifer Barton, "Luxury fashion brands turn to gaming to attract new buyers," Wired, May 18, 2021.
- 13. Austen Goslin, "Bruno Mars and Anderson .Paak's music duo Silk Sonic coming to Fortnite," *Polygon*, February 3, 2022.
- 14. Christian Eede, "Dr. Dre releases six new tracks through Grand Theft Auto Online," DJ Mag, December 16, 2021.
- 15. Rob LeDonne, "'Limits are non-existent in the metaverse!' Video game concerts become big business," *Guardian*, August 7, 2021.
- 16. Tae Kim, "The great video game consolidation is just beginning," Washington Post, February 1, 2022.
- 17. Bloomberg, "Metaverse may be \$800 billon market, next tech platform," December 1, 2021.
- 18. Kate Irwin, "Someone paid \$450K to be Snoop Dogg's metaverse neighbor," Decrypt, December 4, 2021.
- 19. Owen Poindexter, "Epic CEO: Metaverse could be 'multi-trillion' industry," *Front Office Sports*, November 18, 2021.

Acknowledgments

The authors would like to thank **Akash Rawat**, **Shreyas Waikar**, and **Sayantani Mazumder** for their work in analyzing survey data and highlighting insights, as well as their contributions to shaping the direction of the overall global study. We would like to thank **Ankit Dhameja** for his support with insights development through industry research and **Gautham Dutt** for his design and visualization support. We would also like to thank **Susanne Hupfer** and the various subject matter experts in the United Kingdom, Germany, Japan, and Brazil for their assistance and guidance with the global study.

Artwork by Jaime Austin & Alexis Werbeck.

About the authors

Kevin Westcott | kewestcott@deloitte.com

Kevin Westcott is a principal and leads the US Telecom, Media & Entertainment practice as well as serves as the global Telecommunications, Media and Entertainment (TME) practice leader. He has more than 30 years of experience in strategic and operational planning, as well as implementing global business change and technology projects for major media organizations. His industry experience spans film, TV, home entertainment, broadcasting, publishing, licensing, and games. Westcott is an author of Deloitte's Digital Media Trends Survey and a coauthor of Deloitte's Digital Media Maturity Model.

Jana Arbanas | jarbanas@deloitte.com

Jana Arbanas is vice chair and Deloitte's US Telecom, Media & Entertainment (TM&E) sector leader. She is also a principal in Deloitte and Touche's Risk and Financial Advisory practice. Arbanas has more than 20 years of experience in serving large, multinational technology companies to help them address enterprise risk. She has leveraged her risk advisory capabilities to lead engagements for digital platform companies, helping them navigate evolving regulatory requirements and business transformation.

Jeff Loucks | jloucks@deloitte.com

Jeff Loucks is the executive director of Deloitte's Center for Technology, Media & Telecommunications, Deloitte Services LP. In his role, he conducts research and writes on topics that help companies capitalize on technological change. An award-winning thought leader in digital business model transformation, Loucks is especially interested in the strategies organizations use to adapt to accelerating change. His academic background complements his technology expertise. Loucks has a bachelor of arts in political science from the Ohio State University, and a master of arts and PhD in political science from the University of Toronto.

Kevin Downs | kdowns@deloitte.com

Kevin Downs is a senior manager in Deloitte Services LP and the sector specialist for the US Telecom, Media & Entertainment sector. He has more than 23 years of systems, operations, and management consulting experience implementing business-driven technology transformation and digital modernization programs for clients in TMT and the public sector.

Chris Arkenberg | carkenberg@deloitte.com

Chris Arkenberg is a research manager with Deloitte's Center for Technology, Media & Telecommunications. His focus is on how people and organizations interact with transformational technologies. Arkenberg is also an avid video game enthusiast, stomping the virtual grounds since the days of the 2600.

Brooke Auxier | bauxier@deloitte.com

Brooke Auxier is a research manager with Deloitte's Center for Technology, Media & Telecommunications. Her research focuses on media, entertainment, and consumer technology. She has a PhD in journalism from the University of Maryland.

Contact us

Our insights can help you take advantage of change. If you're looking for fresh ideas to address your challenges, we should talk.

Practice leadership

Kevin Westcott

Vice chair | US Technology, Media & Telecommunications leader | Deloitte LLP +1 213 553 1714 | kewestcott@deloitte.com

Kevin Westcott is a principal and leads the US Telecom, Media & Entertainment practice. He has more than 30 years of experience in strategic and operational planning, as well as implementing global business change and technology projects for major media organizations.

Jana Arbanas

US Telecommunications, Media & Entertainment sector leader | Deloitte & Touche LLP +1 415 987 0436 | jarbanas@deloitte.com

Jana Arbanas is vice chair and Deloitte's US Telecom, Media & Entertainment (TM&E) sector leader. She is also a principal in Deloitte and Touche's Risk and Financial Advisory practice.

Mic Locker

US Consulting leader, Telecommunications, Media & Entertainment | Deloitte Consulting LLP +1 203 423 4727 | miclocker@deloitte.com

Michal (Mic) is a principal in Deloitte Consulting LLP and the National Sector leader for the Telecommunications, Media & Entertainment practice for US Consulting.

Janet Moran

US Tax leader, Telecommunications, Media & Entertainment | Deloitte Tax LLP +1 212 436 7516 | jmoran@deloitte.com

Janet Moran is a principal for Deloitte Tax LLP and leads the US Media and Entertainment Tax practice.

Darren Wilson

US Tax leader, Telecommunications, Media & Entertainment | Deloitte Tax LLP +1 212 436 2739 | darwilson@deloitte.com

Darren Wilson is an Audit & Assurance partner at Deloitte & Touche LLP and leads the firm's Telecom, Media & Entertainment (TM&E) Audit & Assurance practice.

Deloitte Center for Technology, Media & Telecommunications

Jeff Loucks, PhD

Executive director | Deloitte Center for Technology, Media & Telecommunications | Deloitte Services LP +1 614 477 0407 | jloucks@deloitte.com



Sign up for Deloitte Insights updates at www.deloitte.com/insights.

Follow @DeloitteInsight

Deloitte Insights contributors

Editorial: Karen Edelman, Prodyut Ranjan Borah, and Dilip Poddar **Creative:** Jaime Austin, Sanaa Saifi, Alexis Werbeck, and Matthew Lennert **Audience development:** Hannah Rapp and Nikita Garia **Cover artwork:** Jaime Austin and Alexis Werbeck

About Deloitte Insights

Deloitte Insights publishes original articles, reports and periodicals that provide insights for businesses, the public sector and NGOs. Our goal is to draw upon research and experience from throughout our professional services organization, and that of coauthors in academia and business, to advance the conversation on a broad spectrum of topics of interest to executives and government leaders.

Deloitte Insights is an imprint of Deloitte Development LLC.

About this publication

This publication contains general information only, and none of Deloitte Touche Tohmatsu Limited, its member firms, or its and their affiliates are, by means of this publication, rendering accounting, business, financial, investment, legal, tax, or other professional advice or services. This publication is not a substitute for such professional advice or services, nor should it be used as a basis for any decision or action that may affect your finances or your business. Before making any decision or taking any action that may affect your finances, you should consult a qualified professional adviser.

None of Deloitte Touche Tohmatsu Limited, its member firms, or its and their respective affiliates shall be responsible for any loss whatsoever sustained by any person who relies on this publication.

About Deloitte

Deloitte refers to one or more of Deloitte Touche Tohmatsu Limited, a UK private company limited by guarantee ("DTTL"), its network of member firms, and their related entities. DTTL and each of its member firms are legally separate and independent entities. DTTL (also referred to as "Deloitte Global") does not provide services to clients. In the United States, Deloitte refers to one or more of the US member firms of DTTL, their related entities that operate using the "Deloitte" name in the United States and their respective affiliates. Certain services may not be available to attest clients under the rules and regulations of public accounting. Please see www.deloitte.com/about to learn more about our global network of member firms.

Copyright © 2022 Deloitte Development LLC. All rights reserved. Member of Deloitte Touche Tohmatsu Limited