

Now that we're a few years into the blossoming of cannabis as a viable product industry in North America, it's a good time to look under the leaf at how pricing in the market is working. Does it behave like a typical consumer packaged goods (CPG) market? Or are there other dynamics at play? And what actions can companies take to stay competitive?

To find out, cannabis market analytics firm BDSA, sales data analysis platform Hifyre, and Deloitte Canada worked to better understand pricing dynamics in the legal cannabis market in both Canada and the United States. We examined retail sales data from the first half of 2021 for insights and studied Deloitte's and BDSA's 2021 consumer insights surveys to inform our opinion. We discovered there are fundamental similarities between cannabis and CPG markets. For example, consumers are willing to pay a premium price for quality, and the laws of economics do apply to cannabis. But in other instances, price-related factors suggest there are several key differences. The price/quality relationship—in other words, the value—can be confusing. There is no national pricing. And branding does not (yet) play a big role.

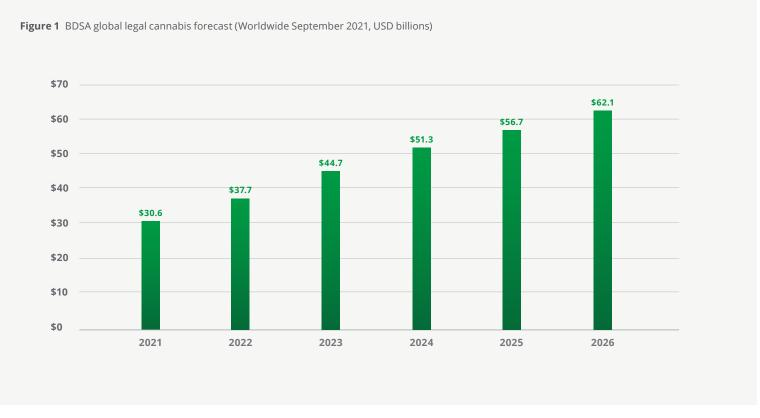
*Price. It's complicated.* dips into data findings and explores in more depth what's the same and what's different in relation to other consumer products markets. Perhaps most importantly, it also suggests what steps cannabis brands can take to maximize their business results in the challenging environment of this young industry.

# Cannabis markets keep growing up

Global legal cannabis sales reached nearly US\$21.6 billion in 2020, an increase of 50% over 2019 sales of US\$14.4 billion, due largely to legalization. BDSA forecasts global cannabis sales will continue to grow quickly, to US\$62.1 billion in 2026, more than double the 2021 estimated global sales of US\$30.6 billion with a compound annual growth rate (CAGR) of more than 15%.

Through dispensaries alone, cannabis sales in the United States reached US\$18.0 billion in 2020, and are forecast to top US\$24.9 billion in 2021. BDSA expects US sales to reach US\$47.6 billion in 2026, the result of a CAGR of 13.8%, with growth coming from both the opening of new markets and the expansion of existing ones.

Legal cannabis sales in Canada totalled an estimated US\$2.6 billion in 2020 and are forecast to grow to nearly US\$6.7 billion in 2026, a CAGR of 10.9%. Canada began legal adult-use sales in late 2018 and allowed dramatically expanded product offerings including vapes, edibles and topicals in both the medical and adult-use markets in late 2019. These new product categories, in combination with increased access to adult-use cannabis—the result of the opening of 828 new cannabis stores for a total of 1,868 retail locations in 2020—further accelerated growth.





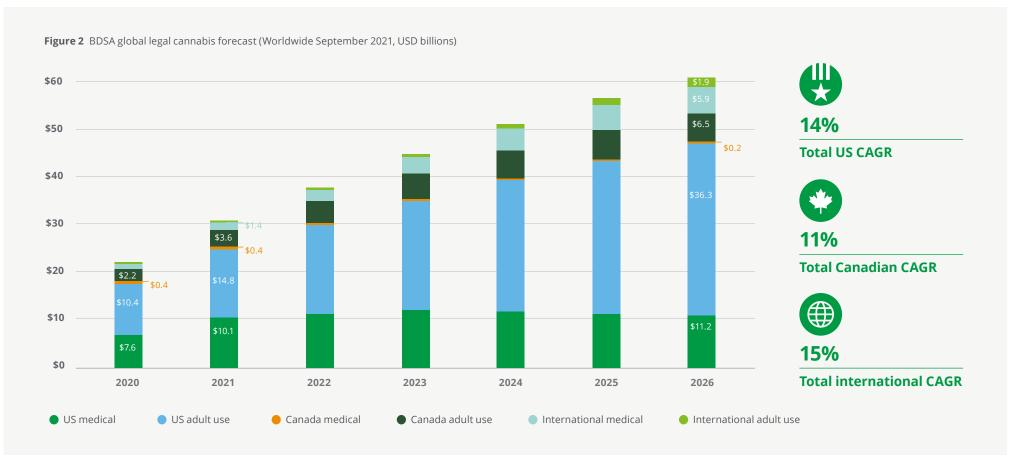


\$62.1 billion

**Global legal sales by 2026** 

+103% from 2021





The adult-use markets in both Canada and the United States represent the greatest opportunity for volume for North American cannabis companies as they are forecast to represent 76% of sales in the United States and 97% of sales in Canada by 2026.

### Price matters

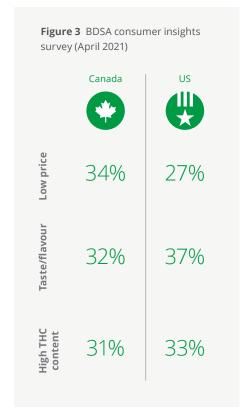
### What's the same as other CPG markets? Price is important.

In both the United States and Canada, consumers consistently indicate price is a key factor in decisions about what cannabis product to buy. The most recent BDSA Consumer Insights survey, which polls thousands of consumers every six months, found the following (see also figure 3):

- In states where cannabis is legal for adult and medical use, low price
  was consistently identified in the top three drivers of product choice.
  More than a quarter (27%) of respondents said price influences their
  purchase decision, just behind taste/flavour and high THC content.
- In Canada, low price was the leading influencer of product choice, with 34% of consumers stating it matters the most.

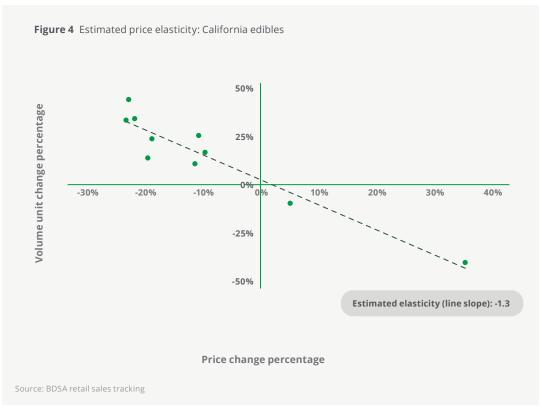
Furthermore, in Deloitte's study of Canadian cannabis consumers, 70% of respondents who shop the illicit market stated that better or lower pricing was a key reason they turned to that market.

Market data from California indicated a strong relationship between price and unit volume in the edibles category. BDSA analyzed 10 price changes and consistently found that unit volume increased as price decreased (see figure 4).











In an analysis of 10 price changes, it was consistently found that unit volume increased as price decreased

# What's different from other CPGs? Determining fair value is more confusing for consumers, since the typical relationships between price and quality are not consistent.

It's challenging for consumers to assess value because product quality itself is difficult to evaluate. In Deloitte's 2021 cannabis consumer study, we found that respondents consider many factors in evaluating quality of flower, although THC or CBD content was clearly the most important (see figure 5).



Figure 5 Deloitte 2021 cannabis consumer study: Quality considerations **57%** THC or CBD content Flavour Smell 25% 48% 34% Quality of high Duration of high How well it smokes/vapes 36% 32% 20% Lack of negative effects **Bud density** Taste

To add to the complexity of evaluating multiple quality factors, consumers are faced with huge ranges in prices within their chosen format, with top-priced products sometimes many times more expensive than the lower-priced products in the same category (see figure 6).

Even the price per milligram of THC can vary wildly, as the chart of retail prices per mg THC for cannabis-infused beverages illustrates in figure 7.



- Continuously monitor pricing in legal and illicit markets
- Drive the cost out of operations to enable pricing flexibility while maintaining profitability
- Use data in operations and cultivation to benchmark key performance indicators, measure quality, and standardize growth curves to increase efficiency, consistency, and reduce cost
- Communicate product qualities to validate its price tag

igure 6	Retail price ranges by market and segi	ment		
			Retail price	
		Average	Minimum	Maximum
5/8	Vape cartridges (1000 mg)			
	California   USD	\$43.68	\$13.47	\$124.56
	Canada   CAD	\$54.58	\$39.01	\$66.02
	Beverages			
	California   USD	\$15.34	\$2.25	\$53.11
	Canada   CAD	\$6.23	\$3.41	\$8.88
4	Edibles			
	California (100 mg THC)   USD	\$16.40	\$3.33	\$50.33
	Canada (10 mg THC)   CAD	\$6.89	\$4.11	\$16.49
igure 7	Beverages \$/mg THC			4
			Minimum	Maximum
A	California   USD		\$0.03	\$7.64
<b>a</b>	Canada   CAD		\$0.65	\$6.28



		William	Maximum
	California   USD Canada   CAD	\$0.03	\$7.64
	Canada   CAD	\$0.65	\$6.28

Source: BDSA and Hifyre retail sales tracking, January-June 2021



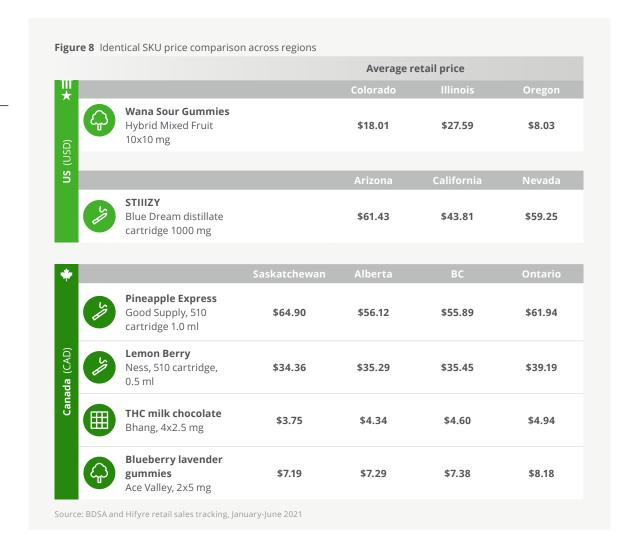
## National pricing does *not* exist

### What's the same? Very little.

While many brands and stock-keeping units (SKUs) are distributed in numerous regions, brands do not have national pricing.

### What's different? Everything.

There are numerous pricing differences among regions within the same country, including different competitors, retailers, regulations, growing conditions, and costs and tax structures. These differences lead to wildly varying pricing across regions for identical SKUs (e.g., same product, same size, same THC content, same strain/flavour), as figure 8 illustrates.





### How to stay competitive

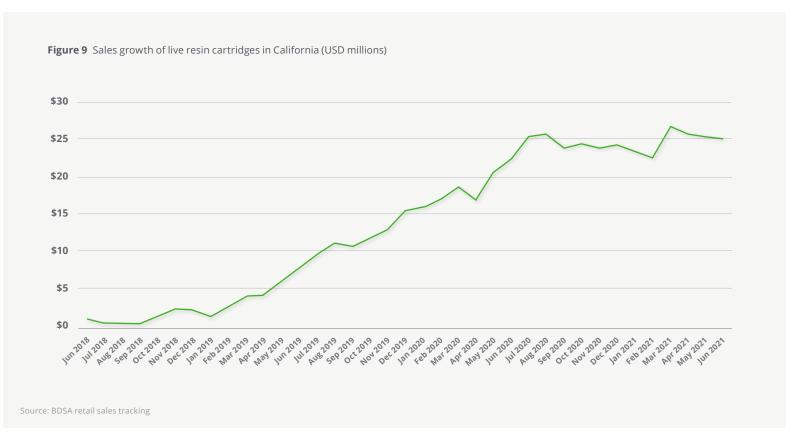
- Understand the impact of regulations, taxation, and retailer margins by region and incorporate it into financial plans
- Analyze competitive pricing by market to set pricing by region

# Consumers will pay more for worthy products

### What's the same? Discerning consumers will pay a premium for superior products and/or benefits.

In Deloitte's 2021 cannabis consumer study, we cited a survey conducted by Drop Technologies Inc. among millennial and Generation Z consumers in which 86% of respondents indicated they are likely or very likely to buy premium cannabis offerings if they see sufficient value.

Live resin sales in the 1,000-mg vape category in California demonstrate that consumers will pay for premium products. Live resin is generally perceived as having a higher quality than other vape cartridge-extraction methods, and now represents 33% of total vape sales in the state, up from 8% in 2019 (see figure 9). In the top quintile of price tiers, 75% of the items are live resin cartridges, though they comprise less than 50% of total SKUs. Meanwhile, the top quintile price tier contains only 15% of distillate cartridges (with perceived lower quality), while these make up nearly 40% of the total items in market.





Millennials and Gen Z are willing to buy premium cannabis

Deloitte 2021 cannabis consumer study



Live resin reigns supreme in premium price tiers

75% of items are live resin cartridges

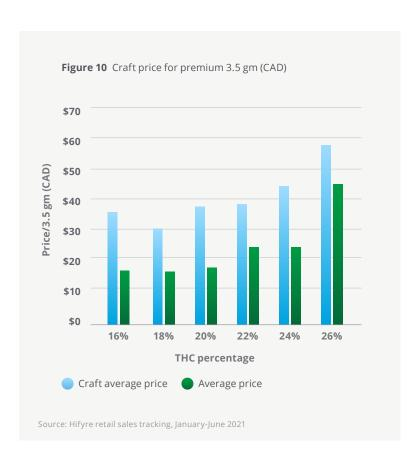
It appears the discerning consumer has learned over time the benefit and the advantage of a live resin product over distillate. Brands, however, will likely need to educate their consumers to appreciate why the higher price might be worth it. This example is similar to the journey of a consumer in the alcohol market who begins with entry-level blended whiskies and evolves to premium single-malt whiskies.

There's similar evidence that consumers of edibles are willing to pay a premium for unique additional ingredients in gummies. In the California market, for example, gummies that also contain CBD are, on average, priced 18% higher—and their sales have increased by 41% between the second quarters of 2020 and 2021.

In Canada, meanwhile, craft dried flower commands a price premium ranging from 16% to 41%, depending on its THC level (see figure 10).

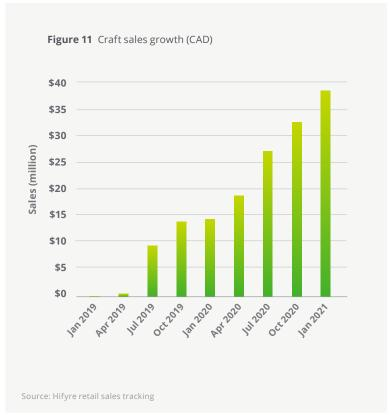
This premium has not deterred connoisseurs in the least: craft flower has enjoyed significant growth in the past two years, jumping 158% in the past year (see figure 11).







Craft dried flower commands a 16 to 41% price premium, depending on the THC level





Despite a price premium, craft flower has seen a 158% jump in sales this past year

### What's different? It can be more difficult to maintain quality standards across geographic boundaries.

In the United States, regulations require cannabis to be grown and processed in the state in which it is sold. Dried-flower quality can and does vary under differing growing conditions, meaning a brand's Bubba Kush grown in California may be very different from its Bubba Kush grown in Oregon. Regulatory requirements also vary, which can lead to product or ingredient differences.



Differing growing conditions can affect dried flower quality



Varying regulatory requirements can lead to product differences





### How to stay competitive

- Identify specifically what consumers will be willing to spend more for through market analytics, deep consumer understanding, and market scans (legal, illicit, other markets)
- Foster research and development teams to develop exceptional and/or unique products
- Ensure robust quality-assurance processes to maintain and assure quality
- Set and maintain high-quality standards across all facilities and geographic boundaries
- Understand the regulatory variations and identify ways to drive consistency
- Educate consumers about the benefits of premium products

### Brands don't yet command premium pricing

### What's the same? Consumers in the United States and Canada seek a good product, driven by flavour and how a product makes them feel.

They are more likely to choose a product that is either a brand they have used before (25%) or one that has been recommended by a friend or family member (20%) or a "budtender" (21%). Not surprisingly for a young industry, consumers are like explorers, trying new brands and new items. We see the premium craft segment exploding in Canada, as noted earlier—will the product experience combined with the brand justify the superior price? Our expectation is that, over time, strong branding will create the differentiator that should command a premium price, as we see in other consumer goods categories.

### What's different? Cannabis branding is relatively weak at present and, therefore, less of a differentiator.

In the US market, consumers do not name "reputation of a brand" as a top-10 influencer of their purchasing decision. Only 18% of those surveyed say brand reputation influences their product choice. The upside of weak branding across the cannabis market is that it presents an opportunity to steal top spots in market share. This opportunity is demonstrated by the fact that, in the California edibles market and the Canadian vapes market, there's been a significant shift in market leaders over the past three years. In Canada, the top five vape brands in 2021 were not in the top five two years ago. In California, edible brand leaders have shifted position over time (see figures 12 and 13).



### How to stay competitive

- Create unique, relevant, memorable brands
- Understand regulations and opportunities to enhance brands within the regulations
- Use innovation to create distinct, enjoyable product experiences that are associated with the brands



### The laws of economics are still the laws of economics

### What's the same? Supply and demand and cost of goods play a role in pricing.

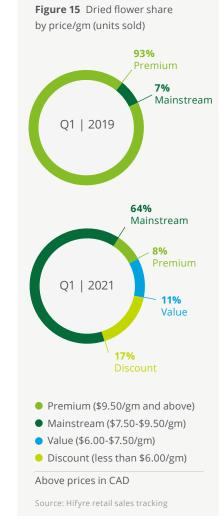
The cost of goods is a key driver of wholesale pricing and differs significantly by market. For example, in August 2021, the average price per pound of flower in Oregon was \$1,600/lb but only \$900/lb in Colorado. A range of factors influence the cost of goods, including the grow environment, cultivars, yield, facility scale, grow medium, and trim method.

Supply and demand, as ever, are also fundamentals. In Arizona, where sales for adult-use cannabis began in January 2021 shortly after it was legalized, prices in the long-legal medical cannabis channel increased in response to the increased overall demand (see figure 14).1

### What's different? Pricing volatility related to supply and demand is significant.

Product supply was low when adult-use cannabis was legally made available in Canada, which resulted in relatively high pricing at the start. As supply increased, the price decreased, with the average price per gram of dried flower falling from \$11.78/gm in the first half of 2019 (shortly after legal sales began) to \$7.50/gm in the same period in 2021. Figure 15 illustrates the dramatic shift from premium-priced flower to the creation of a value, or discount, segment as supply increased. Similarly, the average price per gram equivalent for vape cartridges decreased a whopping 41%—from \$32.02/gm at legalization to \$19.00/gm—just one year later.







### How to stay competitive

- Assess and continuously monitor operations against KPIs to minimize cost of goods by increasing efficiencies
- Monitor and assess supply and demand in order to react to fluctuations in a timely manner

<sup>·</sup> Valeriya Safronova, <u>"How Arizona Won the Weed Legalization Race,"</u> The New York Times, March 29, 2021

### In closing

Pricing in cannabis markets is highly dynamic, sometimes behaving the way we expect in other industries—and sometimes not. Business and brand leaders must analyze data closely to inform their decisions and to avoid making assumptions based on other consumer industries. And, given the volatility of pricing, containing costs will be essential for responding appropriately to market and competitive activity while still achieving profit targets.

Strong business practices will set cannabis companies up for success. The formula is as clear as 1-2-3:

#### Know the business

- · Constantly monitor and analyze the markets
- Understand competitive pricing (legal and illicit markets, in each region)
- Understand the brand's product performance compared to that of the competition
- Understand the business impact of regulations, taxation, and retailer margins by region

### Optimize the company's operational efficiencies

- Set and maintain quality standards that are consistent with the brand promise
- Maximize efficiencies to minimize the cost of goods and enable flexible pricing
- Leverage data in operations and cultivation to benchmark KPIs, measure quality and standardize growth curves to increase efficiency

#### Know the consumer

- Know the brand's target consumers and uncover insights about them to use to create a competitive advantage in product offerings and communications
- Seek innovations that command a price premium
- Communicate the brand's benefits to help consumers assess value

There is no room for complacency in cannabis. Pricing, similar to other business levers in cannabis, will continue to change rapidly. The most successful companies will need to be agile, using data and best practices to meet the challenges of a complex retail pricing environment.

### Contact

#### Sid Hathiramani

Partner, Risk Advisory Deloitte

shathiramani@deloitte.ca

#### **Chris Bolivar**

Vice President, Strategic Growth Hifyre

<u>sales@hifyre.con</u>

#### Jessica Lukas

Senior Vice President of Commercial Development BDSA

jessica@bdsa.con

### Contributors

#### Rishi Malkani

Partner, M&A Advisory, Cannabis Leader Deloitte

#### **Mary Beth Williamson**

Practice Lead, Risk Advisory Deloitte

#### **Matt Sinclair**

Director of Analytics & Data Science Hifyre

#### **Kelly Nielsen**

Vice President, Insights & Analytics BDSA

This publication contains general information only and Deloitte is not, by means of this publication, rendering accounting, business, financial, investment, legal, tax, or other professional advice or services. This publication is not a substitute for such professional advice or services, nor should it be used as a basis for any decision or action that may affect your business. Before making any decision or taking any action that may affect your business, you should consult a qualified professional advisor. Deloitte shall not be responsible for any loss sustained by any person who relies on this publication.

### Deloitte.

#### **About Deloitte**

Deloitte provides audit and assurance, consulting, financial advisory, risk advisory, tax, and related services to public and private clients spanning multiple industries. Deloitte serves four out of five Fortune Global 500° companies through a globally connected network of member firms in more than 150 countries and territories bringing world-class capabilities, insights, and service to address clients' most complex business challenges. Deloitte LLP, an Ontario limited liability partnership, is the Canadian member firm of Deloitte Touche Tohmatsu Limited. Deloitte refers to one or more of Deloitte Touche Tohmatsu Limited, a UK private company limited by guarantee, and its network of member firms, each of which is a legally separate and independent entity. Please see <a href="https://www.deloitte.com/about">www.deloitte.com/about</a> for a detailed description of the legal structure of Deloitte Touche Tohmatsu Limited and its member firms.

Our global Purpose is making an impact that matters. At Deloitte Canada, that translates into building a better future by accelerating and expanding access to knowledge. We believe we can achieve this Purpose by living our shared values to lead the way, serve with integrity, take care of each other, foster inclusion, and collaborate for measurable impact.

To learn more about Deloitte's approximately 330,000 professionals, over 11,000 of whom are part of the Canadian firm, please connect with us on Linkedin, Twitter, Instagram, or Facebook.

© Deloitte LLP and affiliated entities.

Designed and produced by the Agency | Deloitte Canada. 21-3576511



#### About Hifyre IQ™

Hifyre IQ™ is the industry's leading real-time sale data analysis platform. Live sales data, customer demographics, purchasing insights and market trend analysis will help your team identify strategic growth opportunities. We help you understand the product performance, industry and consumer trends and provide an advanced prediction engine to estimate major market moves. hifyreretail.com



#### About BDSA

Headquartered in Boulder, Colorado, BDSA is the premier global cannabis market research firm helping businesses improve revenues, reduce innovation risk, and prioritize market expansion. The company provides a holistic understanding of the cannabis market through data, analytics, and insights from retail sales data, consumer research, and market forecasts. To learn more please visit bdsa.com