Deloitte.



Deloitte State of the Consumer Tracker

Middle East Highlights December 2022



Study Overview

Survey Fielding

Waves 1-22 : April 2020 - Sept 2021 New metrics added Wave 23 : September 23-29 : October 21-27 Wave 24 Wave 25 : November 25 – December 01 Wave 26 : December 23 – December 29 : January 27 – February 02 Wave 27 : February 24 – March 02 Wave 28 Wave 29 : March 24 - March 30 : April 21 - April 27 Wave 30 Wave 31 : May 26 – June 01 : June 23 – June 29 Wave 32 Wave 33 : July 21 – July 27 : August 25 – August 31 Wave 34

New metrics added

: September 22 – September 28 Wave 35 : October 27 – November 02 Wave 36 : November 24 – November 30 Wave 37

Methodology:

- Online panel, Minimum N=1,000 consumers per country, age 18+
- Fielded in 24 countries (US Bi-weekly)
- Margin of error ±3%
- Responses are weighted at the country level according to publicly available age and income profiles



Countries in focus


- Australia (AU)
- Belgium (BE)
- Brazil (BR)
- Canada (CA)
- China (CN)
- Denmark (DK)
- France (FR)
- Germany (DE)
- India (IN)
- Ireland (IE)
- Italy (IT)
- Japan (JP)
- Mexico (MX)
- Netherlands (NL)
- Norway (NO)
- Poland (PL)
- Saudi Arabia (SA)
- South Africa (ZA)
- South Korea (KR)
- Spain (ES)
- Sweden (ES)
- UAE (AE)
- United Kingdom (UK)
- United States (US)

The evolving state of the consumer

Top Takeaways

Wave 37: November 24 – November 30, 2022

<u>Visit the interactive dashboard</u> for more insights



Financial wellbeing sentiment withstands persisting inflation pressure, middle east is ahead of the curve

Financial wellbeing sentiment has remained highly consistent over the past three months. Globally, 8 in 10 remained concerned about rising prices; in the middle-east this proportion is down to 5 in 10.

The percentage of respondents voicing concerns about making upcoming payments, level of savings, and other aspects of day-to-day finances have remained identical to September as a global average; while in the middle-east the situation is on an improving trends.

This sentiment could be interpreted as resilience and growth despite headwinds.

Vehicle purchase intentions rebound

Global Vehicle Purchase Index (VPI) grew this month compared to the last. Two of the middle-eastern countries under study i.e. KSA and UAE are the growth engines as they are ranked 2^{nd} and 3^{rd} respectively across 24 countries.

Leisure travel intentions level off

Leisure travel intentions finally leveled off in November following drops in recent months. In the middle-east, the intention is still lower than what it was 6 months ago. However, improvement over the last month would definitely give confidence to transportation and hospitality sector as they look forward to busy festive season.

Shoppers continued to engage in cost-saving behaviors, middle easterners are not willing to make fundamental tradeoffs

Most of the global consumers are engaging in cost-saving behaviors to mitigate the pressure from rising prices. The trend is somewhat opposite in the middle-east as the inflationary pressure is relatively less in the region.

As a result, we see higher number of consumers shopping with confidence and not opting for trade-offs and saving costs. However, compared to September, a greater number of middle-eastern consumers are putting time & effort to plan their purchases.

Spending intentions see improvement

Alongside some improved economic optimism, spending intentions increased in November.

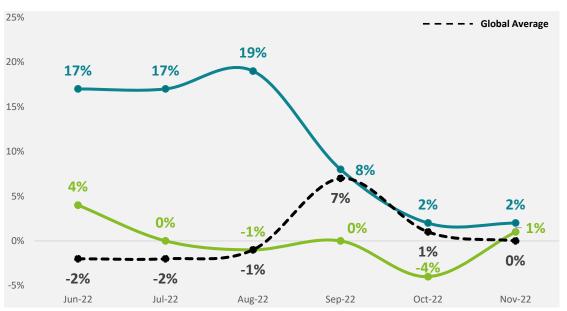
Spending intentions improved across discretionary and non-discretionary spending. Still, they were most robust on the more discretionary side, with recreation & entertainment, leisure travel, restaurants, and other categories all seeing similar gains.

Level of Anxiety

Net anxiety and anxiety drivers

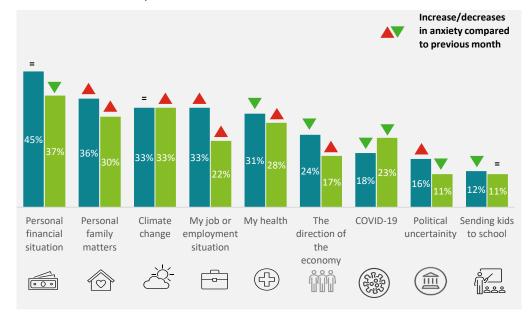


Net Anxiety "I'm more anxious than I was last week" (Net anxiety = % Agree minus % Disagree)



Anxiety Drivers

"Over the past week, have you felt anxious or worried about any of the below mentioned factors?"



- Saudi Arabian consumers felt more anxious than what they did in the previous month, led by the increase in anxiety about personal family matters and the climate change.

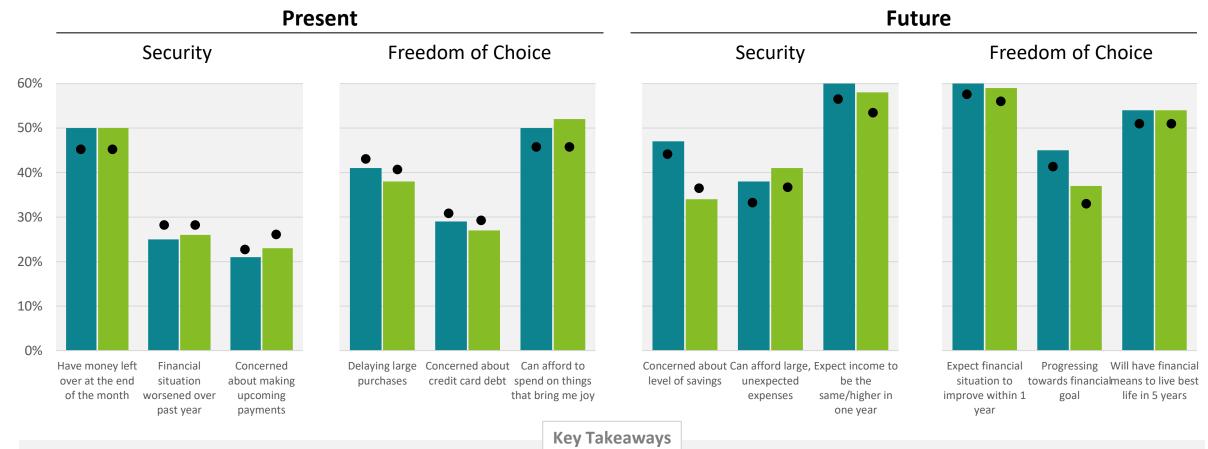
 Emirati consumer's net anxiety remained at the same level as that of previous month and slightly above the global average.
- A third of the consumers in both the middle eastern countries under study i.e. Saudi Arabia ad UAE felt anxious because of the climate change and its impact on them.

Financial Wellbeing

% of respondents







- **Present Security:** Most of the consumers seemed to be comfortable with their current financial situation, better than where they were couple of months back.
- **Present Freedom of Choice:** More than half feel that they can afford to spend on things that brings them joy, relative improvement compared to September 2022 data.
- **Future Security:** Nearly 4 in 10 feel they are well prepared to absorb future financial shock.
- **Future Freedom of Choice:** Middle eastern consumer's optimism about future financial situation is continuously improving.

Inflation Concerns and Price Perceptions

% concerned about rising prices for everyday purchases AND % that expect higher prices next month





- Concern for inflation in the middle eastern countries is on a continuous declining trend, substantially lower than the global average.
- In both UAE and KSA, expectations that the prices for everyday goods will increase has either remained same or declined for most of the categories. Fuel prices is the only exception as consumers in both the countries expect the prices of gasoline/fuel to go up in the next month.

Share of Wallet

Spending intentions, next 4 weeks

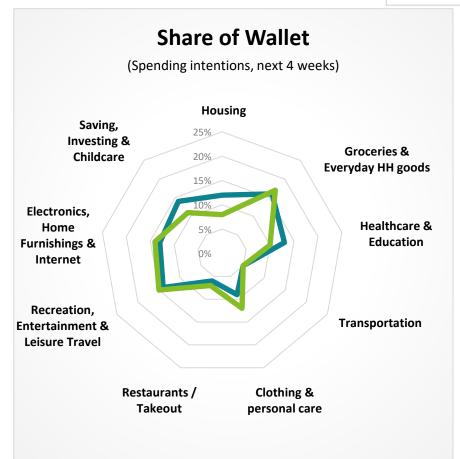


Less Discretionary

	UAE		k	KSA
	Vs Prior Wave	Vs June 2022	Vs Prior Wave	
Housing	-1	-1	=	-1
Groceries	=	+1	-1	=
Transportation	=	=	=	=
Health care	=	=	=	=
Clothing & personal care	-1	=	+1	+2
HH goods	=	=	=	=
Childcare	+1	+1	=	=
Education	=	=	=	=
Internet & data	=	=	=	=

More Discretionary

	UAE		KSA	
	Vs Prior Wave	Vs June 2022	Vs Prior Wave	Vs June 2022
Rec / Entertainment & Leisure travel	+1	+1	+1	=
Restaurants	=	=	-1	=
Electronics & home furnishing	+1	=	-1	=

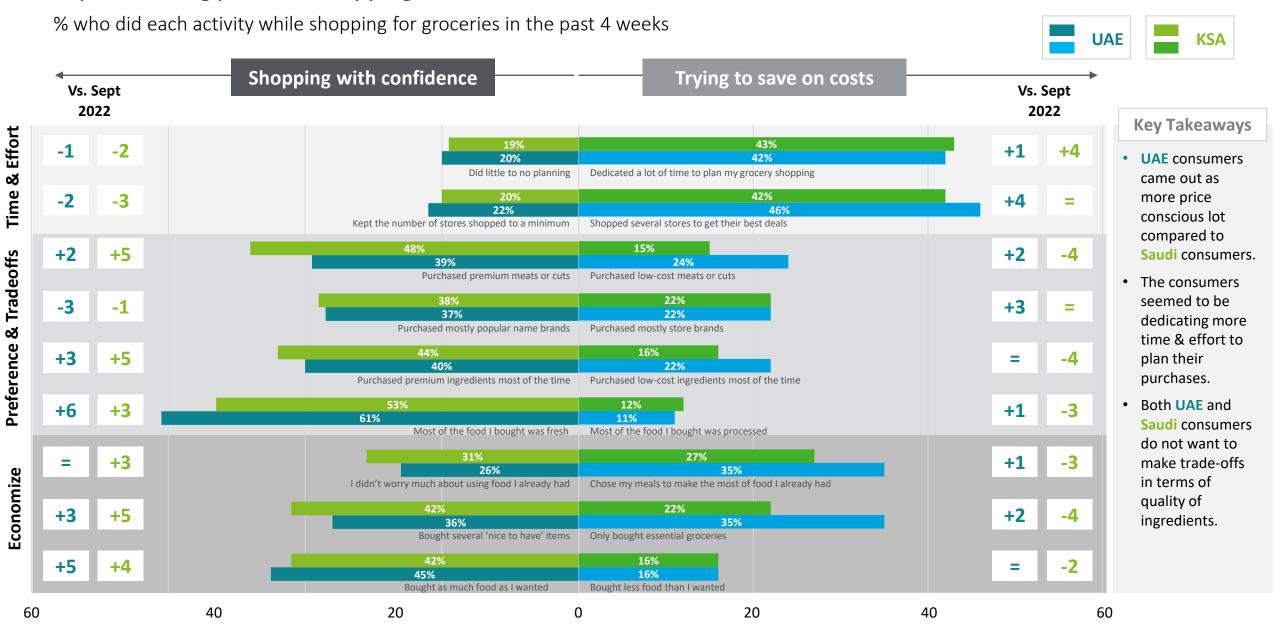


Key Takeaways

- Intention to spend on housing (rent, etc.) items is generally more amongst **Emirati** consumers and is expected to marginally decline. Among the 2 countries, **Saudi** consumers seem to spend more on more discretionary items.
- Saudi Arabian consumers have shown greater intent to spend on clothing and personal care items this month compared to the last, possibly due to upcoming holiday season.

Source: Deloitte Global State of the Consumer Tracker

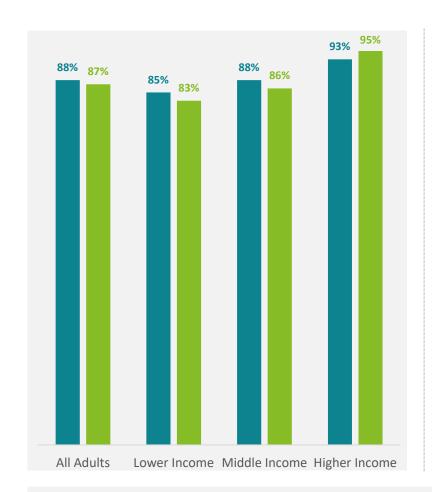
Impact of rising prices on shopping behavior

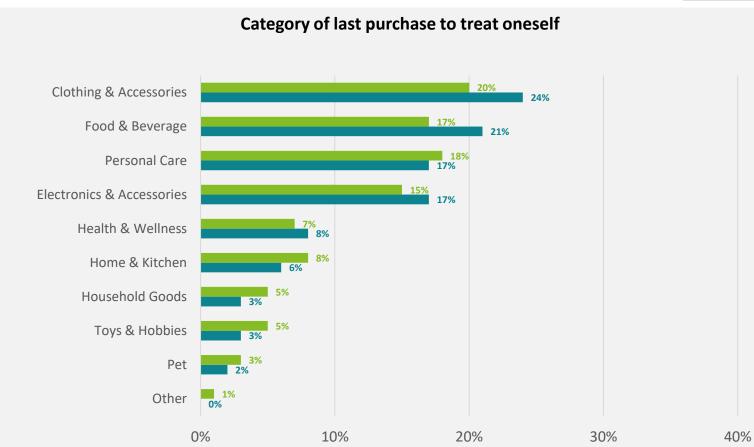


Spending on joy

% who purchased at least one product to treat themselves in the past month







Despite signs of financial stress, most are finding ways to treat themselves to a little joy. Nearly 9 in 10 made at least one 'joy-related' purchase in the past month, more or less consistent across all the income levels.

Key Takeaways

Clothing & Accessories was the most favourite category for consumers in both UAE and KSA when it comes to their joy-related purchases.

Leisure travel intentions

% that plan to book within the next 3 months

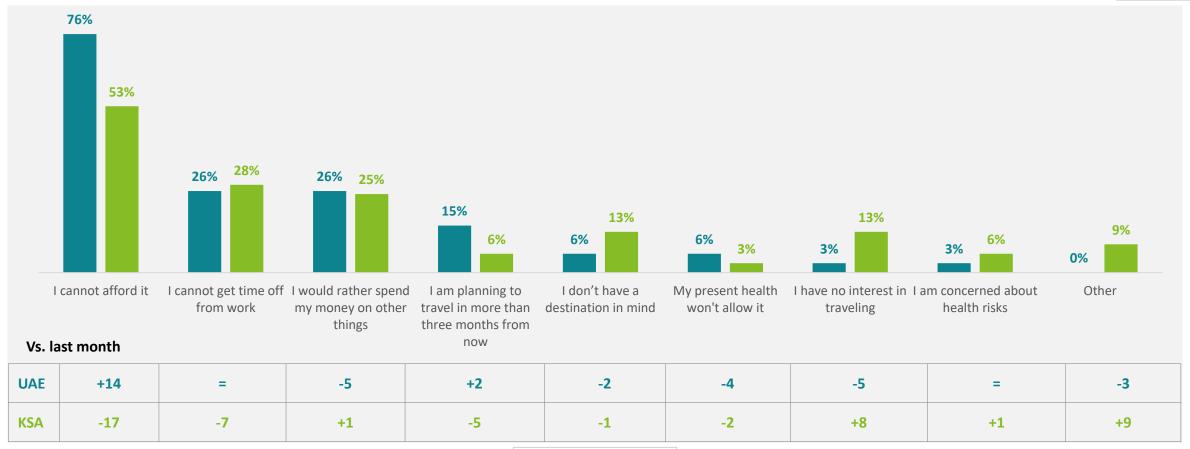


- With the onset of winter holiday season, the leisure travel booking intentions are on the rise across most of the categories.
- Hotel booking intentions are have risen rapidly amongst Saudi consumers compared to last month and is higher than the UAE consumers. International flight booking intentions have also seen unprecedented rise this month compared to the last among Saudi consumers.

Reasons for not travelling

Among adults not planning to travel for leisure within the next 3 months





- In UAE and KSA, affordability comes out as the biggest hinderance to consumer's ability to travel and it has significantly increases this month compared to the last among UAE consumers
- Unable to get time off from work and unwillingness to spend on travel are other two major concerns for Emirati and Saudi consumers.

Travel Planning (Net intent)

Which statements best describe how you're thinking about your next leisure trip?





Key Takeaways

- Most of the consumers want their travel destination further from home and they are opting for most convenient flight itinerary.
- Consumers from UAE are looking to save costs on lodging and choosing cheapest seats;
 Saudi consumers are not looking to indulge in a lot of cost saving behaviors and want to enjoy their leisure trip to the fullest.

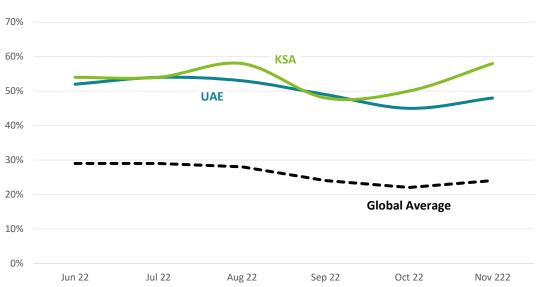
Source: Deloitte Global State of the Consumer Tracker 12 | Copyright @ 2022 Deloitte & Touche (M.E.)

Vehicle Purchasing Intent

Planning to buy vehicle in next 6 months, reasons for purchasing new vehicle

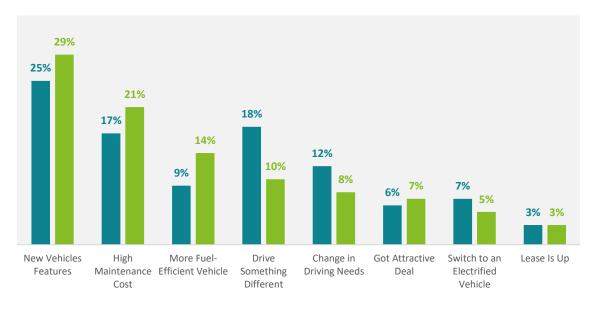


Vehicle Purchasing Intent "Planning to buy vehicle in next 6 months"



Reasons for purchasing new vehicle

"What is the main reason you will be acquiring a vehicle?" (Among the 58% Saudi and 48% Emirati consumers planning to purchase new vehicle)



- Vehicle purchasing intent (VPI) increased over last month in most of the geographies under study. Nearly 6 in 10 Saudi consumers are planning to buy a vehicle in next 6 months, making the kingdom as the 2nd highest region in our VPI rankings across 24 study countries, only behind India.
- UAE consumers are not too far behind and with 48% of consumers looking to purchase a vehicle in next 6 months, ranks the region as the 3rd highest in our rankings. This together represents a promising market for automotive across two of the middle eastern countries i.e. UAE and Saudi Arabia.
- Features/specs continues to be the most enticing factor for consumers to buy new vehicle. The consumers willing to switch to an electric vehicle is also gaining rapid momentum in the region.

Deloitte.

This presentation has been written in general terms and therefore cannot be relied on to cover specific situations; application of the principles set out will depend upon the particular circumstances involved. Deloitte & Touche (M.E.) LLP (DME) or its affiliated entities would be pleased to advise readers on how to apply the principles set out in this presentation to their specific circumstances. DME accepts no duty of care or liability for any loss occasioned to any person acting or refraining from action as a result of any material in this presentation.

DME is the affiliate for the territories of the Middle East and Cyprus of Deloitte NSE LLP ("NSE"), a UK limited liability partnership and member firm of Deloitte Touche Tohmatsu Limited, a UK private company limited by guarantee ("DTTL").

Deloitte refers to one or more of DTTL, its global network of member firms, and their related entities. DTTL (also referred to as "Deloitte Global") and each of its member firms are legally separate and independent entities. DTTL, NSE and DME do not provide services to clients. Please see www.deloitte.com/about to learn more.

Deloitte is a leading global provider of audit and assurance, consulting, financial advisory, risk advisory, tax and related services. Our network of member firms in more than 150 countries and territories, serves four out of five Fortune Global 500® companies. Learn how Deloitte's approximately 300,000 people make an impact that matters at www.deloitte.com.

DME is a leading professional services firm established in the Middle East region with uninterrupted presence since 1926. DME's presence in the Middle East region is established through its affiliated independent legal entities, which are licensed to operate and to provide services under the applicable laws and regulations of the relevant country. DME's affiliates and related entities cannot oblige each other and/or DME, and when providing services, each affiliate and related entity engages directly and independently with its own clients and shall only be liable for its own acts or omissions and not those of any other affiliate.

DME provides audit and assurance, consulting, financial advisory, risk advisory and tax services through 27 offices in 15 countries with more than 5,000 partners, directors and staff.

© 2022 Deloitte & Touche (M.E.). All rights reserved. All rights reserved.