Deloitte.



Deloitte State of the Consumer Tracker

Middle East Highlights October 2022



The evolving state of the consumer

Top Takeaways

Wave 35: September 26, 2022

<u>Visit the interactive dashboard</u> <u>for more insights</u>



Global anxiety spikes, middle eastern anxiety dips

Net anxiety turned positive for the first time in 2022—meaning the percentage of consumers feeling more anxious is outnumbering those feeling less anxious.

In the middle east, anxiety level of Emirati consumers has declined significantly; however, it is still marginally higher than the global average. In Saudi Arabia, the number of consumers feeling more anxious is exactly same as those feeling less anxious.

Personal financial situation, personal family matters and climate change are three main reasons due to which middle eastern consumers are feeling anxious.

Financial wellbeing, prolonged stress is taking its toll

Middle eastern consumers are better off than their global counterparts in terms of surfing through current as well as future financial difficulties.

Most middle eastern consumers are still not confident that their current financial condition will allow them to spend on joyful or more discretionary purchases.

Optimism is slightly on the higher side for middle eastern consumers as 6 in 10 believe that their financial situation will improve within next 1 year. Also, nearly 5 in 10 believe that they will have financial means to live best life in 5 years.

Middle easterners want to go on leisure travels, unlike global counterparts

Globally, one in four are not planning to travel for leisure within the next three months. While in the middle east, this proportion drops down to as low as one in fifteen.

The trends among those planning to travel are mostly similar among middle eastern and global consumers. These trends are saving on trip costs by flying with low-cost airlines, opting for cheaper seats and budget lodging, and visiting destinations during less popular times.

Shoppers engaging in cost-saving behaviors

Most are engaging in cost-saving behaviors to mitigate the pressure from rising prices.

Grocery shoppers were most likely to dedicate more time to planning their shopping and chose meals based on food at home.

But many are also making fundamental tradeoffs.

Roughly one-third are switching to cheaper proteins and buying store brands. Significantly fewer, however, are willing to give up eating fresh versus processed foods.

Study Overview

Survey Fielding

Waves 1–22 : April 2020 – Sept 2021

New metrics added

Wave 23 : September 23-29 Wave 24 : October 21-27

Wave 25 : November 25 – December 01 Wave 26 : December 23 – December 29

Wave 27 : January 27 – February 02

Wave 28 : February 24 – March 02

Wave 29 : March 24 – March 30

Wave 30 : April 21 – April 27

Wave 31 : May 26 – June 01

Wave 32 : June 23 – June 29

Wave 33 : July 21 – July 27

Wave 34 : August 25 – August 31

Wave 35 : September 22 – September 28

Methodology:

- Online panel, Minimum N=1,000 consumers per country, age 18+
- Fielded in 24 countries (US Bi-weekly)
- Margin of error ±3%
- Responses are weighted at the country level according to publicly available age and income profiles



Countries in focus

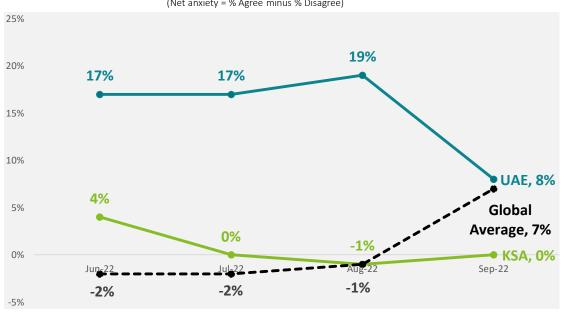
- Australia (AU)
- Belgium (BE)
- Brazil (BR)
- Canada (CA)
- China (CN)
- Denmark (DK)
- France (FR)
- Germany (DE)
- India (IN)
- Ireland (IE)
- Italy (IT)
- Japan (JP)
- Mexico (MX)
- Netherlands (NL)
- Norway (NO)
- Poland (PL)
- Saudi Arabia (SA)
- South Africa (ZA)
- South Korea (KR)
- Spain (ES)
- Sweden (ES)
- UAE (AE)
- United Kingdom (UK)
- United States (US)

Level of Anxiety

Net anxiety and anxiety drivers



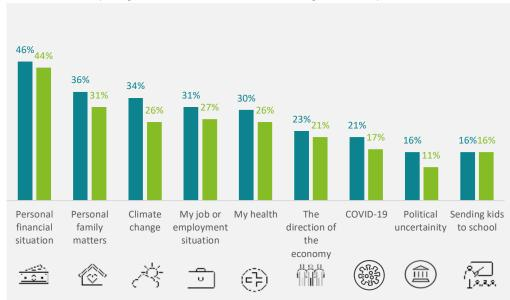




Anxiety Drivers

"Why are you feeling more anxious than last week?"

(Among the 39% of Emiratis and 37% Saudis feeling more anxious)



- Over the past few months, there was substantial a gap between the level of anxiety in Saudi Arabian and Emirati consumers. The gap is now started to decrease with the decline in level of anxiety amongst Emirati consumers.
- While personal financial situation and family matters continue to be the primary anxiety drivers, **climate change** has emerged as one of the significant drivers of anxiety in both **UAE** and **KSA** especially when the countries have experience hot summer as well as flood-like situations.

Financial Wellbeing

Present state vs future state



		PRESENT		FUTURE			
	44%	28%	22%	56%	45%	34%	
SECURITY	43%	28%	26%	52 %	38%	37%	
SEC	Have money left over at the end of the month	Say their financial situation worsened over the past year	Are concerned about making upcoming payments	Expect income to be same or higher in 1 year	Are concerned about level of savings	Can afford large, unexpected expenses	
OF	31%	42%	45%	57%	49%	40%	
FREEDOM (CHOICE	28%	44%	45%	56%	51 %	33%	
FREE	Are concerned about credit card debt	Are delaying large purchases	Can afford to spend on things that bring me joy	Expect financial situation to improve within 1 year	Believe they will have financial means to live best life in 5 years	Progressing towards financial goals	

Key Takeaways

- **Present Security:** Most of the consumers seemed to be comfortable with their current financial situation.
- Present Freedom of Choice: Less than half feel that they can afford to spend on things that brings them joy.

- **Future Security:** Only 3-4 in 10 feel they are well prepared to absorb future financial shock.
- **Future Freedom of Choice:** Many are optimistic that financial situation will change in the short or medium term.

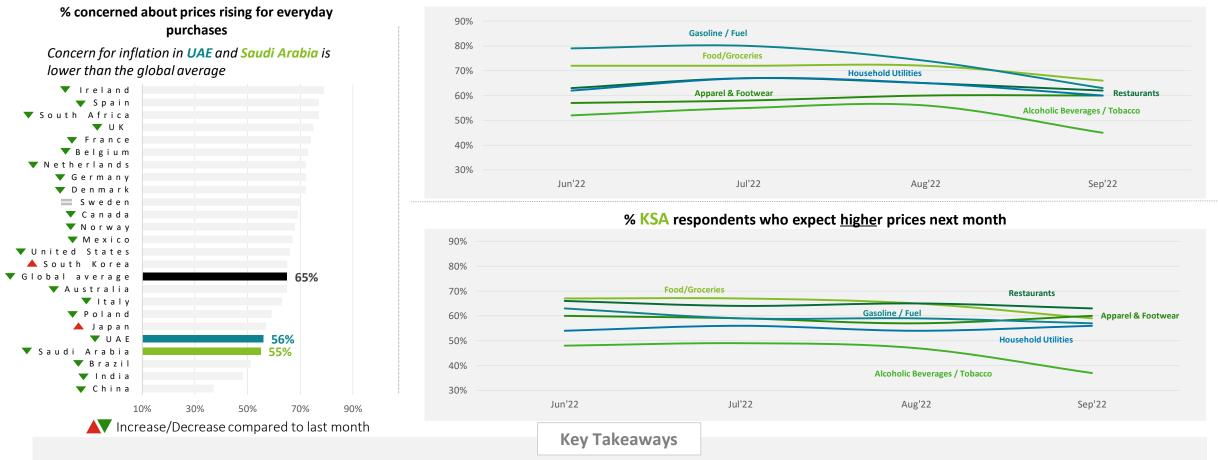
Source: Deloitte Global State of the Consumer Tracker

Price Change Perceptions

% that expect higher prices next month



% UAE respondents who expect higher prices next month



- The perception of inflation is going down across many geographies except couple of Asian countries viz. Japan and South Korea.
- Across middle east, the perception of high prices has started to come down across most of the categorise. Apparel & footwear is an exception
 where consumers feel the prices are increasing.

Share of Wallet

Spending intentions, next 4 weeks

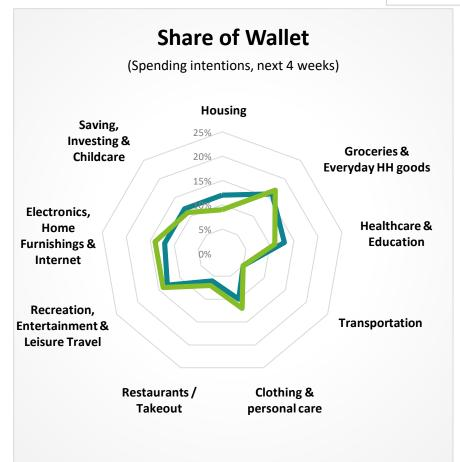


Less Discretionary

	UAE			KSA	
	Vs Prior Wave	Vs June 2022		Vs Prior Wave	Vs June 2022
Housing	=	-1		=	=
Groceries	+1	+1		+1	=
Transportation	=	=		=	=
Health care	=	=		=	=
Clothing & personal care	=	+1		+1	+2
HH goods	=	=		=	=
Childcare	+1	-1		=	=
Education	=	=		=	+1
Internet & data	=	=		=	=

More Discretionary

	UAE		KS	A
	Vs Prior Wave	Vs June 2022	Vs Prior Wave	Vs June 2022
Rec / Entertainment & Leisure travel	=	=	=	-1
Restaurants	=	=	=	=
Electronics & home furnishing	-1	+1	-1	=



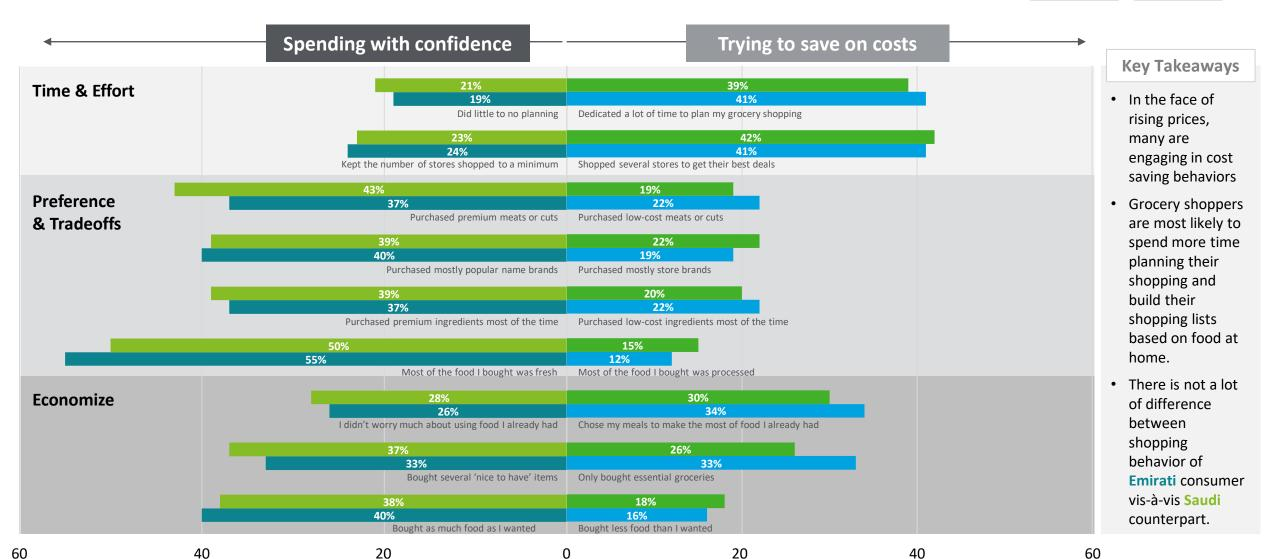
- With the change in season, both Emirati and Saudi consumers have shown an intent to spend more on clothing & personal care. The spend in groceries is also expected to increase marginally.
- Compared to previous month, consumers in both UAE and KSA are less willing to spend on electronics and home furnishing.

Impact of rising prices on shopping behavior

% who did each activity while shopping for groceries over the past 4 weeks



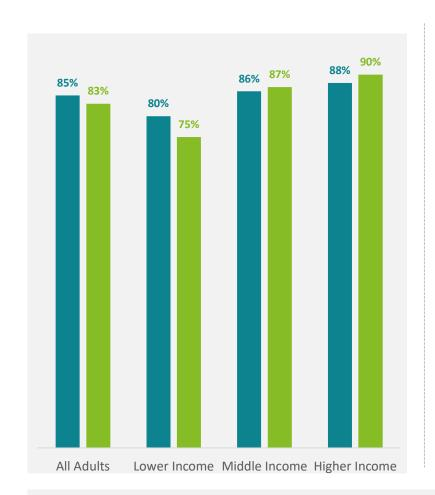


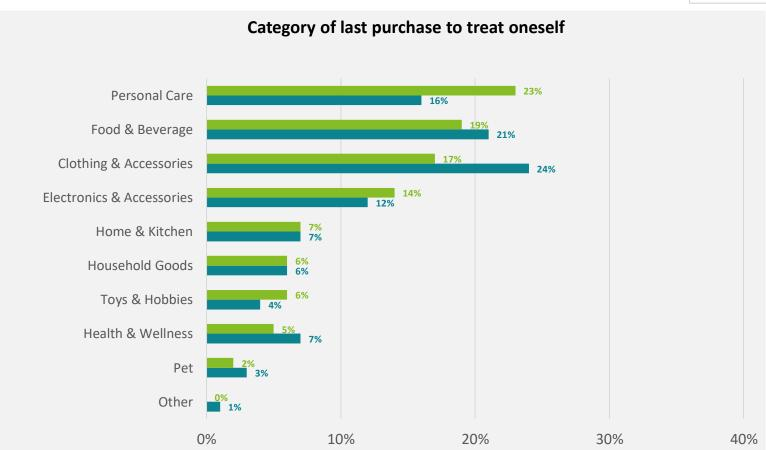


Spending on joy

% who purchased at least one product to treat themselves in the past month







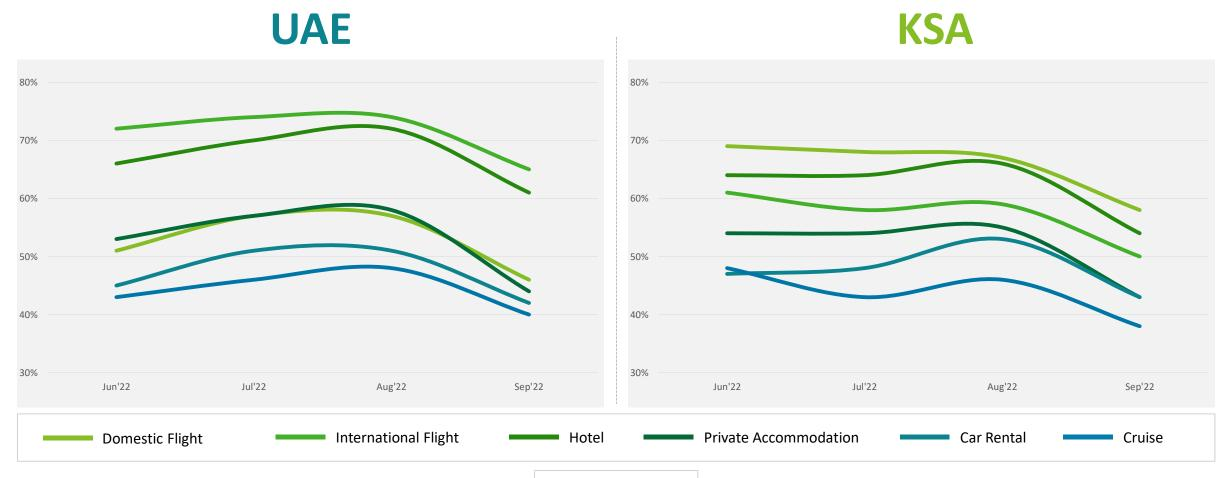
Despite signs of financial stress, most are finding ways to treat themselves to a little joy. 8 in 10 made at least one 'joy-related' purchase in the past month, the proportion goes to about 9 in 10 for higher income households.

Key Takeaways

• Personal care was the preferred choice for Saudi consumers; whereas, most of the Emirati consumers treated themselves with clothing & accessories.

Leisure travel intentions

% that plan to book within the next 3 months

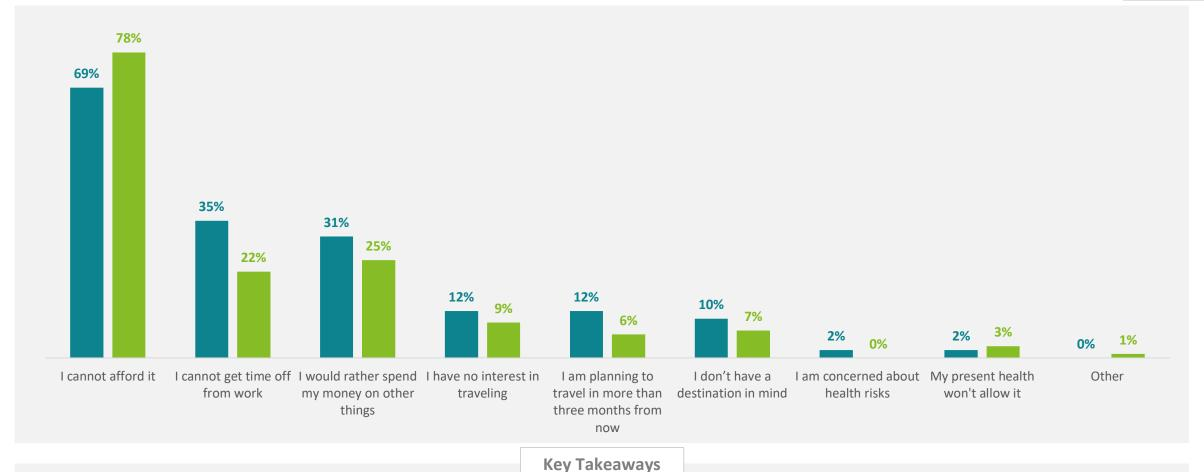


- Seasonality sees leisure travel booking intentions slipping. The intention built up during summer time and is now beginning to slow down.
- Saudi consumers gave highest preference to booking domestic flight, while most of the UAE consumers are looking to book international flight for their upcoming leisure trip.

Reasons for not travelling

Among adults not planning to travel for leisure within the next 3 months





- In UAE and KSA, affordability comes out as the biggest hinderance to consumer's ability to travel.
- Unable to get time off from work and unwillingness to spend on travel are other two major concerns for Emirati and Saudi consumers.

Travel Planning (Net intent)

Which statements best describe how you're thinking about your next leisure trip?



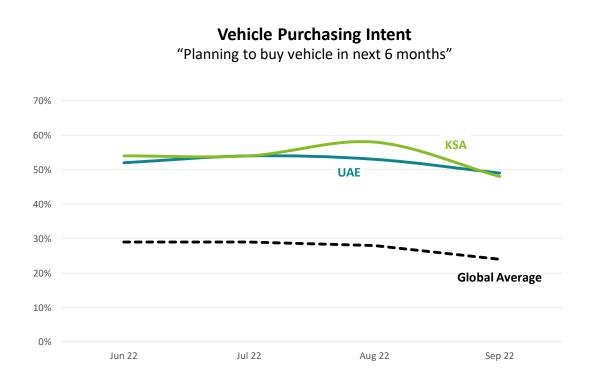


- · Most of the consumers want their travel destination further from
- A lot many don't want to spend too much on fullservice airlines or upgraded seats.
- Consumers want to stay near the local attractions, but don't want to overspend on
- They don't mind spending on experiences and indulging on

Vehicle Purchasing Intent

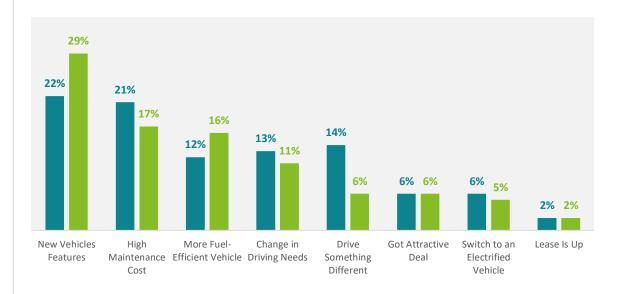
Planning to buy vehicle in next 6 months, reasons for purchasing new vehicle







"What is the main reason you will be acquiring a vehicle?" (Among the 48% Saudi and 49% Emirati consumers planning to purchase new vehicle)



- Vehicle purchasing intent for middle eastern consumers has slightly dipped this month compared to last; however, it is still much higher than the global average which has also seen a decline in the last month.
- Of the consumers that are planning to buy vehicle, 8 in 10 are looking to buy a new vehicle indicating a possible uptick in the demand for new vehicles over that of the used ones.
- Features/specs is the most enticing factor for consumers to buy new vehicle along with high maintenance cost of existing vehicle.

Deloitte.

This presentation has been written in general terms and therefore cannot be relied on to cover specific situations; application of the principles set out will depend upon the particular circumstances involved. Deloitte & Touche (M.E.) LLP (DME) or its affiliated entities would be pleased to advise readers on how to apply the principles set out in this presentation to their specific circumstances. DME accepts no duty of care or liability for any loss occasioned to any person acting or refraining from action as a result of any material in this presentation.

DME is the affiliate for the territories of the Middle East and Cyprus of Deloitte NSE LLP ("NSE"), a UK limited liability partnership and member firm of Deloitte Touche Tohmatsu Limited, a UK private company limited by guarantee ("DTTL").

Deloitte refers to one or more of DTTL, its global network of member firms, and their related entities. DTTL (also referred to as "Deloitte Global") and each of its member firms are legally separate and independent entities. DTTL, NSE and DME do not provide services to clients. Please see www.deloitte.com/about to learn more.

Deloitte is a leading global provider of audit and assurance, consulting, financial advisory, risk advisory, tax and related services. Our network of member firms in more than 150 countries and territories, serves four out of five Fortune Global 500® companies. Learn how Deloitte's approximately 300,000 people make an impact that matters at www.deloitte.com.

DME is a leading professional services firm established in the Middle East region with uninterrupted presence since 1926. DME's presence in the Middle East region is established through its affiliated independent legal entities, which are licensed to operate and to provide services under the applicable laws and regulations of the relevant country. DME's affiliates and related entities cannot oblige each other and/or DME, and when providing services, each affiliate and related entity engages directly and independently with its own clients and shall only be liable for its own acts or omissions and not those of any other affiliate.

DME provides audit and assurance, consulting, financial advisory, risk advisory and tax services through 27 offices in 15 countries with more than 5,000 partners, directors and staff.

© 2022 Deloitte & Touche (M.E.). All rights reserved. All rights reserved.