# Digital Banking Maturity 2024





## Digital Banking Maturity is a global accelerator, helping banks respond to change

We are proud to present the **Digital Banking Maturity 2024** report–the most comprehensive global study of its kind, assessing 349 banks across 44 countries and 6 continents. This edition offers deep insights not only into digital functionalities but also into **user experience (UX)** design, covering **seven key customer journeys** to provide the full picture of how banks are performing in the digital age.

This study gives banks the ability to **benchmark themselves against the market and competitors**, offering inspiration from the **best-in-class global leaders**.

For the 6th time, we introduce a **global ranking**, spotlighting banks that stand out as **Digital Champions** - those excelling in digital innovation, seamless customer journeys, and real-time services.

Our goal is to provide banking leaders with **actionable insights**, **helping them stay competitive**, **foster innovation**, **and achieve digital excellence**. We hope this report will serve as a valuable tool for shaping the future of banking in a rapidly evolving digital landscape.

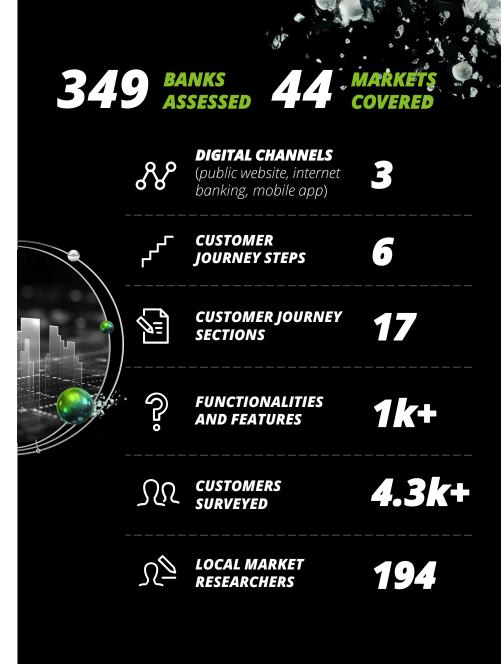
Yours sincerely,



WIESEAW KOTECKI Global Head of Digital Banking Maturity Study, Deloitte Digital



**JUSTYNA WOŹNIAKOWSKA** Digital Banking Maturity Manager



Warsaw, October 2024

# DBM can help you identify areas for improvement and inspire you with real-life best practice examples

### HOW DEVELOPED IS YOUR MARKET AND HOW IS THE COMPETITION DOING?

Gain insights into the positioning of a given country within global markets, and learn how an individual bank is perceived compared to local and global leaders.

### WHAT ARE THE LATEST GLOBAL TRENDS AND INNOVATIONS?

Learn more about the latest trends and developments in digital retail banking channels.

### WHAT DOES BEST-IN-CLASS UX LOOK LIKE?

Discover how UX features and functionalities help improve customer satisfaction and find out best practice adopted by global banks in terms of functionalities implementation.

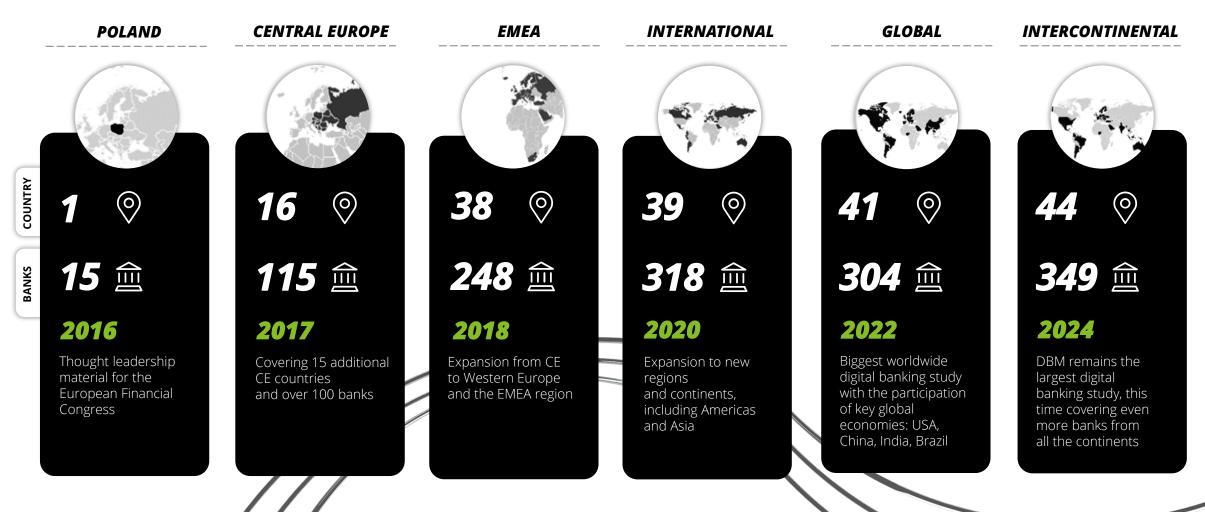
Ŝ

If you are interested in finding answers to those and other questions, contact your **local representatives** or **dbmaturity@deloitte.com** 

Grud




The 6th edition of the DBM report has been the largest benchmarking study conducted so far, encompassing nearly 350 banks from all over the world



# 66

The real value of digital banking is not about the number of features squeezed into an app, but **how well it serves customer needs at a given moment**.



## Shift from feature overload to streamlined experiences

In the years following the COVID-19 pandemic, the banking industry underwent a rapid digital transformation, rushing to add features that catered to customers' changing needs. Online banking platforms became more sophisticated, mobile apps were enriched with new functionalities, and financial institutions raced to stay ahead of the curve.

However, as the digital banking landscape matured, a new trend has emerged. Instead of continuously adding new features and overwhelming users with options, digital champions are now shifting their focus toward **optimizing core processes** and enhancing **customer experience**. Rather than packing their apps with an ever-growing list of features, banks are now prioritizing the quality of the experience over quantity, honing in on the seamlessness, personalization, and efficiency of core functionalities.



Wiesfaw Kotecki

**WIESŁAW KOTECKI** Digital Banking Maturity, Global Leader


5 | Copyright © 2024 Deloitte Development LLC. All rights reserved.

## DATA AS THE BACKBONE OF HYPERPERSONALIZATION

## With banks focusing on **evolution instead of revolution**, they fine-tune the banking experience through **hyperpersonalization**.

This approach emphasizes the need for optimizing core services rather than overwhelming customers with too many options. Instead of offering a plethora of products, banks now personalize the customer journey by using real-time data and Al-driven insights to deliver the right solutions at the right time.

Data become the backbone of this trend, with banks leveraging customer transaction histories, spending patterns, and real-time behaviors to offer tailored recommendations and products that fit individual needs.



## TARGETED, RELEVANT ENGAGEMENT

The shift towards **Hyperpersonalized Communication** is a key trend driven by AI and real-time analytics. Rather than sending generic notifications or emails, banks now tailor their communications to reflect individual customer behaviors, preferences, and financial goals.

#### THIS INCLUDES:

- Personalized push notifications alerting customers about budgeting tips when they exceed spending limits.
- Tailored product recommendations based on real-time data, such as suggesting investment products to customers who have received a windfall gain.
- Contextual offers for rewards programs and loyalty points that match customers' spending patterns.

This approach not only increases customer engagement but also deepens the customer-bank relationship by delivering **value-added interactions** at every touchpoint.

## BEYOND CHATBOTS: HOW AI IS REVOLUTIONIZING THE HEART OF BANKING OPERATIONS

Al is not only transforming customer-facing tools but is also revolutionizing **internal banking operations**. By automating tasks like **data entry**, **document verification**, and compliance checks, Al accelerates processes and reduces errors, allowing banks to make faster decisions, such as **instant loan approvals**. This automation enhances both efficiency and customer satisfaction.

In risk management, AI strengthens fraud detection and credit **risk assessments** by analyzing real-time data and spotting patterns that human analysts might miss. AI also plays a crucial role in **compliance**, automating **anti-money laundering (AML)** and **know your customer (KYC)** processes, while **Generative AI** simplifies regulatory reporting, ensuring accuracy and efficiency.

Al further optimizes **digital channels**, enhancing **user experience (UX)** by analyzing customer behavior and improving the interface (UI). With **predictive maintenance**, Al ensures system resilience, monitoring IT infrastructure to prevent downtime and support **always-on banking**, delivering uninterrupted services to customers.


## ENHANCING TRUST AND SECURITY

In addition to increasing customer engagement, this approach can also deepen the customer-bank relationship by delivering **value-added interactions** at every touchpoint.

Apart from cutting-edge features, customers also seek **familiar experiences** that would make their lives easier. This means enhancing the security and reliability of core banking services while seamlessly integrating personalized offers. The focus is on making every interaction **frictionless** and **intuitive**, with no intention of overwhelming customers with novelty.

Banks are doubling down on building **trust through security. Regulatory compliance** enforced by such regulations as DORA, MiFID II, and PSD2/3 ensures that banks maintain operational resilience while protecting customer data. **Cybersecurity** measures, like **Strong Customer Authentication** and **behavioral biometrics**, are now standard features that enhance customer experience and inspire confidence in the bank's ability to safeguard financial data.











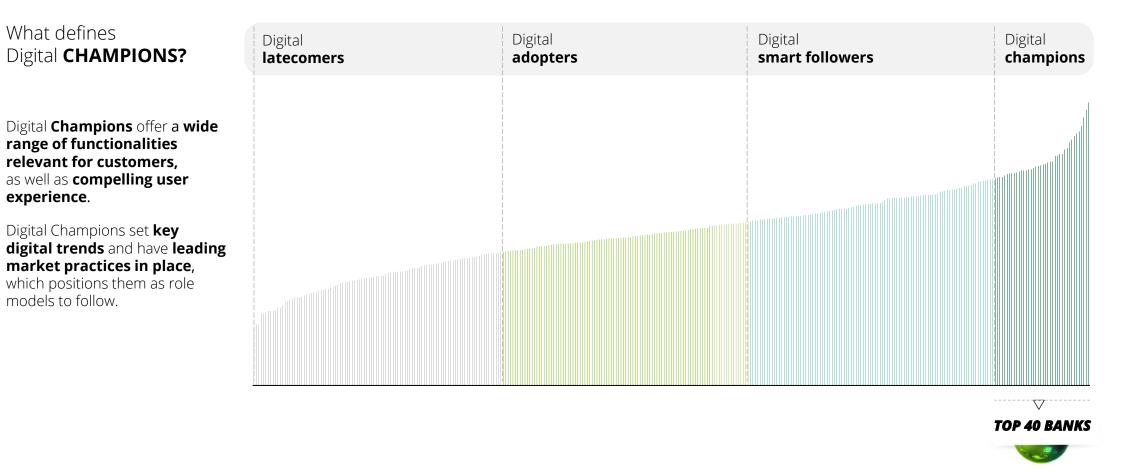
# Digital Banking Maturity 2024 covered 349 banks from 44 countries, with 12 banks included in additional UX analysis



Our UX research was conducted by **Deloitte consultants in 12 different countries**. We have selected top UX players from all over the world.

# As a result of the study, banks were classified into four groups based on their digitalization levels, with top players recognized as Digital Champions

#### DBM index1



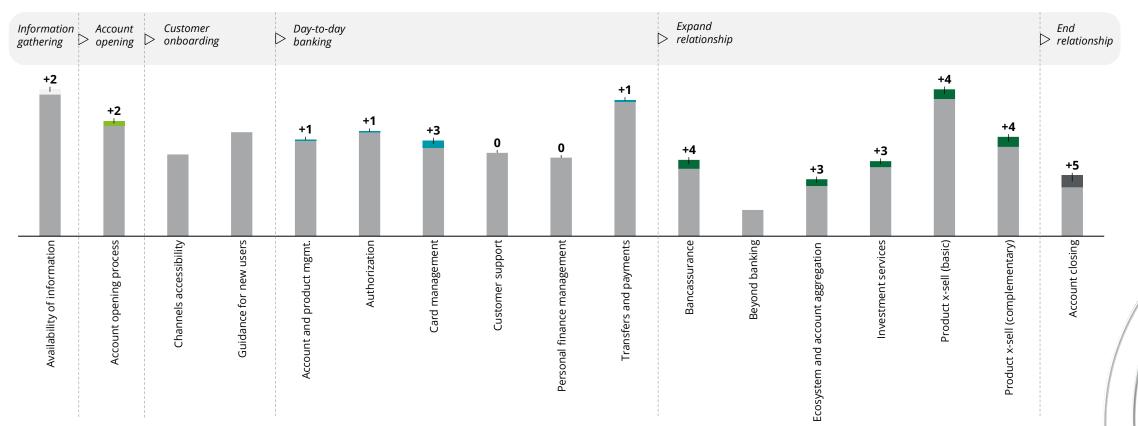
# Europe has taken the lead with the highest number of Digital Champions, followed by India, Turkey, and Brazil

### **DIGITAL CHAMPIONS BY GEOGRAPHIES**



# Customer Journey steps have stagnated, with banks shifting their focus to ensuring full coverage of customer needs with an excellent UX

#### DBM score broken by Customer Journey sections and functionalities offered by banks<sup>1</sup>



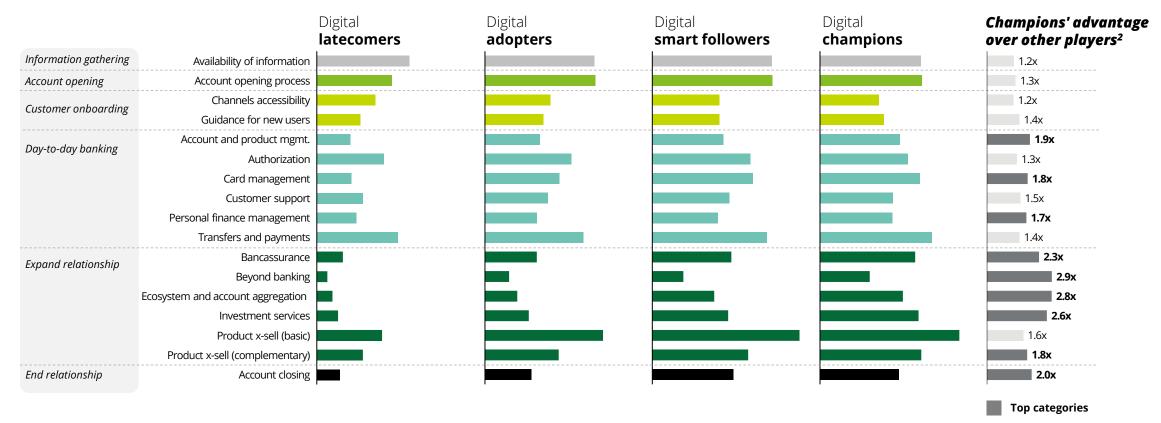
Note 1. Sample of 222 banks and 843 functionalities which were covered in 2022 and 2024 edition

Change in 2024, pp

Result in 2022

# Digital Champions develop functionalities that help expand customer relationships and have gained a significant advantage over other players

#### DBM score broken by Customer Journey sections and functionalities offered by banks<sup>1</sup>



# Digital champions have invested significantly in ecosystems, investment services, cross-sell and card management areas since 2022

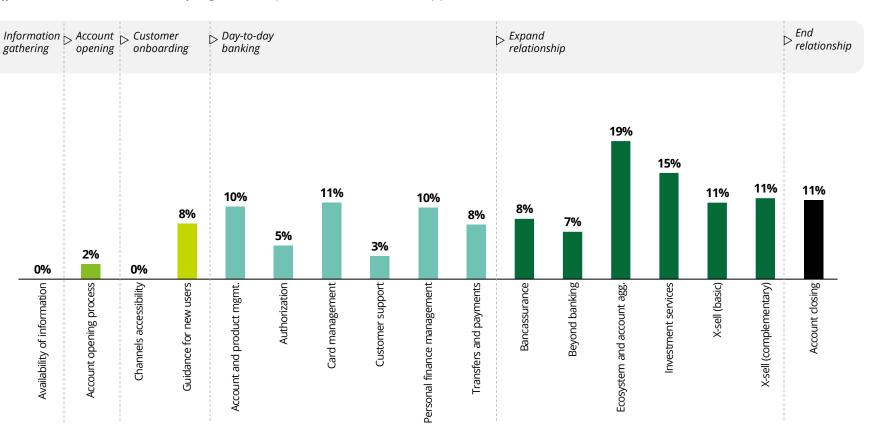
#### What are the primary focus areas driving digitalization growth among Digital Champions?

difference between DBM score of Digital Champions in 2022 and 2024, pp

Where have Digital champions gained the **biggest advantage** over peers in the last 2 years?

One of the key areas is **expand relationship**, with an average 12 pp advantage, particularly in **ecosystems and investment services**, where they grew by 19 and 17pp, respectively.

Additionally, Digital champions have made substantial progress in **cross-selling**, both for basic and complementary products, as well as in **card management**, with each area seeing an 11 pp advantage.



Exploring regional characteristics – local insight with global relevance



## HERITAGE OR PROGRESS

UROPE

Banking in Europe appears to follow two primary development trajectories. On the one hand, traditional banks prioritize their heritage while concentrating on financial management services, ensuring that their digital functionalities remain straightforward. On the other, a diverse array of banks, including neobanks, seeks to expand their offerings by incorporating a broader range of functionalities that extend beyond traditional banking domains. Meanwhile, stringent regulatory framework, which may hinder innovation and flexibility, has become one of the most significant challenges the European banking sector has to face.

Divergent strategies allow both types of institutions to carve out unique value propositions. Traditional banks can leverage their established reputations to build trust and stability, while the second group can attract customers seeking more comprehensive, lifestyleoriented solutions. By embracing the said approaches, banks can better serve diverse market needs and position themselves competitively in a rapidly evolving financial ecosystem. Will the increasing demand for integrated, lifestyle-oriented solutions drive traditional banks to innovate further? Will their established heritage secure a sufficient market share as Europe's population continues to age?

## SUPER APP REALM

**Asian banks** are renowned for their willingness to redefine the concept of banking. With the support of a favorable regulatory environment and the use of **multiple accessible channels**, they seamlessly integrate new functionalities into their offerings.

They enhance user convenience by creating a one-stop shop for financial needs, which not only promotes user engagement but also significantly improves the overall customer experience. Moreover, Asian banks expand their app features to include non-financial services, such as food and grocery deliveries, event ticketing, travel concierge services, and various marketplaces for shopping and automobiles.

By diversifying their service offerings, they can attract a broader customer base and increase customer loyalty, ultimately positioning themselves as essential lifestyle partners in the digital economy. Apart from enhancing revenue stream, this strategic approach also strengthens their competitive advantage in an increasingly saturated market.

## FINANCIAL LITERACY

**U.S. banks** have placed a strong emphasis on enhancing their digital platforms by offering functionalities focused on **personal finance management and key financial metrics**. They have made significant investment in financial wellness tools that provide users with personalized insights such as budget tracking, credit score monitoring, and subscription management. These features are designed to support customers in managing their financial lives but also to foster customer retention by integrating lifestyle management into everyday banking activities.

By incorporating these advanced tools, U.S. banks are evolving beyond traditional banking services, positioning themselves as comprehensive financial partners for their customers. The said functionalities provide substantial value by empowering users to make informed financial decisions, improve their overall financial health, and deepen their connection with their bank. For banks, this translates into increased customer loyalty, higher engagement rates on their digital platforms, and enhanced opportunities to cross-sell additional financial products and services.




**South America** and Asia are competing in the race to become a **global leader in unconventional and groundbreaking ideas**. The region's highly developed insurance- and pension-related functionalities come as its primary distinguishing feature.

The bank-centric financial ecosystem, prevalent in South America, has positioned banks as natural distribution channels for semi-financial products and services. This advantage, coupled with established trust, infrastructure, and the existing customer base, is a significant asset that other sectors can only aspire to match.

Moreover, regulatory bodies in South America have fostered collaboration between banks and insurance companies, facilitating the growth of the bancassurance model.

This synergy is strengthened by financial inclusion initiatives in many South American countries. Bancassurance extends the reach of banking and insurance services, contributing to broader financial inclusion and enhancing the overall impact of the model across the region.







## Key digital trends and areas that impact the banking sector



.

Digital banking has never been more convenient With DBMBank, you can easily send and request money, manage your finances, invest, and start saving for your future toda Open a free account

**DBM Bank** is Deloitte's vision of a leading digital banking experience, a mockup banking app, created based on the **best practices** we have **collected during the (UX) DBM study** conducted in 2024.

In this year's report, you'll find numerous screens selected by the Deloitte DBM team, and you'll have the opportunity to deep dive into one of the scenarios – **10. Active Investing**, where we included the entire flow and highlighted best practices.

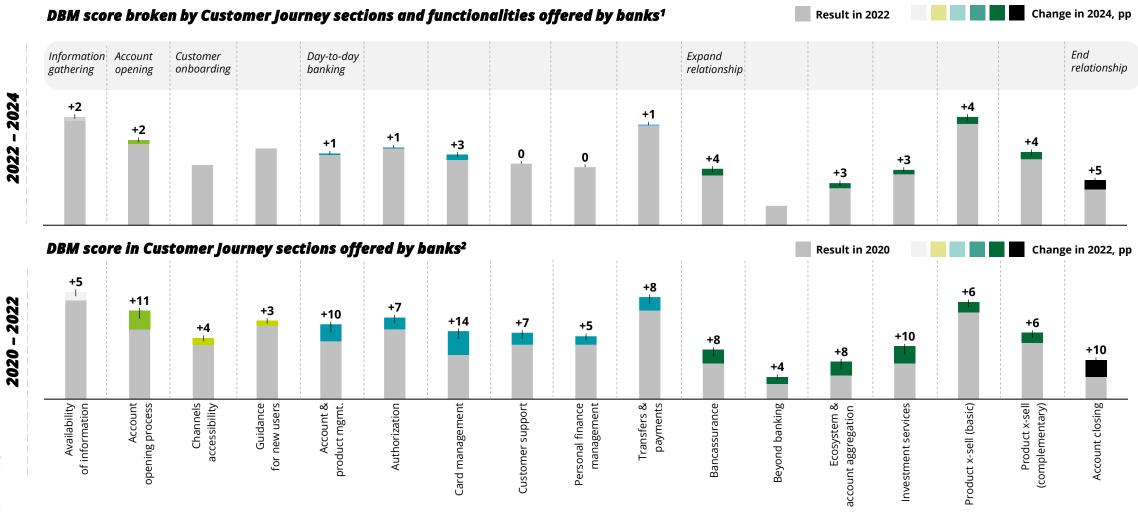




## **EVOLUTION INSTEAD OF REVOLUTION**

Following a period of rapid digital innovation in recent years, the market has matured. The focus has been shifted from developing and implementing new features to rethinking and reevaluating banking services, adopting processes to make the services more digitally accessible (filling the gaps) and enhancing the overall user experience.

On the one hand this may result from growing expense precautions, and on the other we might be witnessing an emerging trend leading banks towards simplicity in service design, concentrating more on service quality instead of quantity. Customers greatly value having options and accessing services the way they please. In an overstimulated world, they favor clarity on demand. In comparison to 2022 edition of the study, banks focused less on rapid development of new functionalities. They invested in crafting and expanding relationships with clients.



Note 1. Sample of 222 banks and 843 functionalities which were covered in 2022 and 2024 edition. Note 2. Sample of 193 banks which were covered in 2020 and 2022 edition

#### **Provide documents**

#### Scan you documents



verification. Simply use your phone's camera to scan your ID. Our system will securely verify them in real time, ensuring a fast and hassle-free account opening process.

#### Account opening process interrupted

It looks like you didn't finish opening your account. Would you like to resume from where you left off?



Resume Process



Customers today are more accustomed to online services and personalized, convenient solutions. They apply the same expectations to their banking activities, seeking

- fully digital account opening process;
- 24/7 service and support, along with features that ensure a seamless experience regardless of time or location;
- easy, instant solutions, such as real-time payments;
- the ability to pause any process and resume it at their convenience.

Efficiency and real-time accessibility are of paramount importance to ensure top-notch service.

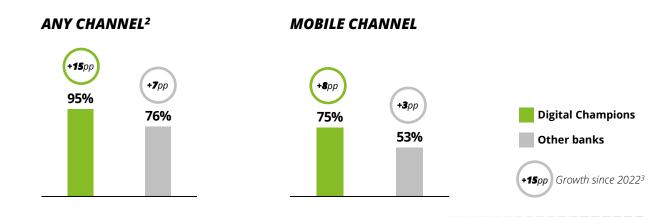
# In some markets, remote account opening is becoming an industry standard offered by all major players...

At present most banks offer the option of **opening a current account entirely remotely.** Nearly **all Digital Champions have this feature**.

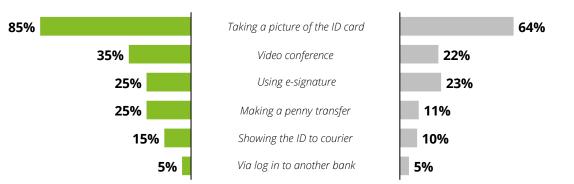
Mobile banking has become a preferred platform for end-to-end online account openings, as it supports the most common authentication method capturing a photo of an ID card.

Another method gaining in popularity in the past two years is **video conferencing**, however showing an ID to a courier has significantly declined (down by 25 percentage points among Digital Champions).

#### % of banks offering end-to-end current account (CA) opening method<sup>1</sup>



#### % of remote CA opening functionalities offered by banks<sup>3</sup>



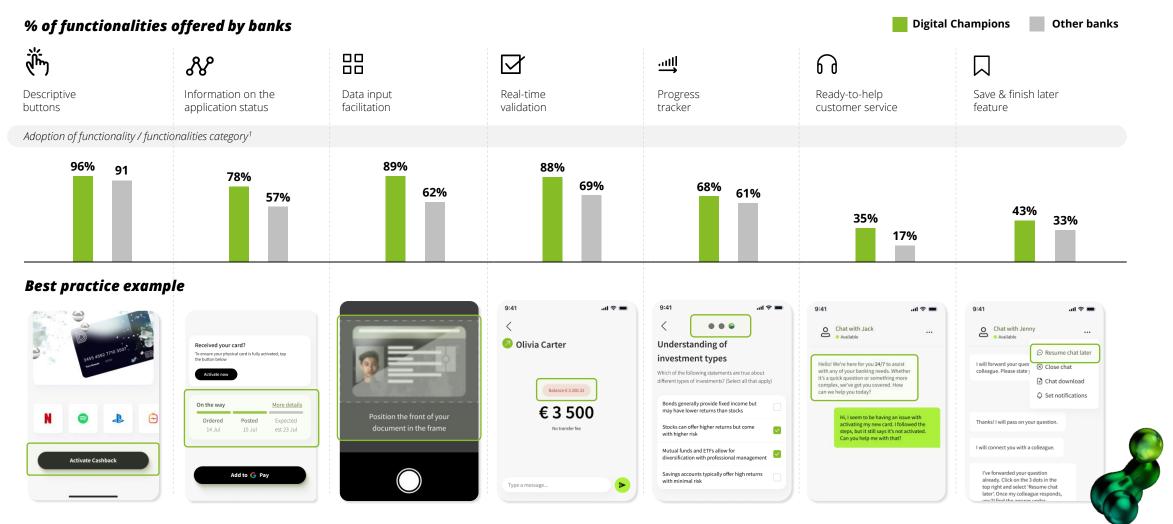
Note 1. Data for 40 banks classified as Digital champions and 309 other banks which were covered in 2024 editior

Note 2. % of banks offering end-to-end remote CA opening process either on public website or mobile banking

Note 3. Data for 40 banks classified as Digital champions and 309 other banks covered in 2024 edition, compared to 30 Digital champions and 274 other banks identified in 2022

Note 4. Includes data from internet and mobile banking channels – depending on account opening chann

# ...so Digital Champions continue to increase customer satisfaction by implementing additional, user-centric features



Note 1. Data for 40 banks classified as Digital champions and 309 other banks which were covered in 2024 edition. Some categories (descriptive buttons information on status of application, data input facilitation, real-time validation) include more than one feature.


# The efficiency of the account opening process is not solely determined by the number of screens or steps it involves, but by how seamless and user-friendly the experience is

In 2024, **nearly all banks provide digital account opening services**. The key difference being that neobanks offer a fully in-app process, allowing users to set **up an account in just 10-30 minutes** on average. While traditional banks have improved their in-app offerings, **there are often disruptions in the process.** For example:

- The process may start on a mobile device, but **users are required to switch to a web-based solution.**
- After a relatively quick mobile process, users often face long waiting times (3 to 10 days) to receive credentials or complete background checks.

In contrast, an EU-based neobank streamlines authentication by leveraging the user's existing bank accounts, enabling a **fully functional account within 30 minutes.** Where digital citizenship options are available, traditional banks can also **shorten the authentication process,** offering users a faster and more seamless account opening experience.

#### Account opening time



Note 1. Based on the 12 bank's research data collected in the UX analysis (2024), One attempt per bank – qualitative observation.

In-app opening time Overall opening time 27 | Copyri

## Example of user-focused features – Data input facilitation



Data input facilitation

### USER EXPERIENCE SHOULD BE AS EASY AND SMOOTH AS POSSIBLE.

### DESCRIPTION

During the account opening process, **the user's first interaction with the bank is crucial** in setting the tone for a positive experience. Delivering a **smooth and efficient initial experience is key** to ensuring user satisfaction.

#### ID SCANNING

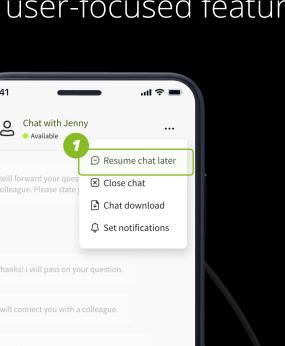
While ID scanning for authentication purposes is nothing new, incorporating it into the account registration process can be a valuable feature. **It may streamline the process and save time for the user.** 

#### LEVERAGING AVAILABLE SERVICES

Whenever possible, banks should integrate the existing regional services, such as digital identities or government authentication solutions, to **enhance the user experience**. A European neobank is an excellent example they **authenticate new users utilizing their existing bank accounts**. If possible, banks should use the available data and leverage them to the users' benefit, for example to **simplify the onboarding process**.

Ć

## Example of user-focused features – Save & finish later



Save & finish later feature

### **USERS SHOULD HAVE ACCESS** TO CUSTOMER SUPPORT AT ALL TIMES.

### DESCRIPTION

Contacting customer support should no longer be a hassle. Long wait times in chat queues or **losing access to a conversation** after accidentally closing the chat should not be issues users face.

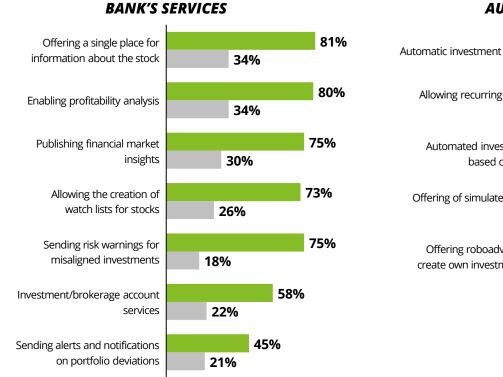
Users should have the option of **pausing a chat conversation and resuming** it when convenient, with the chat history saved and accessible at any time. This would make the process more seamless and frustration-free as support agents can view the entire chat history and the issue at hand, **not requiring** users to restart the process over and over again.

If an agent is unavailable, users could **receive a notification**, similar to social media messages, and easily continue the conversation once support is available.

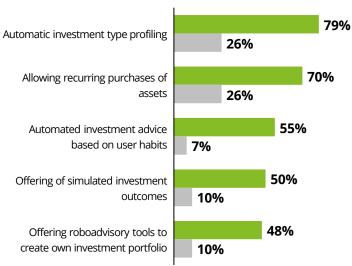
Most Digital Champions exploit the potential of digital channels to offer investment opportunities, however the gap between them and other banks is significant

### % of investment functionalities offered by banks<sup>1</sup>





## AUTOMATION FEATURES



#### NEW INVESTMENT TYPES



**Comment:** investing scenario analyzed in UX part of report



Note 1. Data for 40 banks classified as Digital champions and 309 other banks which were covered in 2024 edition, includes data for internet and mobile banking channels

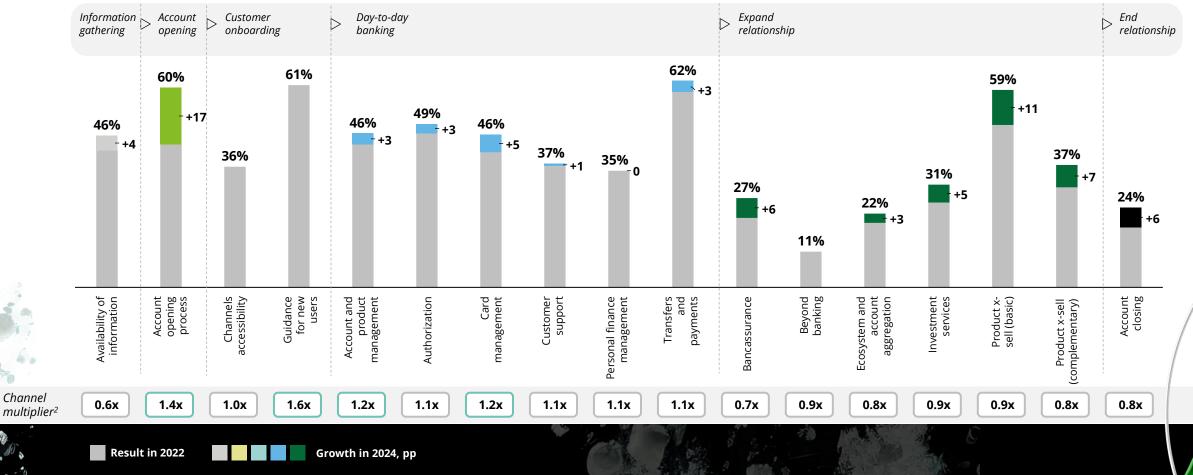
Digital champions

Other banks

30 | Copyright © 2024 Deloitte Development LLC. All rights reserved.

# Since 2022, a significant increase in the use of mobile channels has been observed for account openings, cross-selling and card management processes

#### DBM score in mobile banking channel<sup>1</sup>



Note 1. Average score of 222 banks participating in both 2022 and 2024 edition

Note 2. Channel multiplier represents the ratio of the 2024 DBM score in mobile channel to 2024 DBM score in internet channels



## B ALL IN ONE - SUPER APPS

In recent years, banking applications have evolved into comprehensive ecosystems, offering users a wide range of additional services beyond traditional banking e.g. including investing.

Nowadays, apps include a range of features from mobility services, insurance options to real estate tools, enabling customers to manage various aspects of their lives via a single platform.

By providing an all-in-one solution, banks aim to keep users engaged within the app for more than just financial tasks, enhancing customer loyalty and convenience. This approach is popular in the Middle East and Asia, where flexible regulations allow banks to offer a wider range of services. In contrast, stricter European regulations limit the integration of such services.

# Remote opening for transactional and saving products is very common among Digital champions, with the top players offering digital mortgages or car loans

On average, **Digital Champions provide an end-to-end remote product opening process 2.5 times more frequently** than other banks. This gap has slightly widened since the 2022 edition of the study.

While fully remote processes covering transactional and savings products are already available in many banks, Digital Champions have gone the extra mile by including **fully digital cash loans** in their standard offer.

Additionally, an increasing number of leading players extend their capabilities by **mortgages** (41% of Digital Champions).

#### TRANSACTIONAL 1.2x 1.7x 2.0x 2.4x 57 27 Debit card<sup>3</sup> Credit card Currency account Current account SAVING & INVESTMENT 1.6x 1.8x 2.8x 3.3x Q, 85 58 30 Saving account Term deposit Mutual funds Brokerage account CREDIT 2.2x 3.6x 3.2x 40 Cash loan Car loan Mortgage

#### % of banks offering fully end-to-end product opening method in mobile or internet channels<sup>1</sup>

Note 1. Result is an average for mobile and internet channels Note 2. Data for 349 banks which were covered in 2022 edition, including 40 champions and 309 other banks Note 3. In many cases of Digital champions, debit card is issued automatically with an account. It can lower actual sco

Others<sup>2</sup>

Digital champions<sup>2</sup>

33 | Copyright © 2024 Deloitte Development LLC. All rights reserved.

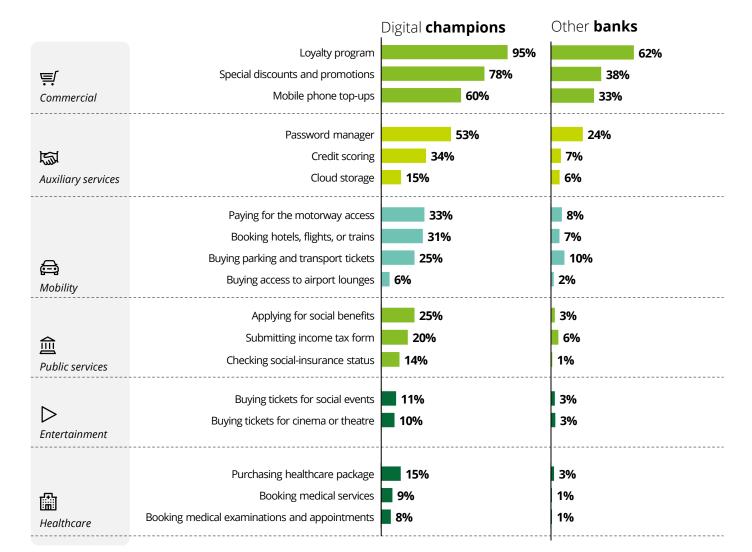
## Value added services is what sets Digital Champions apart from other banks

Value-added services can enhance **customer engagement and loyalty**, helping banks both attract and retain customers. Additionally, these services offer banks **greater access to customer data**, facilitating personalization and the cross-selling of financial products.

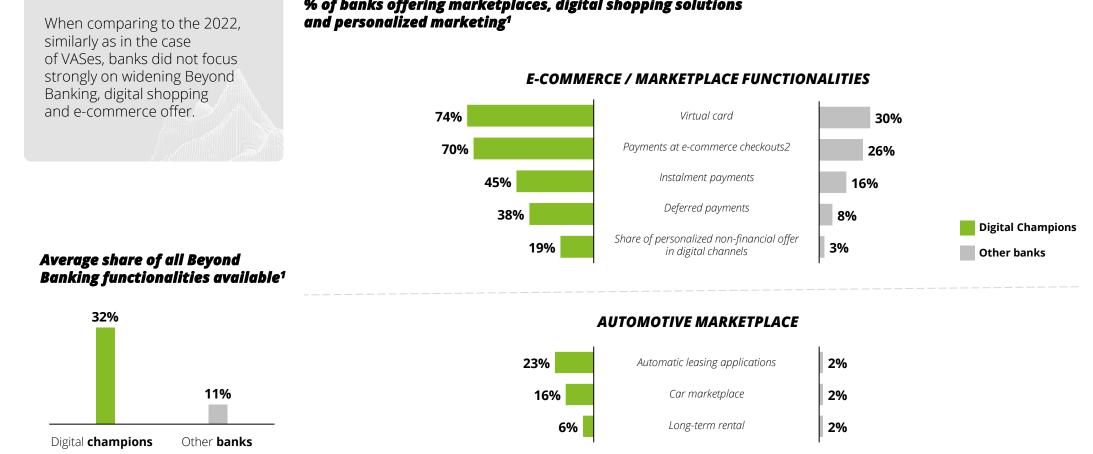
On average, **Digital champions offer VAS 2.5 times more often than other banks**, with the most prominent difference in **healthcare** (6.5x) and **public services** (5.9x).

Since 2022, there has been **noticeable stagnation in the adoption of new functionalities** in banking apps. Many banks are placing greater emphasis on refining existing features and enhancing the overall user experience, rather than focusing solely on introducing new functionalities.

#### Top Value-Added Services by category, % of banks offering given functionality<sup>1</sup>



# The "beyond banking" offer remained at a similar level to 2022, with focus on on-line payment methods



% of banks offering marketplaces, digital shopping solutions

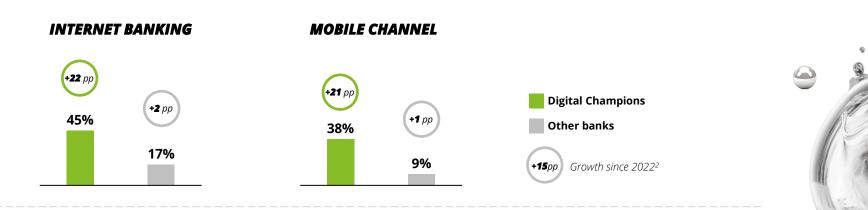
# Digital champions have heavily invested into digital mortgage in the last 2 years, widening the gap between the best and the rest

When comparing the results of 2022 and 2024 study, one of the biggest increases have been observed in the adoption of **digital mortgage**.

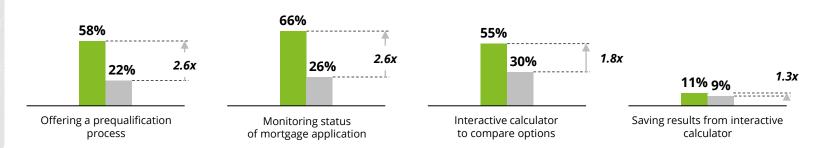
More and more banks provide fully digital mortgages, with Digital Champions offering them 3.2 times more frequently than other banks. This gap has significantly widened between the two editions.

As digital mortgages are becoming more common, banks also **introduce more functionalities aimed at facilitating the opening process** via digital channels.

#### % of banks offering end-to-end mortgage opening method<sup>1</sup>



#### % of functionalities facilitating mortgage opening offered by banks<sup>3</sup>



Note 1. Data for 40 banks classified as Digital champions and 309 other banks which were covered in 2024 edition; E2E process means activities on bank's side are supported in digital channels Note 2. Data for 40 banks classified as Digital champions and 309 other banks covered in 2024 edition, compared to 30 Digital champions and 274 other banks identified in 2022 Note 3. Data for both the mobile and internet channels, for 40 banks classified as Digital champions and 309 other banks covered in 2024 edition

# With digital mortgage on the rise, top players are developing real estate marketplaces, offering a variety of property-related services

With banks introducing innovative mortgage lending solutions globally, a rising number of banks is offering a **real estate marketplace**. This feature is on **average ~6 times more common among Digital champions**.

Real estate marketplaces can be used to **facilitate home purchase**, as part of the mortgage process and the only marketplace available, or they can make part of a bigger **property-related ecosystem**, including functionalities like construction and renovation, interior design or notary services.

#### INTERNET BANKING **MOBILE CHANNEL** 13% ------10% 4.3x Digital Champions 3% 10.3x 1% Other banks **REAL ESTATE MARKETPLACE FUNCTIONALITIES** 6% 6% 4% 3% 2% 1% 1% 1% 0% 0% Checking real estate prices Construction & Applying for mortgage Legal/notary services Interior design marketplace for specific property in in the area/city/country renovation marketplace marketplace real estate marketplace

Note 1. Data for 40 banks classified as Digital champions and 309 other banks which were covered in 2024 edition; data for both channels: mobile and internet banking Interior design marketplace

37 | Copyright © 2024 Deloitte Development LLC. All rights reserved.

#### % of banks offering a real estate marketplace<sup>1</sup>

÷ III

#### Wallets

Saving for something special? Set aside money for your goals. Choose from suggested Wallets or create your own to start managing your savings.

#### **Create your Wallet**

Set up your Wallet to easily manage and track your scheduled payments.

- Link card and pay
- IBAN for transfers and direct debits
- 3.5% interest p.a. on up to €5,000
- Add participants

Learn more

#### Suggested Wallets



Investment Stocks, bonds, mutual funds...



Home Mortgage payments,

home improvements ...

## **CALE TRANSFORMING CUSTOMER ADVISORY**

Banks are actively seeking new methods to enhance customer engagement and meet customer needs.

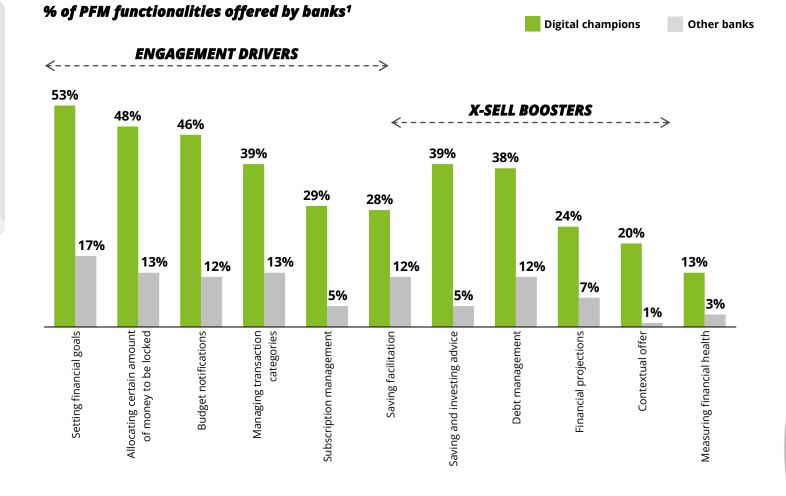
- They are leveraging Personal Financial Management (PFM) functionalities by account management, goal setting, budget notifications, subscription management, savings facilitation or security warnings information.
- Banks are also increasingly focused on enhancing financial knowledge and awareness among their users. They put in a great deal of effort to create solutions that not only meet customer expectations but also educate them on better financial practices, ensuring a more informed and empowered user base.

This approach can make use of AI developments to offer tailor-made advisory solutions.

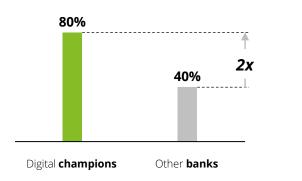
# While some Digital champions realize the potential of PFM, most have yet to implement cross-selling functionalities

PFM in its basic form has become a **standard digital feature** offered by most Digital Champions and about half of the other banks.

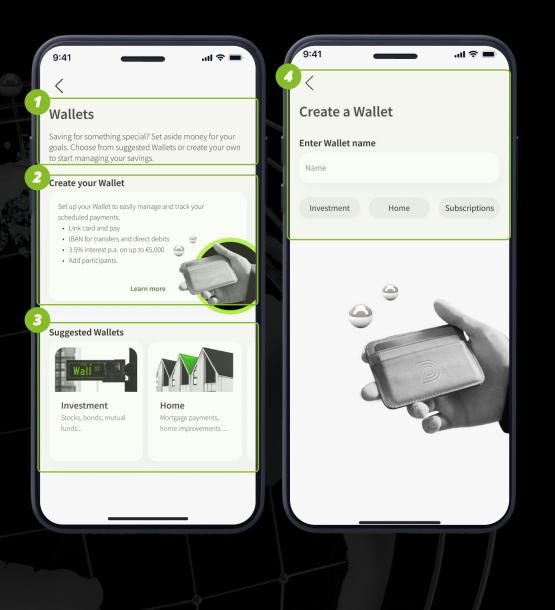
Most banks use PFM functionalities mainly to **increase mobile app use duration and frequency**. As the trend toward implementing PFM has matured, Digital Champions are focused on optimising the offered functionalities, with a focus on **cross-selling opportunities**.



#### % of banks that offer PFM<sup>1</sup>



### Wallet: The Ultimate Finance Solution



A EUROPEAN FINTECH PROVIDES ITS USERS WITH THE OPTION OF OPENING CUSTOMIZED WALLETS THAT CAN BE EASILY SHARED WITH OTHERS AND **OFFER INTEREST ON THE CURRENT BALANCE** 

#### DESCRIPTION

The Wallet feature allows users to manage and track their expenses.



Users can create wallets to save for short- or long-term financial goals, or simply lock funds and earn interest on the desired amount.



Users can **link a card to make payments**, get an IBAN for transfers and direct debits. The wallet will benefit from a **3.5% interest rate** on balances up to €5,000. Users can also **add participants**, enabling multiple individuals to manage and access the same wallet.



Users are provided with a selection of suggested/predefined wallets to choose from.

They have the option to customize their wallet e.g. by changing its name, placing tags.

9:41

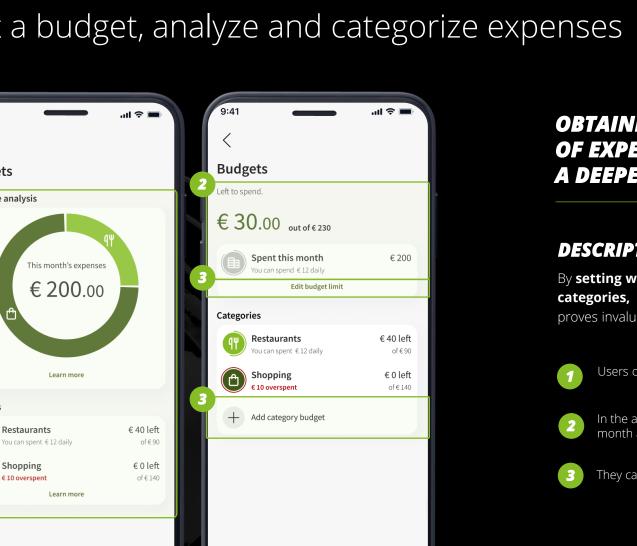
Wallets

**Budgets** 

Shopping

Expense analysis

## Set a budget, analyze and categorize expenses



#### **OBTAINING A BETTER UNDERSTANDING OF EXPENSES THROUGH ANALYSIS CAN INSPIRE** A DEEPER DESIRE TO MANAGE ONE'S FINANCES

#### DESCRIPTION

By setting weekly, monthly or annual limits on specific expense categories, users can take control of their spendings. This feature proves invaluable for effective budget planning.

Users can see their personal analytics screen and the budget they have allocated.

- In the actual month view users have a detailed overview of their budget in given month and getting information about the level of utilization of their budgets.
- They can create new budgets and of course edit the existing ones.



## **DESTING FAMILIAR EXPERIENCES**

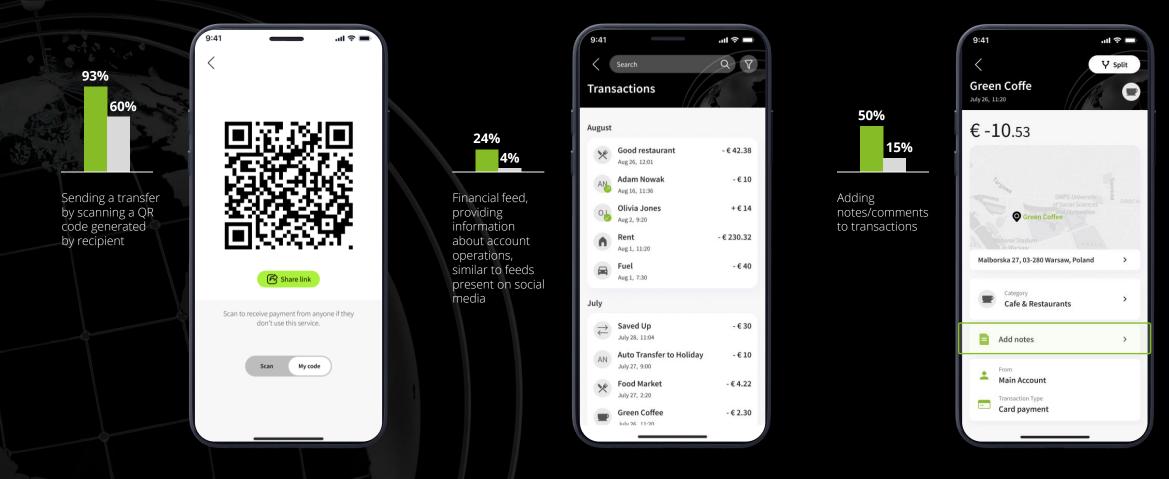
In recent years, the banking sector has seen a growing influence of global consumer experiences. Banking apps are being increasingly redesigned to mirror popular platforms like Spotify, Uber, Amazon, and social media, incorporating features such as tags, notes, comments, likes, emojis or geolocalization.

The idea being to improve ease of use and enhance user experience. Furthermore, accustomed to such interfaces, customer tend to seek services that offer global market access, which for banks translates into currency management and international transfers.

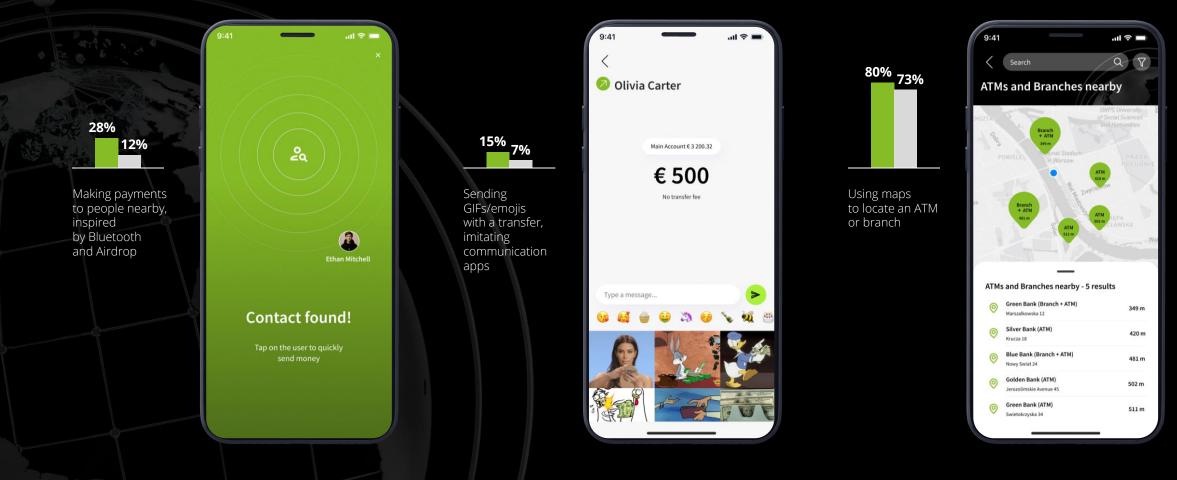
Additionally, concepts popularized by retailers, such as QR codes or "buy now, pay later," are more and more expected in banking services, reflecting the shift toward more flexible payment options. The need to align with modern user habits is making these features indispensable rather than optional.

# To facilitate the usage and enrich their channels, Digital Champions apply solutions known from other apps

#### % of banks offering given functionalities<sup>1</sup>



# To facilitate the usage and enrich their channels, Digital Champions apply solutions known from other apps



Chat with Jenny 0 I will forward your question to a colleague. Please state your question: My card was stolen Thanks! I will pass on your question. I will connect you with a colleague. I've forwarded your question already. Click on the 3 dots in the top right and select 'Resume chat later'. Once my colleague responds, you'll find the answer under 'Contact' in the 'Help' section. You don't have to wait; you can resume the chat later ন্স Virtual Assistant left the chat conversation Type a message.

## **HYPERPERSONALIZED COMMUNICATION**

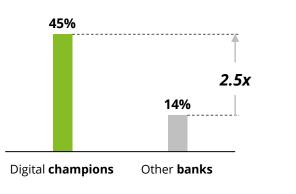
There is a noticeable shift in the way banks communicate their offers to customers, with a growing emphasis on personalized content, in-app placements for banners and pop-ups for recommendations or tips and tricks. Banking apps start to adopt a semi-informal tone, addressing users by their names and utilizing communication methods typical of e-commerce and social media platforms. A switch to extend customer accessibility is also visible.

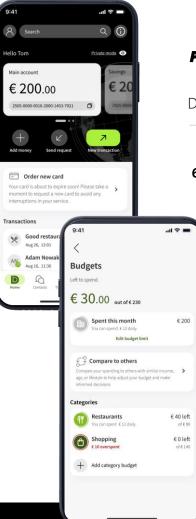
In the near future, AI is expected to play a significant role in advancing this approach, further enhancing personalization by delivering even more customized services and offers. As this trend develops, banks are moving away from generic messaging, focusing on creating a more individualized and user-centric experience.

## Digital champions use the communication potential of banners and pop-ups to provide personalized content

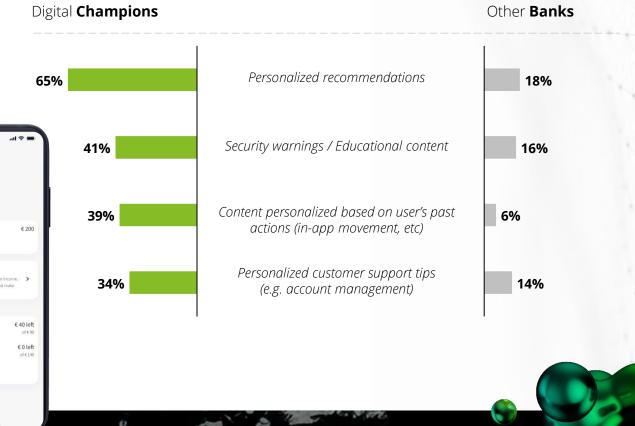
Digital champions offer banners and pop-up messages aimed at **enhancing personal experience** significantly more often than the other banks. Still, the implementation level is relatively low and shows that banks might explore options for enhanced **user behaviour analytic software and functionalities**, which would increase customer's satisfaction levels as well as allow to increase cross-sell opportunities.

#### % of personalized banners and pop-up messages offered by banks<sup>1</sup>





#### Personalized content offered on banners and pop-up messages

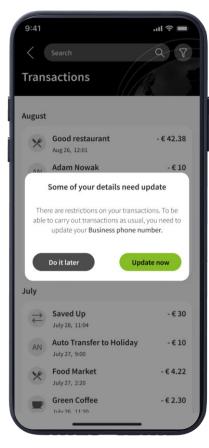


46 | Copyright © 2024 Deloitte Development LLC. All rights reserved.

Note 1. Data for 40 banks classified as Digital champions and 309 other banks which were covered in 2024 edition.

# Personalized messages can cover tips on account management, security warnings or recommendations

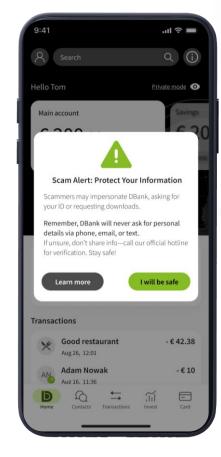
#### PERSONALIZED CUSTOMER SUPPORT TIPS (E.G. ACCOUNT MANAGEMENT)



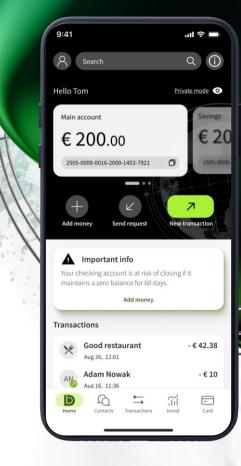
#### PERSONALIZED RECOMMENDATIONS



#### SECURITY WARNINGS / EDUCATIONAL CONTENT



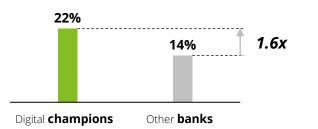
#### PERSONALIZED BASED ON USER'S PAST ACTIONS



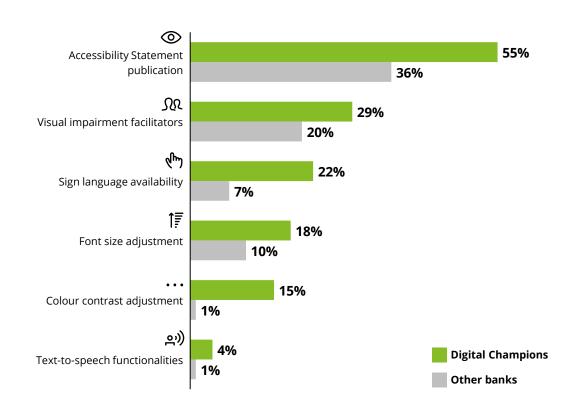
## Digital champions offer some functionalities supporting accessibility, but there is still much room for improvement

Digital Champions offer features designed to aid individuals with impairment 1.6 times more frequently than other banks. However, the overall level of implementation remains low, with accessibility still being an area where banks could do better. Significant improvements not only would ensure compliance with the current and upcoming regulations but would also help banks meet the diverse needs of both the existing and potential customers.

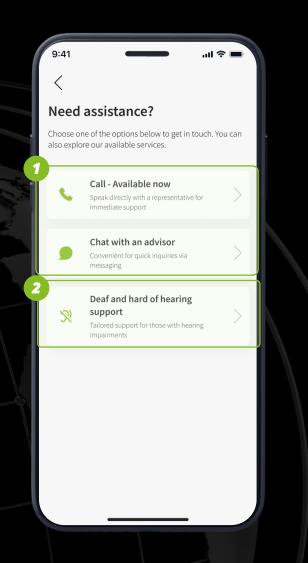
### % accessibility-related functionalities offered by banks<sup>1</sup>



#### % of accessibility functionalities offered by banks<sup>1</sup>



### Inclusive Banking Support



A LEADING EUROPEAN BANK OFFERS USERS EXPANDED SUPPORT AND CONSULTATION OPTIONS, ADDRESSING THE NEEDS OF PEOPLE WITH DISABILITIES

#### DESCRIPTION

#### STANDARD SUPPORT OPTION

Customers can contact the bank through phone or chat to receive quick and qualified assistance from advisors.

#### SUPPORT FOR PEOPLE WITH HEARING IMPAIRMENTS

In addition to standard options, a European traditional bank offers **specialized services for people with hearing impairments**. Through a partnership, users can access **support in sign language via a dedicated platform**.

This innovative feature helps create an inclusive banking environment, ensuring that customers with disabilities have equal access to services.





# We have mapped key user scenarios from 12 top UX global players, identifying best practices and optimal user flows

#### KEY DIGITAL BANKING USER FLOWS, ANALYZED AND REFINED

End-to-end **user scenario** analysis of **12 top UX banks** in different markets was conducted to define optimal experiences and understand context. Best practices were identified for 14 key scenarios (with each step of the customer Journey represented) and refined to create hypothetical optimal user-friendly flows.



#### ALL DO'S & DON'TS IN ONE PLACE

User flows are accompanied by a **playbook** covering **key aspects** to be considered when designing optimal experiences: best practices to implement, bad practices to avoid and all the tips & tricks deemed useful for supporting users throughout their journeys.



We have analysed 14 scenarios covering key aspects of day-today banking

#### We have selected **14** scenarios representative of the mobile digital banking experience.

They cover key interaction patterns and many

of the most important moments of the user journey in the context of day-to-day banking.



The research process also involved examining **out-of-the-box, user-oriented features** that stood out in our comparative analysis of different banking apps and contributed to exceptional user experience.



Based on the insights coming from the analysis of 12 top UX banks, **optimal user flows have been hypothesized** 

or each of the scenario. An example of the first scenario is presented further as **mockup screens**.



## UX insights/highlights

**In addition to qualitative approach, a compact quantitative evaluation of the applications was conducted** and covered the following parameters: Satisfaction, Easiness of Usage, Navigation, Accessibility, Customization, Complexity, System Consistency, Error Rate, Visual Appeal, Support, Uniqueness and NPS score.



out of 12 tested banks were neobanks (fintechs)

4

out of 5 neobanks were rated as the best among the tested sample, taking the first 4 positions. 3 top rated parameters got 10/10 on the NPS scale



out of 7 traditional banks offered users a fully digital approach to banking

#### A COMPREHENSIVE REVIEW OF ALL TESTED APPLICATIONS REVEALED THAT :

- Satisfaction, Easiness of usage, Navigation were consistently rated as the top-performing elements, each scoring above 4 on a 5-point scale. These areas are well-supported by the bank, contributing significantly to a positive user experience.
- However, **Accessibility, Customization, Complexity** received the lowest performance ratings, each scoring below 3. **These aspects are critical and need to be to address** as they directly impact user engagement, inclusivity, and the ability to tailor the application to individual needs. Improvements in these areas will enhance overall usability and ensure the application meets diverse user expectations.



## EXAMPLE SCENARIO WALK-THROUGH



## An example of the scenario – Active Investing

### ACTIVE INVESTING

Highlights and key areas of focus

In the following section, we present **one of 14** scenarios covered in our analysis – **Active investing**.

This scenario highlights the increasing trend towards of active investing. Consumers today are gradually seeking ways to diversify their income streams or find supplementary sources of income, particularly through managing their investment portfolios directly via smartphones.

#### Incorporation of an active investing module into a bank app provides users with convenient access

to real-time investment management, enabling them to diversify their income and make informed decisions on the go. It offers a seamless, low-cost entry into investing by combining personalized insights, educational resources, and comprehensive financial tools in one trusted platform. Such a module enhances financial growth opportunities, improves user engagement and long-term financial planning.

#### 14 KEY SCENARIOS WE FOCUSED ON:

1	Opening a current account
2	Onboarding in the app
3	Logging in to the app
4	Making a domestic payment/transfer
5	Checking account balance & transaction history
6	Tracking expenses
7	Contacting the customer support
8	Applying for a personal loan (e.g. cash loan)
9	Managing your payment card
0	Active investing
1	Opening an insurance product
12	Beyond banking (third-parties services)
13	Other relevant user-oriented solutions and features
4	Closing a current account



# Internal or external? Which environment works best for investment purposes?

Of the 12 banks evaluated, **8 offered active investment services** to their clients.

Banks provided internal environment; Active investing was **available from the bank app** 

Banks provided external environment; Active investing was **reachable from the bank app but provided by an external provider** 

Bank offered Active investing; however, this option was **not accessible via an application or web platform** 

As customer interest in active investing continues to grow, it is crucial for banks to offer services covering this area. Clients can easily find alternative platforms and dedicated apps. Banks categorized as **Challengers are more inclined to expand their offerings to include active investing services.** 

#### BEFORE ENABLING USERS TO START ACTIVE INVESTING IT IS ESSENTIAL TO DECIDE HOW TO PROVIDE THE SERVICE IN THE APPLICATION.

Keeping user in an internal environment ensures better safety options. Keeping active investing in a bank app can additionally speed up the registration process and guarantee consistency of both navigation and language that the user is used to.

Nevertheless, when it comes to active investing it might be
reasonable to cooperate with an external partner, enjoying
market recognition and having dedicated investing tools.
That might be a short cut and a quicker way to offer an active investing module to banks' clients without the need for creating the whole trade environment from scratch.


The choice of the approach should be considered based on bank strategy and plans.



## Action titles in whole section to be added

#### THE "ACTIVE INVESTING" SCENARIO

Active investing models in mobile bank accounts have **gained popularity as more consumers seek to manage their investments directly from their phones. Investing** is becoming more and **more popular as a saving option, additional source of income or a way to diversify income source**.



**SUBSTEPS** 

#### **10.1** *INVESTMENT ACCESS* Trading environment and investment model

**10.2 GETTING STARTED** Educate and drive action

#### **10.3 BECOMING AN INVESTOR**

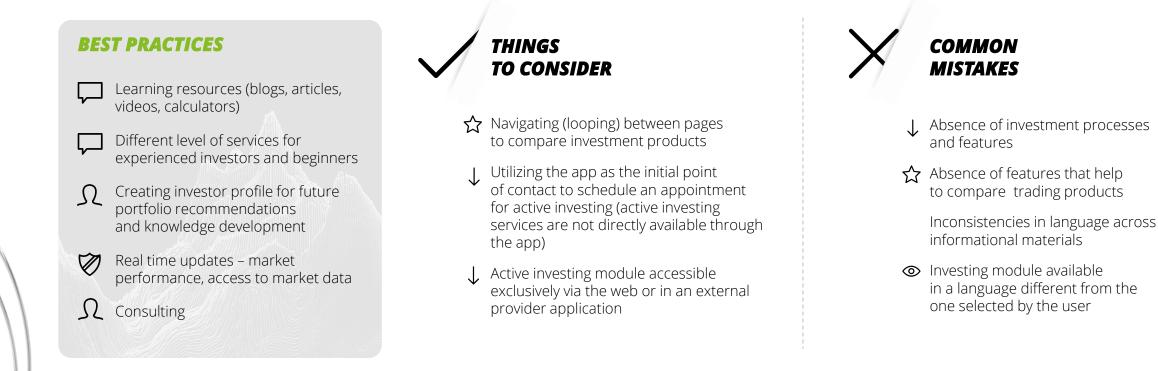
Registration, information and recommendations

#### **10.4** INVESTING

Trading, management, consulting

#### THE "ACTIVE INVESTING" SCENARIO

This scenario outlines the **online investing process, emphasizing each stage of the customer journey**, from gaining knowledge and registration to active participation in investing.



| Lowered drop-off rate Ω Enhanced customer loyalty & trust

🕅 Increased security

Customer engagement 💿 Enhanced brand & retention

perception

☆ Improved User Experience (UX)

58 | Copyright © 2024 Deloitte Development LLC. All rights reserved

#### INVESTMENT ACCESS

**GETTING STARTED** 





Investment dashboard – accessible from the Homepage

#### **EXPLANATION**

S

User can enter the investment section from the bottom navigation bar on the home screen.

#### EXPLANATION

Dashboard

Users can (1) start investing or (2) broaden their investment knowledge (3) look into available products or (4) use the comparison tool.

#### **EXPLANATION**

This module provides a diverse rage of educational content such as articles, analyses, news and videos. The selection of materials is a source of useful information, both for beginners and experienced investors.

#### **EXPLANATION**

Users may compare investing with other money growth options like savings and estimate the possible return.

#### EXPLANATION

((1) User can see a full list of available products and enter each of them to obtain more details.

(2) User can start investing by clicking on the "Get started" button.

### products

Get started

Detailed description of

Green ETF

€ 80.45 Today↑ €0.76 0.95%

m

Key fact

#### **EXPLANATION**

User can check the details of all the available products see the quotes and individual descriptions.

8

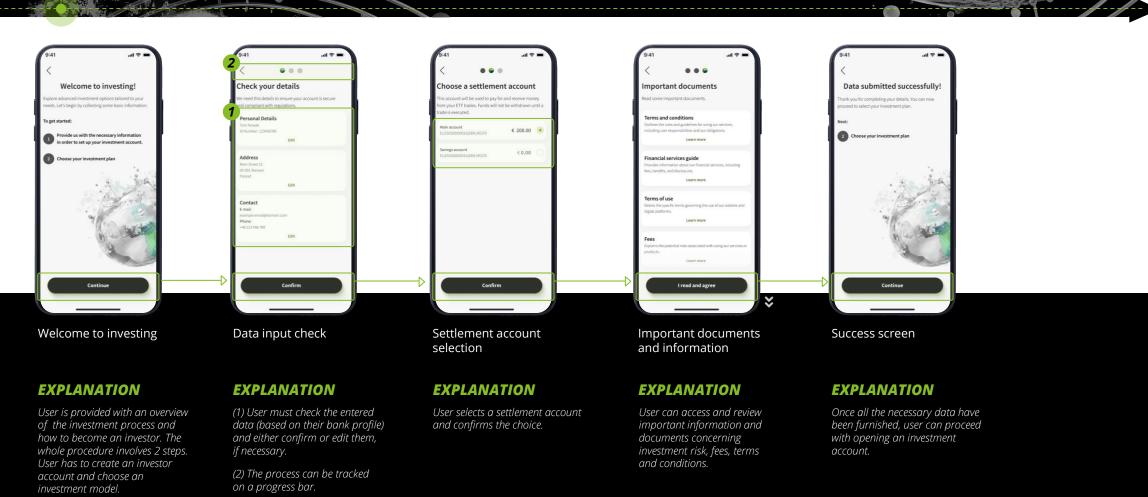
\$ 10.758

4.08

×

Each product page has a call-toaction button which makes it easier to become an investor.

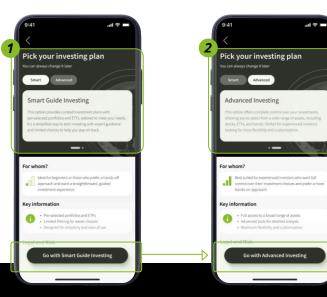
#### **BECOMING AN INVESTOR – ACCOUNT REGISTRATION**



00

67

#### **BECOMING AN INVESTOR – INVESTMENT MODEL SELECTION**



Choosing the investing plan

#### **EXPLANATION**

00

1 PO

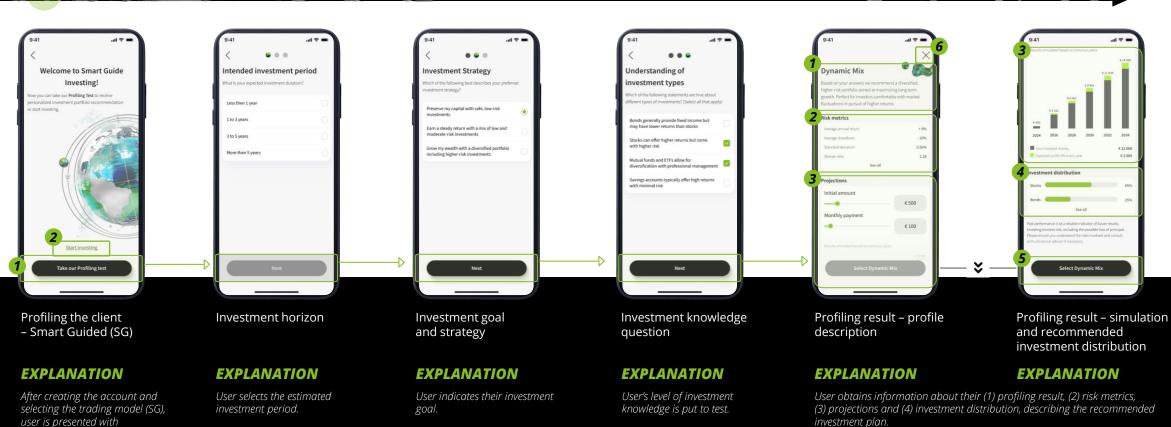
•

User chooses between 2 investment models: (1) Smart Guided – with a limited portfolio, bank recommendations and more automatic solutions (an easy option for those who start investing or do not have time to engage in trading) and (2) Advanced Investing – which provides access to more sophisticated financial instruments with full management control.



### 10. Active Investing – Smart Guided

#### **BECOMING AN INVESTOR – CLIENT PROFILE**



*User can check the details and (5) start trading by choosing the proposed plan (6) or skip the result (the "x" button) and decide on joining the plan later.* 

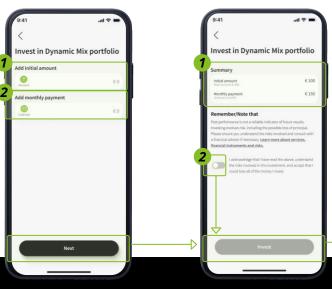
user is presented with a welcome screen and can either (1) launch or (2) skip the process of client profiling. Taking the profile test enables users to receive recommendations and gives insight into their trading approach.

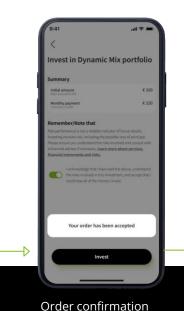
S

## 10. Active Investing – Smart Guided

#### **CHOOSING PORTFOLIO**

#### **PORTFOLIO OVERVIEW AND MANAGEMENT**









Selecting initial and monthly payment amount

#### **EXPLANATION**

1

Once the decision to invest is made, user (1) is asked to set the amount of money they wish to invest. (2) and additionally, can determine the amount of regular monthly payments. Confirmation screen and regulatory information about investments risks

#### **EXPLANATION**

1) User reviews the order. The confirmation is doublechecked.

(2) User receives extra information about investing risks and rules. To proceed, user must confirm to have read the risk notification.

#### EXPLANATION

User gets an order confirmation.

#### Investor profile – **Portfolio** (AFTER FEW DAYS)

#### **EXPLANATION**

On the investment homepage user can (1) track their trading or (2) decide to buy more financial instruments available within a chosen investment model. Additionally, the Portfolio tab redirects user to (3) the upcoming payments; (4) the details of current investments. Trade – available investment products

lue Bank's Bonds

a Alpha bond

B Beta bond

Gamma bond

δ Delta bond

E Epsilon bond

Zeta bond

€ 80.45

€ 98.45

€98.45

€ 98.45

↑ 2.45%

€ 98.45

€98.45

↑ 2.45%

↑ 2.45%

#### EXPLANATION

User can (1) select a given type of a financial instrument; (2) check current quotes; (3) apply filters (e.g. popular, recently viewed); (4) use search option. (5) If needed, user can change or upgrade their investing plan to Advanced Investing.

#### EXPLANATION

Browse

(1) In the "Browse" section, user can find more recommendations and suggestions for financial instruments.

User can contact an advisor from the level of the investor profile (2).

User is presented with

take a profiling test.


start trading.

a welcome screen and can

(2) Optionally the user can

## 10. Active Investing – Advanced Investing

#### **INVESTMENT SELECTING FIRST INVESTMENT PRODUCT – TRADING**



investments. (1) User can start trading or (2) go back and take The profile will be updated once user buys an investment product.

the profiling test.

full list of available products with current quotes and can enter every single one for more details; (3) apply filters; (4) use the search option.

(2) set a price alert for a selected product. The product overview provides detailed insights, including quotes, descriptions, and risks. Users can customize data presentation by applying filters and adjusting the time frame.

the number of shares they would like to buy. Additionally, user can see the buying and selling price of a chosen produc.t

(2) User receives extra information about investing risks and rules. To proceed, user must confirm to have read the risk notification.

## 10. Active Investing – Advanced Investing

products and access the details, if

necessary.

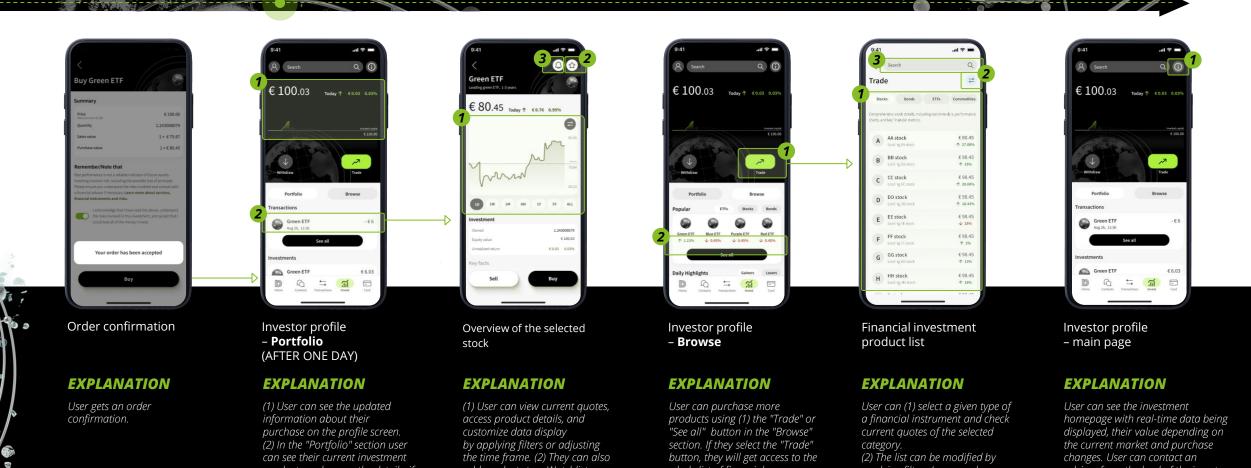
#### **INVESTMENT PRODUCTS OVERVIEW AND MANAGEMENT**

add products to a Watchlist

reaches a specified value.

for monitoring or (3) set price

notifications when an instrument



whole list of financial

"Popular ".

instruments. In the second case

they will be redirected to a list

corresponding to the applied

filter (way of presentation), e.g.

advisor from the level of the investor

profile (1).

applying filters (e.g. popular,

advanced search can be easily

recently viewed) and (3) the

accessed.

## EXAMPLE SCENARIO BEST PRACTICES



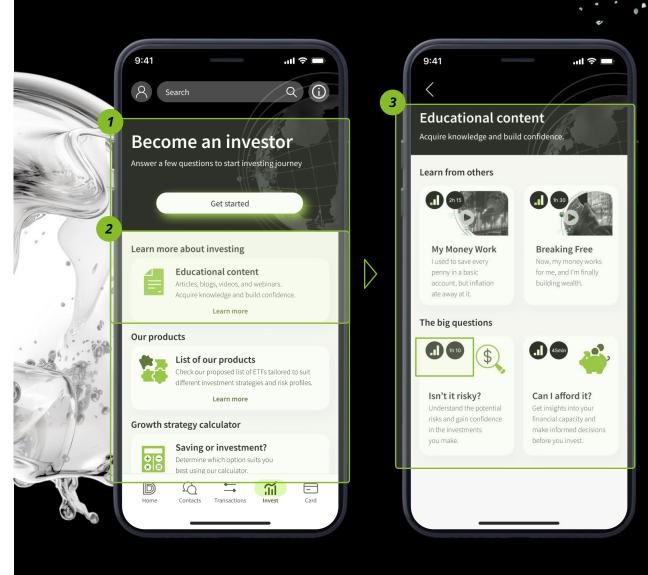
# Take Care of Information and Education

#### DESCRIPTION

**Lead the users** through the process of becoming an investor. **Offer an onboarding-like process or a guided walkthrough experience to assist** users in getting the necessary information, familiarizing them with the platform, its offerings and potential investment models.

Make a **variety of educational resources available**, such as articles, blogs, videos, and webinars. These materials should be designed to help **users acquire knowledge**, **build confidence**, and feel well-informed from the outset.

**Differentiate the content based on the user's level of investment experience** to ensure relevance and engagement.

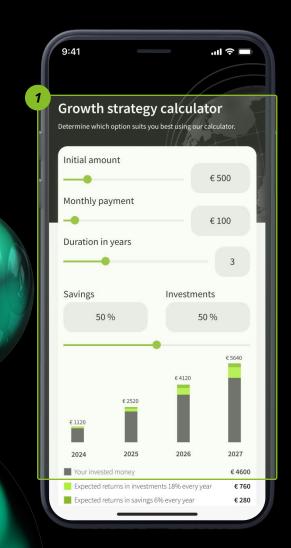


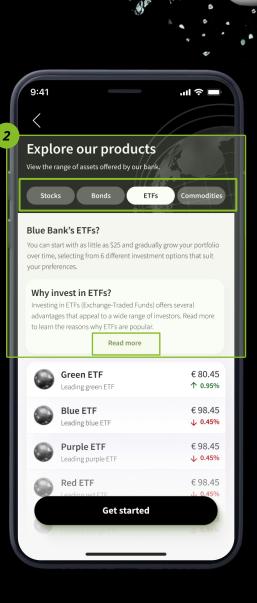
## Ensure Easy Comparison and Estimations

#### DESCRIPTION

In addition to educational information, **provide a comparison tool that would allow users to estimate their return on investment** and show them other money growth options like savings. Ensure that users make informed decisions. To do so, **highlight-the most important comparison indicators,** such as the minimum trade amount, potential returns, and the required investment experience.

- The primary investment goal is to generate **income or grow wealth. Apart form a simple comparison tool**, ensure that **descriptions of investment products are comprehensive**, clearly explaining the nature of all financial instruments.
- It is crucial to provide users with the possibility of easily switching between products for comparison purposes.
- Additionally, provide detailed information on regulatory aspects, associated risks, fees, and tax implications.



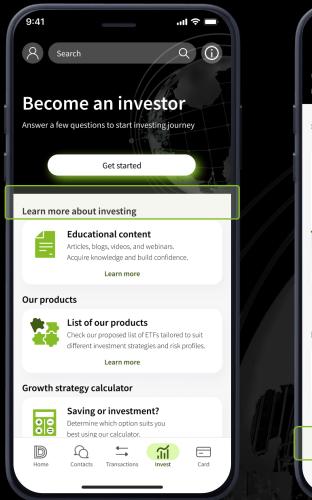


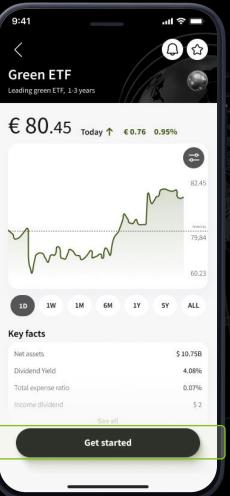
## Call to Action

#### DESCRIPTION

While giving users time and space to familiarize them with investing, the platform, and its offerings, **ensure clear visibility of call-to-action propositions throughout the process.** Let users set off on a journey to become an investor, allow them to adjust their accounts, select investment models, and receive tailored product suggestions.

 The idea behind this approach is to build users' trust and confidence in the investment process. It gives time to gain knowledge and leads to informed decisionmaking. Users are guided through the entire process, are shown how to take the next steps and open an investing account.





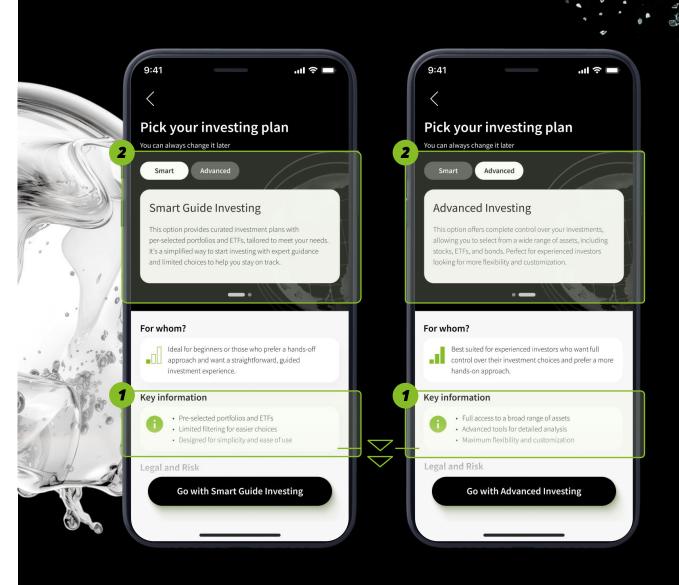
## Provide Investments Models

#### DESCRIPTION

There are two fundamental approaches to adjusting investment models in tested banks.

- The first approach pertains to the complexity of investment products and trading options.
  A bank may provide a solution that focuses on less complex investment products, such as bonds and ETFs.
  However, this approach offers a limited product portfolio. The second model enables access to more sophisticated financial instruments and facilitates broader collaboration between the client and the bank.
- The second approach is focused on investment management. Bank can offer a managed approach that requires minimal investor involvement, limited to setting the preferences, as the bank handles most of the trading activities. In contrast, autonomous investing grants full management control to the user.

It is worth integrating the two approaches by creating a guided offering for beginner clients and a separate one for more experienced and independent clients. A proper and well-designed active investing solution should offer comprehensive approach that addresses the diverse needs of a broad range of users.

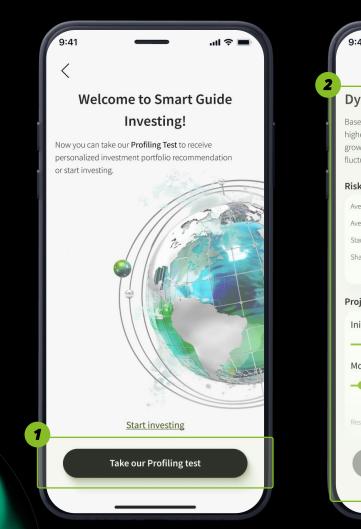


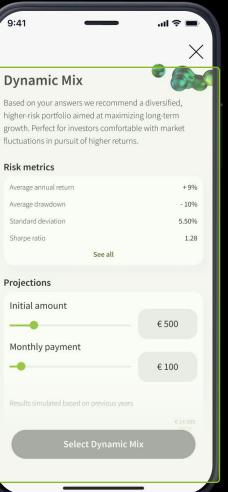
## Develop User's Skills & Knowledge – Create a Profile

#### DESCRIPTION

Create and develop an **investor profile to assist clients** in making informed investment decisions. Assess their investment **knowledge, measure their risk tolerance, and understand their expectations and needs**. Remember to aid less experienced investors.

Based on information included in the profile, you can suggest and recommend suitable investment products and provide useful guidance.





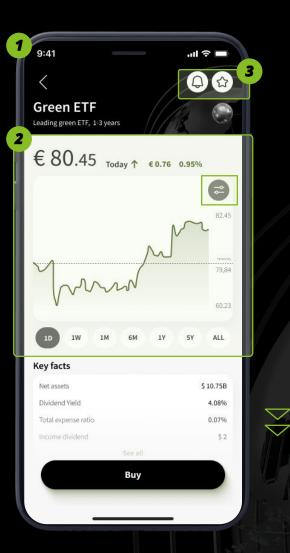
## Offer Detailed Trading Descriptions

#### DESCRIPTION

Provide a comprehensive **overview of potential transactions, including analyst ratings, statistical data, instrument descriptions, financial information, and relevant news**.

Display all quotes and pricing in real-time, with the **option** of applying filters and adjusting timelines for detailed analysis. Ensure real-time data updates while accessing the market data.

**Provide extra tracking**. Let user monitor products by adding them to the **Watchlist** or **setting price notifications**.





The Green ETF focuses on investing in companies committed to environmental sustainability and green technologies. It targets industries and firms making significant strides in reducing their carbon footprint, enhancing energy efficiency, and advancing renewable energy solutions. This fund provides investors with a way to support eco-friendly initiatives while potentially benefiting from growth in the green sector.

#### See all

Past performance is ot a reliable indicator of future results. Investing involves risk, including the possible loss of principal. Please ensure you understand the risks involved and consult

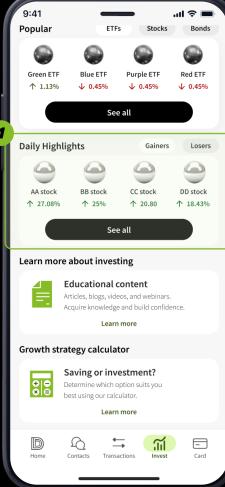


## Track Key Market Movers for Better Comparison

#### DESCRIPTION

It is advised to keep user interested in the market dynamics by tracking daily highlights and latest developments. Being up-to-date will make it easier for investors to compare financial products they consider.



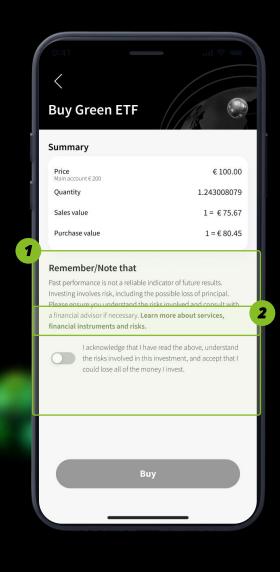


## Remember about the Trading Precaution Principle Before the Purchase

#### DESCRIPTION

Provide clients with additional notice before they purchase financial instruments - expand or let them verify their knowledge.

Ensure they have all the necessary information about a specific trading process and **encourage careful consideration before making any purchase** (services, financial instruments, risks).



## Ensure Easy Investments Management

#### DESCRIPTION

Ensure that order details are always easily accessible to user.

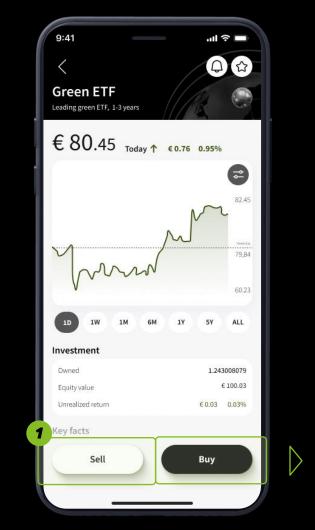


2

1

Enable easy access to the "buy" and "sell" options in the order details.

When selling or repurchasing financial investments, **provide user with accurate pricing details**.



9:41	
<	Market order
Buy Green ETF	
Buy € 80.45	Sell € 75.67
Price	
Account	€0
Quantity	
Owned: 0	+ 0
Buy	

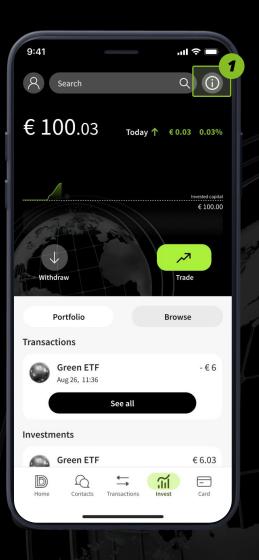
TA.


## Provide Consulting Advice

#### DESCRIPTION

Remember that **support and consulting advice should be easily accessible throughout the process**.

- Offer accessible channels for direct consultation regarding active investing, such as chat, chatbots, or direct communication with consultants.
- For more complex investments, e.g. mutual funds, provide comprehensive professional financial services and advice. Ensure that a team of skilled professionals is available to manage and oversee client's portfolio.











#### DBM 2024 | DESCRIPTION OF THE STUDY

## Digital Banking Maturity is a global accelerator, helping banks respond to change

## Digital Banking Maturity is the **largest** global digital banking study. The

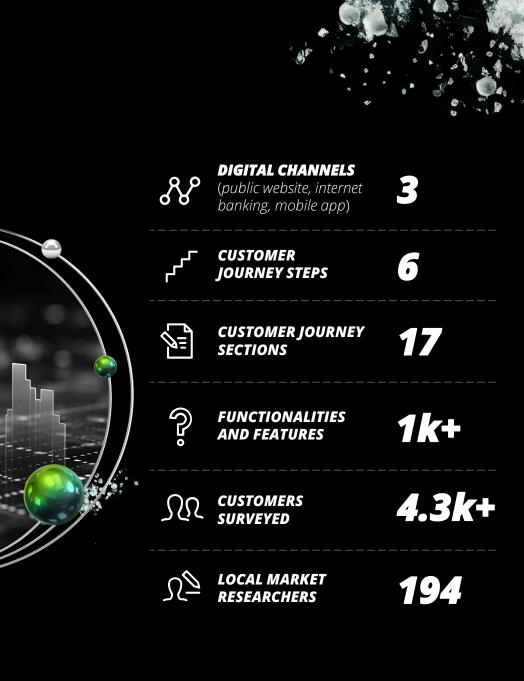
outside-in strategy applied, involving the use of a "mystery shopper" tool to assess retail banks' digital channels, provides a comprehensive maturity overview and can facilitate discussion about future developments. **349** BANKS ASSESSED

The assessment is carried out by Deloitte professionals, providing a unique, **unbiased insight** into digital channels' maturity.

In the 6th edition of the study, Deloitte takes a closer look at banks from **all over the globe** in search of **leading global trends, best practices**, and gaps alike.



MARKETS COVERED



# Three components were taken into account to compare digital maturity between banks and identify best practices



Analysis of **1005 digital** functionalities through 'mystery shopper' approach on real retail current accounts in each bank.

- Assessment of 6 customer journey steps
- Analysis of digitalization of 17 banking products
- Functionalities library with world's leading practices
- Identification of 18 most important banking activities and preferred channels (branch, the internet, mobile)
- Comparison of customer preferences between channels in terms of most common banking activities
- Assessment of 14 selected scenarios reflecting key areas of customer activity at top UX banks from 12 countries
- Identification of best practices and general leading principles in banking apps UX

### Functionalities benchmark

 $\triangleright$ 

 $\triangleright$ 

An exhaustive overview of banks' digital maturity

Customer

needs research

Functionalities benchmarking User Experience

studv

UX Best Practices Identification

Guidelines and insights into UX of digital banking channels

USER EXPERIENCE

**CUSTOMER NEEDS** 

RESEARCH

STUDY

Analysis of general principles and **best practices** of user experience in banking.

Survey-based research,

covering almost 4400

responses from

32 countries.





# Digital Banking Maturity 2024 covered 349 banks from 44 countries, with 12 banks included in additional UX analysis



Our UX research was conducted by **Deloitte consultants in 12 different countries**. We have selected top UX players from all over the world.

DBM 2024 | DESCRIPTION OF THE STUDY

# The 2024 questionnaire analyses **1005 functionalities**, tracking the entire customer journey



Banking channel usage and preferences were assessed based on a customer survey covering nearly 4400 responses

A total of **4395 answers** provided insights into customer preferences on 18 activities mapped with customer journey steps in 3 banking channels.

All activities were linked to 1005 functionalities assessed within the study to identify the current demand pattern.





DBM 2024 | DESCRIPTION OF THE STUDY

## Best UX practices were identified through deep-dive research conducted among selected players

 $\square$ 







First, a multinational team of UX experts and managers selected 12 top UX banks from 12 different countries.

**14 scenarios** were selected for a deep-dive analysis **covering core areas of customer activity** within banking apps.

## **REVIEW OF LOCAL** SOLUTIONS

Local UX experts and researchers went through the selected user scenarios, identifying the **best user-oriented solutions, general principles** that characterize good UX, as well as **areas for improvement** in each bank.




## ASSESSMENT

Results collected from individual banks and countries were assessed to identify solutions, approaches and features as well as to derive **key trends, areas of focus** and **overarching rules** shaping the UX of banking apps.



## **SYNTHESIS**

Based on the results of our analysis, the team has developed a **playbook with best practices and guidelines for banking app UX**, as well as created flows with a hypothesis for the **optimal solution for each analysed scenario.** 





## CONTACTS





DBM 2024 | CONTACTS

## Will you drive the change or be driven by it?

If you want to learn more, please get in touch with our team or your local representatives and ask about a dedicated workshop.

### FEEL FREE TO REACH US FOR MORE INFORMATION:





TAMAS

SCHENK



**JUSTYNA WOŹNIAKOWSKA** Manager

jwozniakowska@deloitteCE.com

AGNIESZKA

WARZYBOK

awarzybok@deloitteCE.com

Manager



**LEVENTE TÓTH** Manager

letoth@deloitteCE.com

**WIESŁAW KOTECKI** Partner

wkotecki@deloitteCE.com



dbmaturity@deloitte.com



85 | Copyright © 2024 Deloitte Development LLC. All rights reserved.

Contact the local representatives directly to learn more about the study and results for your country



dbmaturity@deloitte.com

<u>Website</u>





**Meredith Wheelhouse** Partner <u>mwheelhouse@deloitte.com.au</u>

Percival Christie Partner <u>cpercival@deloitte.com.au</u>



Arınc Atak Director ariatak@deloitte.az



Cédric Deleuze Partner cdeleuze@deloitte.com

Kasper Peters Partner kapeters@deloitte.com

Yannick Putzeys Senior Manager yputzeys@deloitte.com



Zerina Pacariz Manager zpacariz@deloittece.com



Sandra Emy Tokutake Director stokutake@deloitte.com



**Dimitar Popov** Partner <u>dpopov@deloittece.com</u>



Sergio Dubo Fuentes Partner sdubof@deloitte.com



Lan Filipic Director Ifilipic@deloittece.com



Pavel Siska Partner psiska@deloittece.com

Kamil Olszynski Partner kolszynski@deloittece.com

Ivo Apetauer Senior Manager iapetauer@deloittece.com



Julien Maldonato Partner jmaldonato@deloitte.fr

Contact the local representatives directly to learn more about the study and results for your country



dbmaturity@deloitte.com

<u>Website</u>



**GERMANY** 

**Juergen Lademann** Partner jlademann@deloitte.de



**Katerina Glava** Partner <u>kglava@deloitte.gr</u>

**George Gialitakis** Director ggialitakis@deloitte.gr



Tamas Schenk Partner tschenk@deloittece.com



Suchintan Chatterjee Partner suchintanc@deloitte.com

IRELAND

**Graham Kinsella** Director gkinsella@deloitte.ie

## ITALY

Manuel Pincetti Senior Partner mpincetti@deloitte.it

**Gianmaria Trapassi** Senior Partner <u>gtrapassi@deloitte.it</u>

**Gabriele Falcone** Director gfalcone@deloitte.it

**Giovanni Fontanini** Director <u>gfontanini@deloitte.it</u>



Pascal Martino Partner pamartino@deloitte.lu

François Bade Partner fbade@deloitte.lu



Thomas Rotte Manager throtte@deloitte.nl

### **NIGERIA**

**Bernard Orji** Partner Core Business Operations Leader <u>borji@deloitte.com.ng</u>

**Uyi Izekor** Partner & Financial Services Industry Leader <u>uizekor@deloitte.com.ng</u>

Contact the local representatives directly to learn more about the study and results for your country



dbmaturity@deloitte.com

<u>Website</u>

MIDDLE EAST: THE KINGDOM OF SAUDI ARABIA, QATAR, UNITED ARAB EMIRATES

Rushdi Duqah DME FSI Leader rdugh@deloitte.com

Patrycja Oselkowska Partner paoselkowska@deloitte.com

Francesco Sarti DME FSI Consulting Leader fsarti@deloitte.com

**Divjot Anand** Senior Manager <u>divanand@deloitte.com</u>

#### 

#### NORDICS: DENMARK, FINLAND, NORWAY, SWEDEN

Mårten Sellgren Partner msellgren@deloitte.se

**Kjetil Johan Olmheim** Partner <u>kolmheim@deloitte.no</u>

Bent Ove Jorgensen Partner benjorgensen@deloitte.no

**Mikko Helin** Partner <u>mikko.helin@deloitte.fi</u>

**Joachim A. Furst** Partner ofurst@deloitte.dk

Nathalie Ramsbjer Director nramsbjer@deloitte.se

Tommi Mäenpää Director tommi.maenpaa@deloitte.fi



Wieslaw Kotecki Partner wkotecki@deloittece.com

**Tomasz Tarasiuk** Partner <u>ttarasiuk@deloittece.com</u>



**João Matias Ferreira** Associate Partner joaomferreira@deloitte.pt

**Gustavo Carvalho Romao** Senior Manager <u>gromao@deloitte.pt</u>



Andrei Paraschiv Partner anparaschiv@deloittece.com

Contact the local representatives directly to learn more about the study and results for your country



dbmaturity@deloitte.com

<u>Website</u>





**Nemanja Vujic** Senior Manager nvujic@deloittece.com



#### SINGAPORE, INDONESIA, VIETNAM AND THAILAND

Alex Douglas-Jones Partner aldouglasjones@deloitte.com



Lan Filipic Director Ifilipic@deloittece.com



Veronica Hraskova Director vhraskova@deloittece.com



#### SPANISH LATAM: ARGENTINA, COLOMBIA, MEXICO

Pablo Pequeño Partner ppequeno@deloitte.com

Pablo Peso Partner ppeso@deloitte.com

Mario Valadez Partner mavaladez@deloittemx.com



**Cyrill Kiefer** Partner <u>cykiefer@deloitte.ch</u>

### TURKEY

Özlem Yanmaz Partner oyanmaz@deloitte.com

**Cüneyt Kırlar** Partner <u>ckirlar@deloitte.com</u>



**Jonathan Gray** Partner jonagray@deloitte.co.uk

**Lisa Branson** Partner <u>Ibranson@deloitte.co.uk</u>

Edward J Matheson Senior Manager edmatheson@deloitte.co.uk



**Igor Chernenko** Director <u>ichernenko@deloittece.com</u>


**Igor Durytskyi** Director idurytsky@deloittece.com



Nick Cowell Principal nicowell@deloitte.com

Nick Scales Senior Manager nscales@deloitte.com

## ACKNOWLEDGMENTS



The Deloitte Digital Banking Maturity leadership and authors wish to thank to the Project Team, Country Managers, Local Researchers and other Deloitte, Monitor Deloitte and Deloitte Digital professionals from all over the world for enabling/doing the mystery shopping and driving all related activities.

#### CORE PROJECT TEAM



WIKTORIA TRYBUCHOWICZ



MARIA WOŁOSZYN



ZHENYA IVANOVA



KONRAD GŁUCHOWSKI



NATALIA HORDIICHUK



MICHALINA BIZON



MIKOŁAJ ROSTKOWSKI



ANNA MACRAE

## **Deloitte.** Digital

#### © 2024. For information, contact Deloitte Central Europe

This communication contains general information only, and none of Deloitte Touche Tohmatsu Limited ("DTTL"), its global network of member firms or their related entities (collectively, the "Deloitte organization") is, by means of this communication, rendering professional advice or services. Before making any decision or taking any action that may affect your finances or your business, you should consult a qualified professional adviser.

No representations, warranties or undertakings (express or implied) are given as to the accuracy or completeness of the information in this communication, and none of DTTL, its member firms, related entities, employees or agents shall be liable or responsible for any loss or damage whatsoever arising directly or indirectly in connection with any person relying on this communication. DTTL and each of its member firms, and their related entities, are legally separate and independent entities.