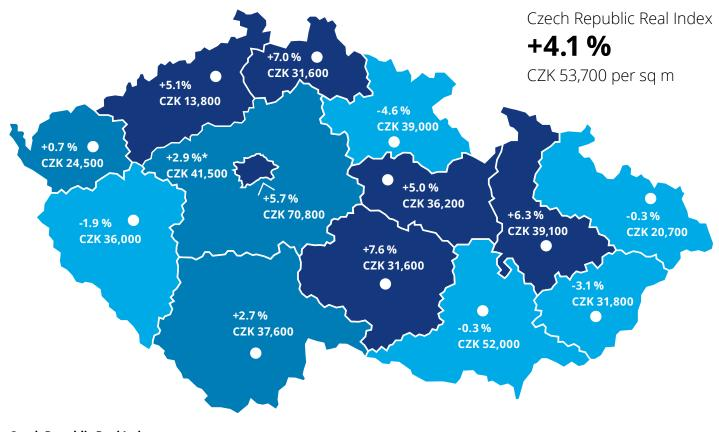
Deloitte.

Deloitte Real Index Q4 2017

Actual prices of apartments sold in the CR



Czech Republic Real Index

represents the change in the average price percentage denoting the apartments sold in the regional capitals compared to the previous period (Q3 2017).

Price per sq m in the reviewed quarter for the sales completed in the regionals capitals.

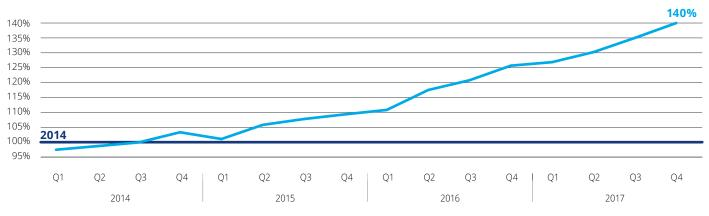
The data concerns the sales of apartments incorporated in the land registry in the form of purchase contracts.

* Average for the towns of Benešov, Beroun, Kladno and Mladá Boleslav and the districts of Prague-East and Prague-West.



0 % - 5 %

5 % <



Realised sales price

— Average realised sales price for the whole of 2014 = 100 % All the prices include VAT.

Development of the actual apartment sales prices index in Prague and regional capitals

Average price, aggregate transaction volume and the number of sales in the reviewed period Q4 2017 per segment in Prague and regional capitals



Development projects CZK 63,000 per sq mCZK 12.5 billion
2,948 sales (of which
2,178 first sales)

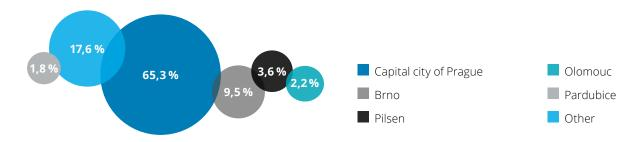


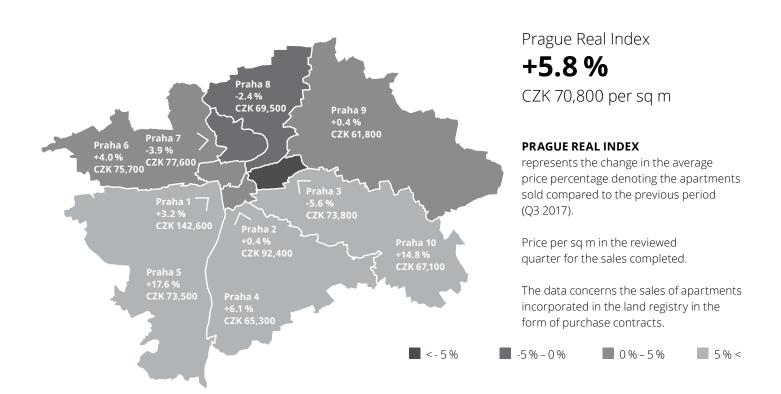
Brick houses CZK 53,600 per sq mCZK 6.4 billion
1,902 sales



Prefab. apartment buildings CZK 41,700 per sq m CZK 5.3 billion 2,274 sales

Structure of the apartment sales volume in Q4 2017





Average price, aggregate transaction volume and the number of sales in the reviewed period Q4 2017 per segment in Prague



Development projects CZK 72,000 per sq m (first sales 69,900 per sq m re-sales 79,000 per sq m)

CZK 9.4 billion 1,913 sales (of which 1,416 first sales)



Brick houses CZK 77,200 per sq mCZK 3.9 billion
795 sales



Prefab. apartment buildings CZK 59,500 per sq m CZK 2.4 billion 740 sales