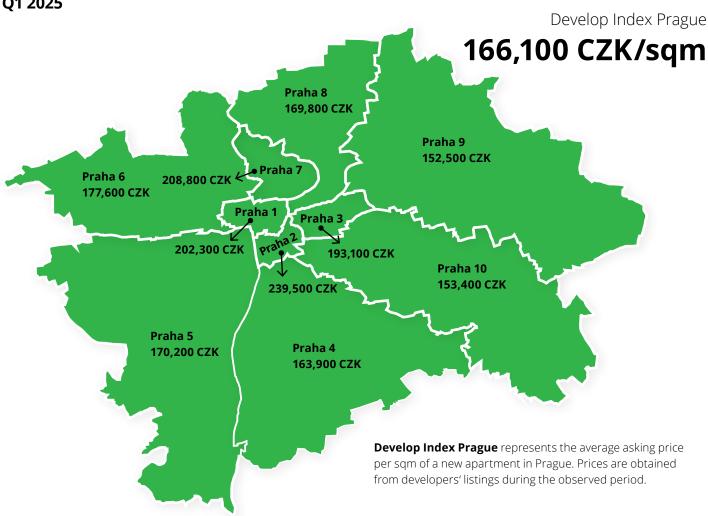
Deloitte.

Deloitte Develop Index*

Asking prices of new apartments in Prague q1 2025



Developer's current offering during the monitored period

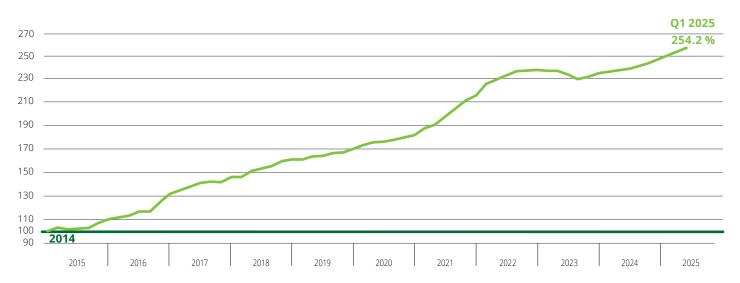


^{*} Deloitte Develop Index Q1 2025 is based on a different data source than previous releases.

Breakdown of apartment offerings by layout during the monitored period

Layout	Number of apartments	Average price per sqm (CZK)	Average area (sqm)	Sum of asking prices (CZK milion)
1+	1,631	177,000	35.3	9,226
2+	3,089	161,400	55.8	25,265
3+	1,644	163,000	81.6	20,171
4+	584	168,300	114.1	9,802
5+ and more	91	178,700	159.8	2,178
Total	7,039	166,100	63.2	66,642

Development of average asking prices of available apartments in Prague

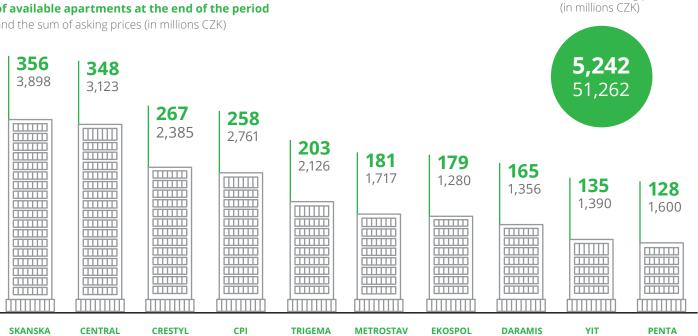


Asking prices of available units

Average asking price of available units on the market (average of 2014 = 100%)

Top 10 developers by current supply of available apartments at the end of the period

and the sum of asking prices (in millions CZK)



GROUP

Total offer of available apartments at the end of the period

and the sum of asking prices