Deloitte.



Deloitte Global 2022 Gen Z and Millennial Survey

Country profile: New Zealand

Methodology and global key messages



Our methodology:

The 2022 Gen Z and Millennial Survey solicited the views of 14,808 Gen Zs and 8,412 millennials (23,220 respondents in total), from 46 countries across North America, Latin America, Western Europe, Eastern Europe, the Middle East, Africa and Asia Pacific.

Fieldwork was completed between 24 November 2021 and 4 January 2022.

As defined in the study, Gen Z respondents were born between January 1995 and December 2003, and millennial respondents were born between January 1983 and December 1994.

Key global findings:

Gen Zs and millennials feel deeply concerned about the state of the world and their own futures. They are reassessing their priorities in the wake of ongoing crises, and actively trying to balance the challenges of their everyday lives with their desire to drive societal change.



Cost of living is the top concern among Gen Zs and millennials. Many live paycheck to paycheck and are not confident they will be able to retire comfortably. To make ends meet, more than four in 10 Gen Zs and a third of millennials have a part- or full-time side job, in addition to their primary job. At a broader societal level, Gen Zs and millennials are deeply concerned about wealth inequality and not optimistic that the economic situations in their countries will improve.



The Great Resignation signals a breaking point in response to ongoing dissatisfaction, increasing distrust in business, and shocking events, like the pandemic, that have made many reassess what's important to them. Employers now have a need, and an opportunity, to drive the sustained workplace changes that Gen Zs and millennials have long been asking for. Compensation, better work/life balance, and more learning and development opportunities are at the top of the list.



Flexible work is a priority. The majority of Gen Zs (75%) and millennials (77%) prefer hybrid work or to work remotely, but less than half currently have the option to do so. They value flexible work because it helps them save money, frees up time to do other things they care about, and allows them to spend more time with family. However, employers have work to do to ensure that hybrid/flexible work arrangements are equitable.



Gen Zs and millennials believe that the world is at a tipping point in responding to climate change. Almost all of Gen Zs and millennials (90%) are making efforts to reduce their personal environmental impact. Near term, their actions are focused on small everyday actions; longer term, they see themselves increasing their civic engagement and bringing sustainability into their large purchases, even if they may cost more upfront. They are also pushing their employers to take action against climate change. However, only 18% of Gen Zs and 16% of millennials believe employers are strongly committed. They are even less optimistic about their governments' commitment to drive change.



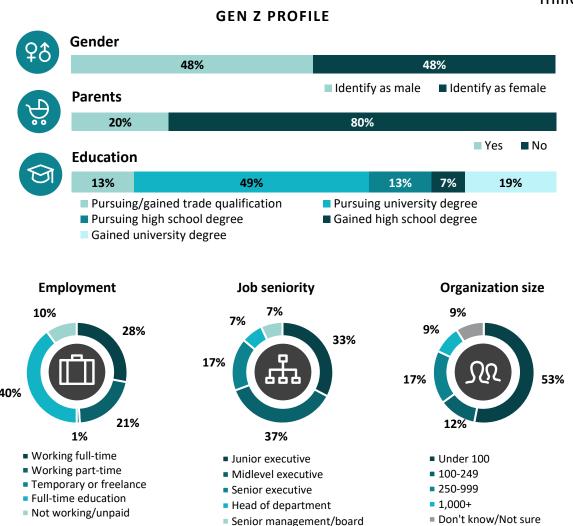
Stress and burnout levels are high. Nearly half of Gen Zs say they feel stressed all or most of the time. Millennial stress levels are also high but are down slightly from last year. Meanwhile, more than half of all respondents say they feel burned out from the pressure of their workloads. Employers are seen to be making an effort to address workplace mental health issues — more than half of respondents say their employer is more focused on workplace well-being and mental health since the start of the pandemic. However, many do not believe the increased focus has resulted in any meaningful impact on employees.

The following deck examines how **New Zealand's Gen Zs and millennials** stand out from their global counterparts on these key themes.

Country profile: New Zealand



500 total respondents in New Zealand: **300** Gen Zs and **200** millennials



MILLENNIAL PROFILE Gender 50% 50% Identify as male ■ Identify as female **Parents** 47% 53% Yes **Education** প্র 20% 14% 10% 56% Pursuing/gained trade qualification ■ Pursuing university degree ■ Gained high school degree ■ Gained university degree **Employment** Job seniority **Organization size** 5% 12% 11% 20% 12% 28% 45%

35%

16%

6%

Don't know/Not sure

■ Under 100

100-249

250-999

1.000+

21%

Junior executive

Senior executive

Midlevel executive

Head of department

Senior management/board

70%

■ Working full-time

■ Working part-time

Full-time education

Not working/unpaid

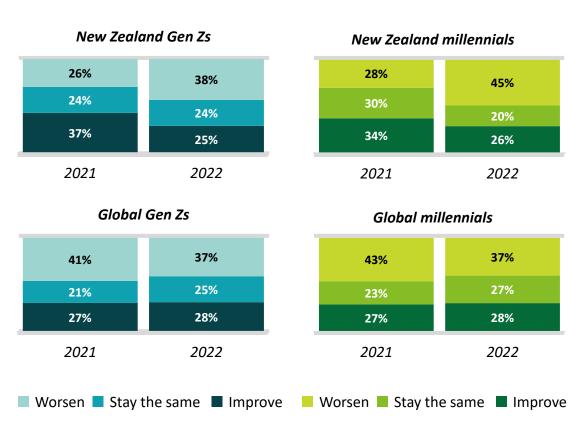
Temporary or freelance

Economic and political outlook



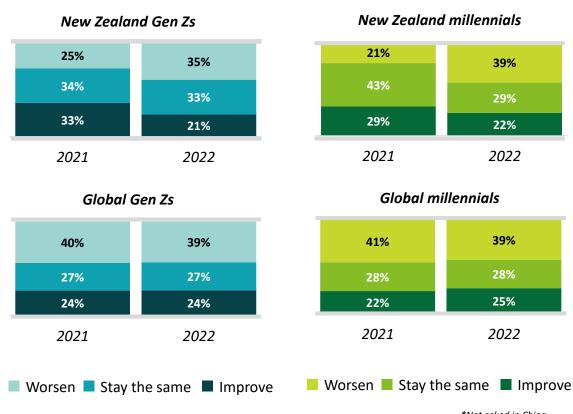


How they expect the overall economic situation in their country will change over the next 12 months:





How they expect the overall sociopolitical situation in their country will change over the next 12 months:*



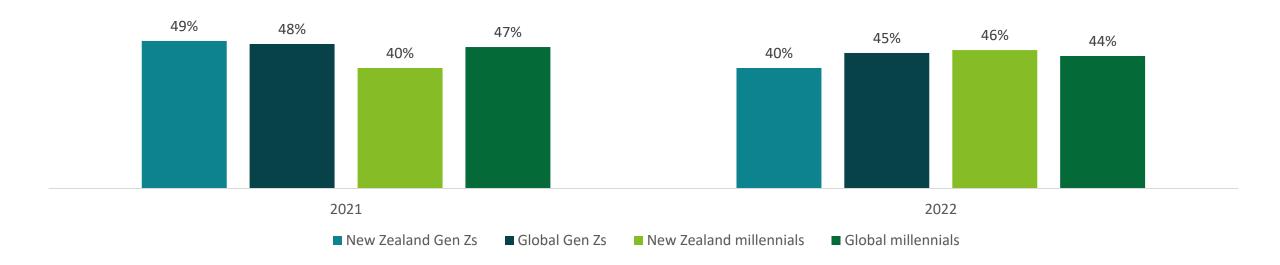
*Not asked in China

View of business' societal impact





Percentage of respondents who think businesses have a very/fairly positive impact on society:

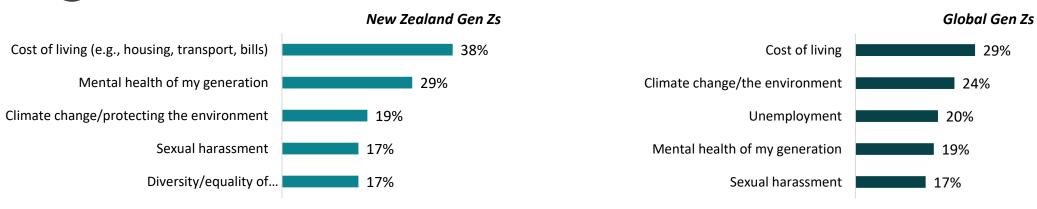


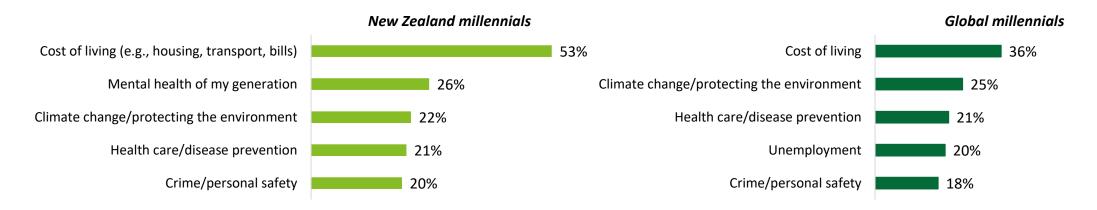
Top concerns





Top five issues of greatest concern:





Financial concerns and the prevalence of side jobs





Those who strongly/tend to agree with the following statements:

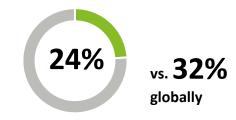


New Zealand Gen Zs ■ Global Gen Zs ■ New Zealand millennials ■ Global millennials

直

Many are taking on side jobs. Those who have taken on either a part- or full-time paying job in addition to their primary job:





New Zealand Gen Zs

New Zealand millennials

Top side jobs held in New Zealand*: insufficient millennials base



Working in a restaurant or retail store (30% of Gen Zs)



Child/pet care (25% of Gen Zs)



Consulting/running your own business (17% of Gen Zs)



Social media influencer (14% of Gen Zs)



Working for a not-for-profit organisation (14% of Gen Zs)

*Caution, small base Gen Z (42) and millennials (26)

Job Loyalty





Those who would like to stay in their jobs beyond five years or leave within two:

New Zealand Gen Zs

2021 2022 Stay beyond 18% 5 years Leave within 56% 2 years

New Zealand millennials

	2021	2022
Stay beyond 5 years	29%	27 %
Leave within 2 years	38%	29%

Among the respondents who would like to leave their jobs within two years, the following would do so without another job lined up*:



New Zealand Gen Zs



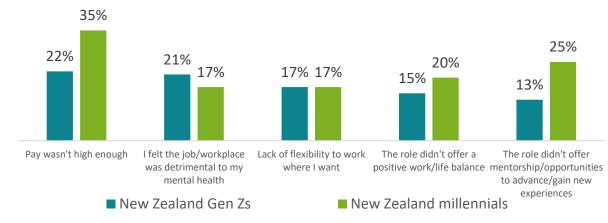
New Zealand millennials

*Caution, small base millennials (44)

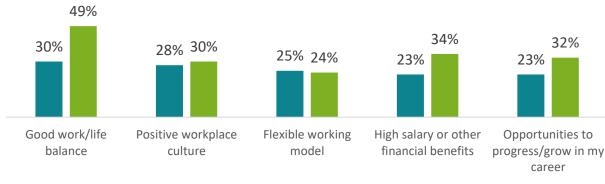
**Caution, small base Gen Z (47) and millennials (40)



Top reasons Gen Zs and millennials left their organizations**:



Top reasons Gen Zs and millennials choose to work for an organization:

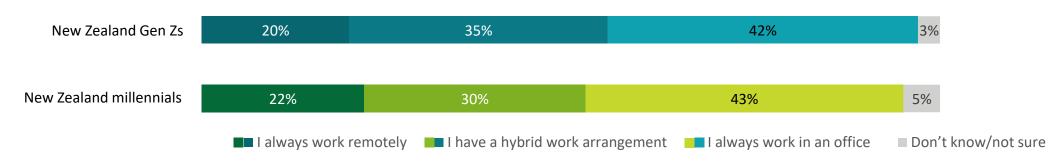


Growing demand for hybrid work arrangements



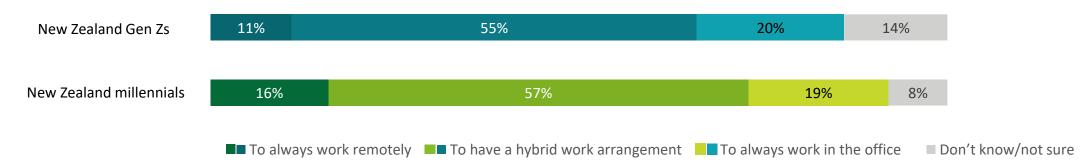


Current working patterns:



\Rightarrow

Preferred working patterns:



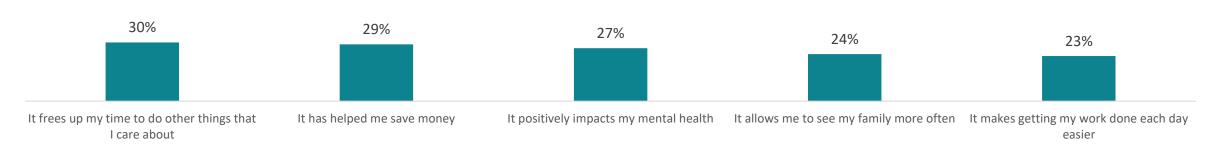
^{*}As defined here, hybrid work arrangements include any combination of remote and in-office work, whether it be splitting time 50/50, working mostly remotely with occasional office time, or vice versa.

The impact of remote work



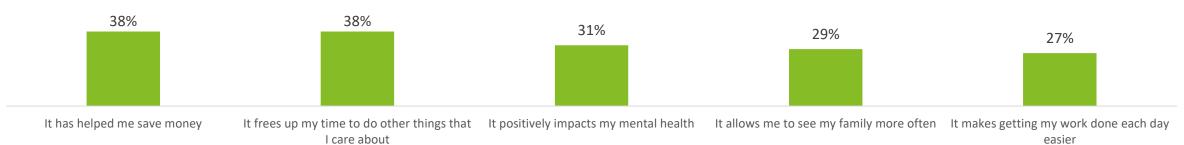


Top 5 impacts of remote work for Gen Zs in New Zealand:





Top 5 impacts of remote work for millennials in New Zealand:



Gen Zs and millennials see flexible work as an opportunity

to improve work/life balance





If Gen Zs in New Zealand were in charge, they'd prioritize the following initiatives to improve work/life balance:





If millennials in New Zealand were in charge, they'd prioritize the following initiatives to improve work/life balance:

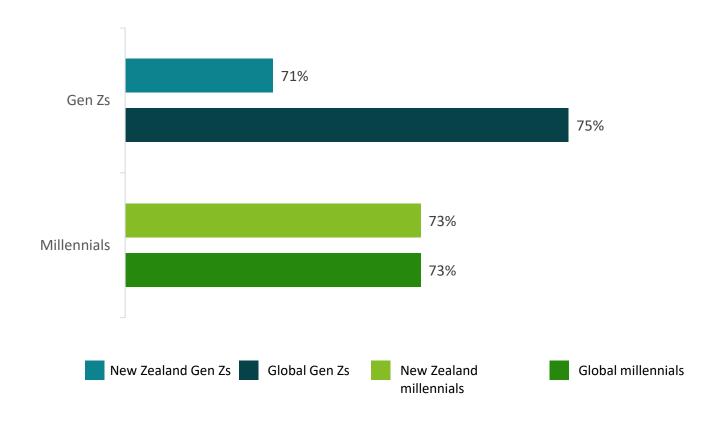


Environment: Uncertain future



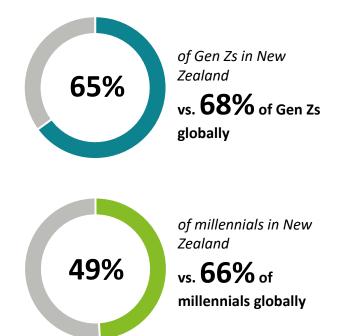


The world is at a tipping point when responding to climate change, and the future can go either way (strongly agree or tend to agree):





Those who have been personally impacted by at least one severe weather event in the last 12 months:

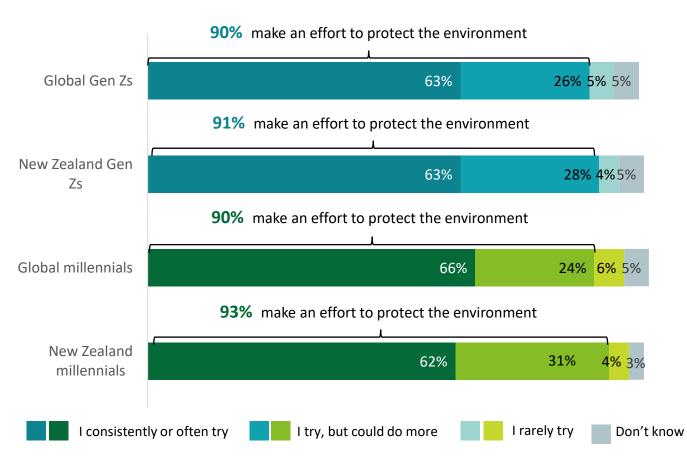


Environment: Commitment to act



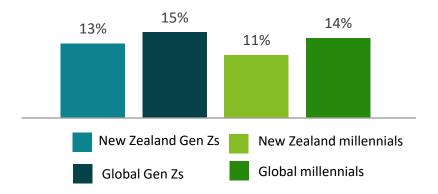


Those who try to minimize their personal impact on the environment:



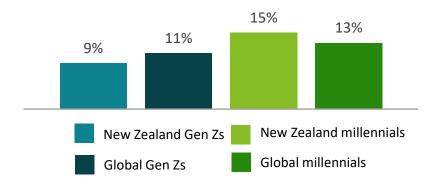


Those who strongly agree that large companies are taking substantive/tangible actions to combat climate change:





Those who believe their national government is highly committed to combatting climate change:

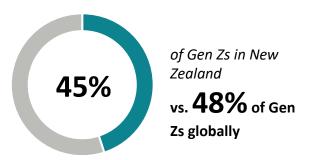


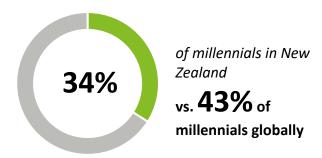
Environment: What they'd like their employers to do





Percentage who strongly/tend to agree that they and their colleagues have put pressure on their employer to take action on climate change:







Ranking of where employed Gen Zs and millennials in New Zealand feel their organizations should invest more resources to help combat climate change:



Providing training for employees on how they can make a positive impact on the environment in everyday activities (14% of Gen Zs and 18% of millennials)



Reduce business travel (14% of Gen Zs and 10% of millennials)



Providing employees incentives to make better environmental choices (13% of Gen Zs and 12% of millennials)



Sustainability-orientated employee benefits (12% of Gen Zs and 8% of millennials)



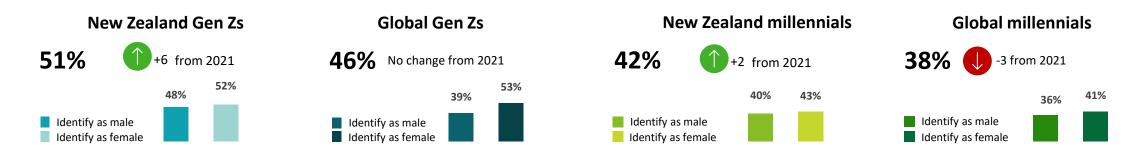
Ban on single-use plastic products at work/office locations (11% of Gen Zs and 16% of millennials)

Stress levels are high, particularly among Gen Zs



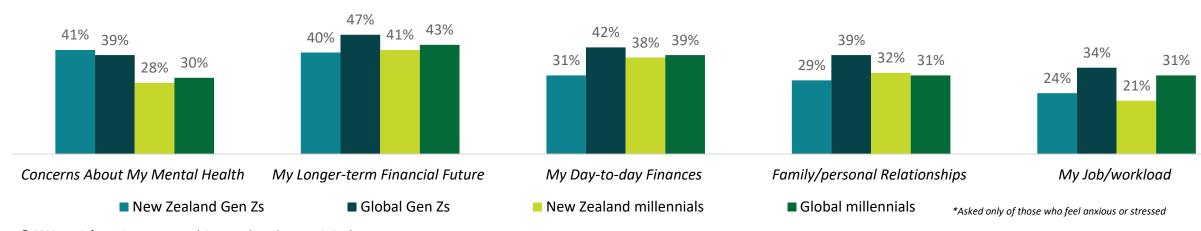


Percentage of respondents who say they feel anxious or stressed all or most of the time:





Percentage of respondents who say the following contribute a lot to their feelings of anxiety or stress:*

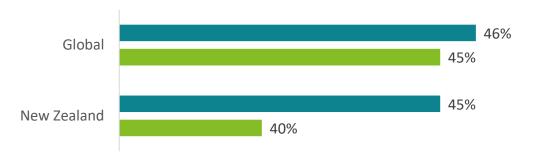


Burnout and efforts to improve workplace mental health

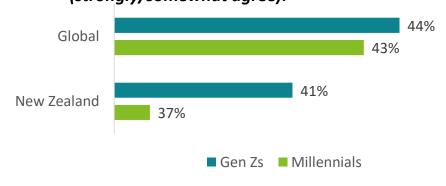




Percentage who feel burned out due to the intensity/demands of their workloads (strongly/somewhat agree):

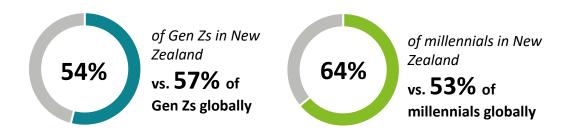


Percentage who said many people have recently left their organization due to the pressure of their workloads (strongly/somewhat agree):



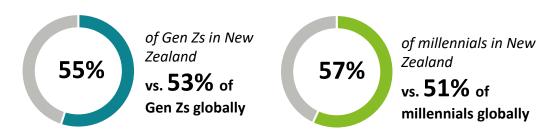


Percentage who agree that workplace well-being and mental health has become more of a focus for their employer since the start of the pandemic (Strongly/somewhat agree):





Percentage who agree that their organization now talks more about mental health, but it has not resulted in any meaningful impact on employees (Strongly/somewhat agree):



The workplace mental health stigma remains





Percentage who would not feel comfortable speaking openly with their direct manager about feeling stressed or anxious, or about other mental health challenges:



of Gen Zs in New Zealand



of millennials in New Zealand



Percentage who have taken time off work due to feelings of stress or anxiety:



of Gen Zs in New Zealand

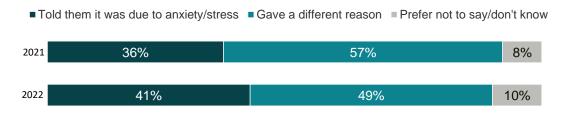


of millennials in New Zealand

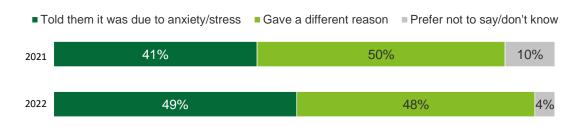


Among those who took time off work due to stress or anxiety, they gave their employers the following reason for their absence:

New Zealand Gen Zs



New Zealand millennials



Millz Mood Monitor



The Millz Mood Monitor gauges the mood of respondents and provides an annual snapshot of Gen Zs' and millennials' optimism that the world and their places in it will improve.

*Scores are based on responses to questions on the following five topics and are aggregated to create a measure between zero (absolute pessimism) and a hundred (complete optimism).

,				,	, , , , , , , , , , , , , , , , , , , ,
Economic situation	Sociopolitical situatio	n Personal fina	ncial situation	Environment	Impact of business on wider society
O Nothing positive at all			50 e making progress		100 Everything is positive
GEN ZS:					
Gen Zs in New Zealand: 33 -10 pts.	Identify as female:	Identify as male:	Gen Zs globally: ———— No change	36 33	Identify as male: 40
MILLENNIALS:	Idontify or formula.	Idontify on mole.		lden	tify as female: Identify as male:
Millennials in	Identify as female:	Identify as male:	Millennials	32	

_3 pts.

New Zealand:

36

31

globally:

+1 pts.

35

Deloitte.

Deloitte refers to one or more of Deloitte Touche Tohmatsu Limited ("DTTL"), its global network of member firms, and their related entities (collectively, the "Deloitte organization"). DTTL (also referred to as "Deloitte Global") and each of its member firms and related entities are legally separate and independent entities, which cannot obligate or bind each other in respect of third parties. DTTL and each DTTL member firm and related entity is liable only for its own acts and omissions, and not those of each other. DTTL does not provide services to clients. Please see www.deloitte.com/about to learn more.

This communication contains general information only, and none of Deloitte Touche Tohmatsu Limited ("DTTL"), its global network of member firms or their related entities (collectively, the "Deloitte organization") is, by means of this communication, rendering professional advice or services. Before making any decision or taking any action that may affect your finances or your business, you should consult a qualified professional adviser.

No representations, warranties or undertakings (express or implied) are given as to the accuracy or completeness of the information in this communication, and none of DTTL, its member firms, related entities, personnel or agents shall be liable or responsible for any loss or damage whatsoever arising directly or indirectly in connection with any person relying on this communication. DTTL and each of its member firms, and their related entities, are legally separate and independent entities.

© 2022. For information, contact Deloitte Touche Tohmatsu Limited.