Deloitte.



The State of the Deal and Deloitte Queensland Index

September 2021 - Quarterly Insight



Contents

Executive Summary	1
Queensland Economic Update	3
The Deloitte Queensland Index Q3 2021	4
Top Performers	7
Contacts	9
Sources	1(



Executive Summary

The success of Queensland's swift health response in managing the ongoing threat of COVID-19 has continued to support the strong recovery of QLD listed companies and M&A activity, with the Deloitte Queensland Index surging to \$135.2b at 30 September 2021, the highest month-end market capitalisation on record for the State.

Deloitte Queensland Index return in Q3 2021

15.3%

12.4% in Q2 2021

S&P/ASX All Ordinaries return in Q3 2021

0.6%

8.1% in Q2 2021

Companies in the Deloitte QLD Index

178 at 30 September 2021

179 at 30 June 2021

Since 30 June 2021

111 companies increased market capitalisation (62%)

56 companies decreased market capitalisation (31%)

8 no movement (4%)

4 delistings (2%)

3 new listings (2%)

Marketing capitalisation as at Sep-21

\$135.2b

\$18.5b as at Sep-02

\$116.1b as at Jun-21

Announced QLD M&A Transaction in Q3 2021

81

97 in Q2 2021

Disclosed value of announced QLD M&A transactions in Q3 2021

\$3.3b

\$4.5b in Q2 2021

Whilst the impact of the COVID-19 Delta strain outbreaks and associated lockdowns in NSW and VIC during Q3 2021 has delayed Australia's economic recovery, those states and territories that have remained most shielded from the pandemic continued to benefit in terms of their short-term economic growth. In particular, Queensland's swift response to containing the Delta strain has delivered significant economic benefits to the State, and further driven the rise in interstate migration from our southern neighbours in Q3 2021.

The Deloitte Queensland Index (the Index) increased by 15.3% in Q3 2021, with total market capitalisation increasing to \$135.2b at Sep-21 (the highest month-end value on record for the State), outperforming the S&P/ASX All Ordinaries which increased by 0.6% over the same period. The increase in the Index in Q3 2021 was largely supported by:

- Low unemployment rates, with almost 60,000 new jobs added in Queensland since the inception of the pandemic;
- Continuing record low interest rates and government incentives, creating favourable conditions for loan approvals;
- Rising demand for lithium and renewable energy solutions driving strong performance in the local Energy and Resources sector;

- Increasing consumer confidence fuelled by the rapid increase in COVID-19 vaccination rates and greater certainty of national and state re-opening plans; and
- Thermal and coking coal prices continuing to surge.

Out of the 178 companies currently listed on the Index, 111 posted an increase, 56 companies lost ground, while the remainder were steady. We review the performance of the five largest dollar and percentage increases by market capitalisation on page 7.

Queensland M&A activity has also remained strong, with deal volumes (81 transactions announced in Q3 2021) continuing to exceed pre-pandemic levels. This follows a bumper quarter for Queensland M&A activity in Q2 2021 (97 announced transactions), which marked the highest quarterly announced M&A deal volumes since 2016.

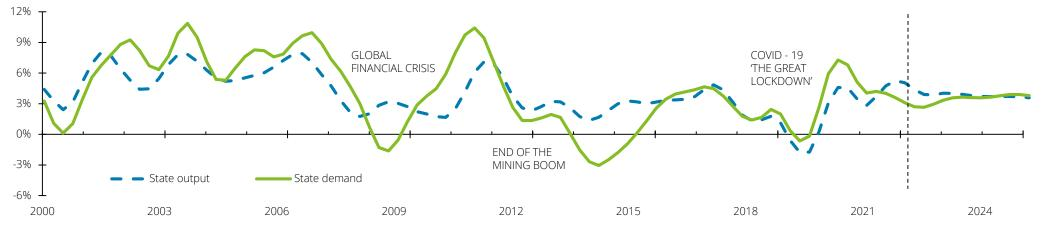
Significant Queensland transactions in Q3 2021, include:

- Anchorage Capital Partners' sale of Affinity Education Group Limited to Quadrant Private Equity Pty Limited for c.\$650m.
- The acquisition of Youfoodz (Queensland based, ready-made meals business) by Cook E Services Australia Pty Ltd (wholly owned subsidiary of Hello Fresh) for c.\$131m.
- The acquisition of Halcyon Management Pty Ltd (over 50's lifestyle villages group with nine retirement communities) by Stockland for c.\$620m.
- The acquisition of NUVISAN GmbH (German pharmaceutical testing business) by ALS Limited for c.\$230m.

Queensland Economic Update

The Sunshine State's great success in shutting out COVID is delivering big economic benefits. But those successes are fragile, and Queensland will remain at greater risk of potential headwinds from the new Omicron variant until its vaccine hesitancy and complacency are finally overcome – getting the re-opening phase right is vital.

Queensland output and demand (change on year earlier)



Source: Deloitte Access Economics, September Ouarter 2021.

There are plenty of positive signs for Queensland's COVID recovery. But there are no winners in a pandemic – and some of the COVID-induced barriers are starting to pinch the Sunshine State.

State border closures hurt Queensland more than the other COVID-free states. For starters, there are large communities that (in normal times) cross the border every day; restrictions on their movements stifle activity. Second, with Queensland's border closed to its southern neighbours, the tourism industry is stretched thin. Locals are making up for some of this lost demand, but it's a far cry from normal times, especially with the closure of international borders.

On the job front, Queensland has some of its lowest unemployment in a decade. And unlike the story in NSW and Victoria, unemployment is low for good reasons (more jobs) rather than bad ones (locked down and unable to get out the front door to look for a job). Underpinning that success has been strong job growth – an extra 58,000 jobs have been added since the pandemic. That said, some of the shine is beginning to come off: the participation rate has dropped back to its prepandemic levels and hours worked have lost their post-COVID glow.

Housing construction is going gangbusters. Relative to pre-pandemic levels, it's up almost 30%.

And buoyed by record low interest rates and government supports, approvals remain well above their longer term average. Consumers are also back on track, with spending on hotels, cafes and restaurants rising as locals explore the open state.

Businesses are also looking to get in on the action – albeit slowly so. Prices of thermal and coking coal are still sky high, though their prospects are looking ever less grand. And that strength in coal prices has been helping to push new exploration activity in a similar direction. While that activity is yet to meaningfully convert into new investment, it does suggest a surge is on the horizon.

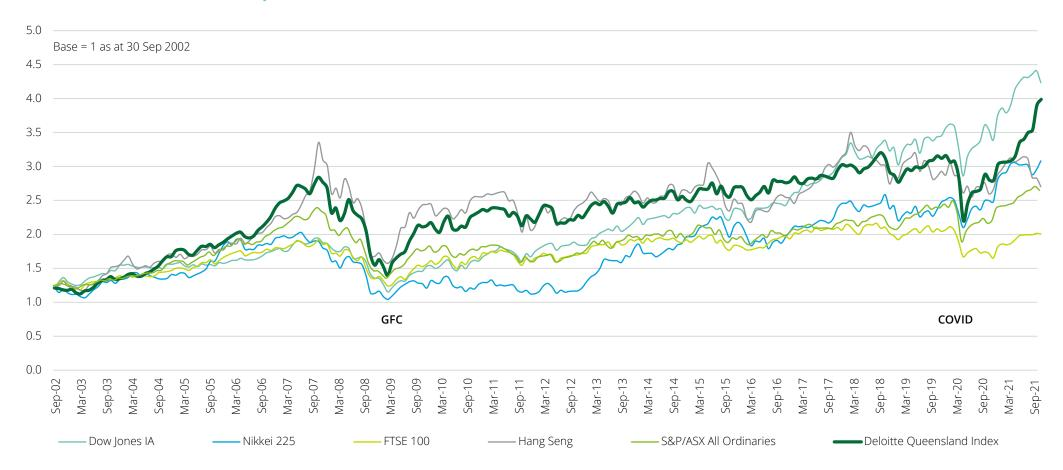
Government and private investment are laying the groundwork for a move into the emerging hydrogen industry. Infrastructure is also front of mind. Partly to stimulate the state's recovery and partly to prepare for the 2032 Olympics – dollars for infrastructure will be flowing in years to come.

Overall, the Sunshine State remains one of the most successful in Australia throughout the pandemic. Queensland continues to make strides despite barriers to trade, and the infrastructure pipeline will support the medium term outlook. Yet the short term is clouded by borders and COVID, with the Omicron variant again highlighting the unpredictable nature of COVID. A few more jabs in arms are just what the doctor ordered.

Deloitte Queensland Index

There were 178 companies on the Deloitte Queensland Index at 30 September 2021. During the three months ended 30 September 2021, the market capitalisation of 64% (111) of those companies increased, reflecting further recovery in investor confidence since the onset of COVID-19, particularly in the Consumer, Financial Services and Energy & Resources sectors.

Deloitte Queensland Index versus Major Indices



Deloitte Queensland Index

The Deloitte Queensland Index increased by 15.6% in Q3 2021, outperforming most major global indices over the same period, and continuing to weather the storm of the COVID-19 pandemic.

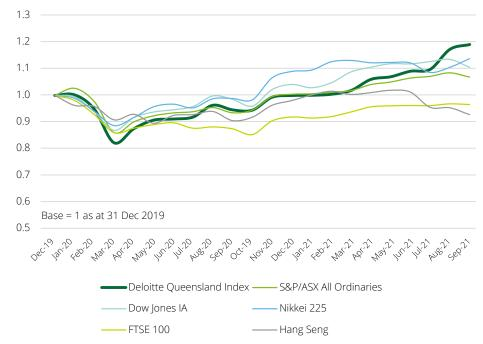
178 \$135.2b companies market cap

Deloitte Queensland Index return in 2021

15.3% Q3 34.0% YTD S&P/ASX All Ordinaries return in 2021

0.6% Q3 11.4% YTD





The Deloitte Queensland Index rose by 15.3% in Q3 2021, significantly outperforming the S&P/ASX All Ordinaries (0.6% increase over the same period). This outperformance was largely underpinned by:

- The continued shift towards more cyclical equities such as Energy & Resources, Financials (e.g. banks) and Consumer-focused businesses, which were significantly impacted during the initial onset of COVID-19 and which account for a larger portion of the Deloitte Queensland Index (with lower levels of company diversification within these sectors);
- Positive investor sentiment for lithium and other renewable energy solutions, including Orocobre and Novonix, which saw their market capitalisation increase by \$3.3b (149%) and \$2.3b (258%) respectively (refer to page 7 for further details); and
- The continued recovery within the Consumer sector, with Domino's Pizza Enterprises (reflecting high demand for affordable delivery food options during lockdowns) and Flight Centre Travel Group (riding the wave of easing domestic travel restrictions) recording significant share price increases in Q3 2021.

The increase in both the ASX All Ordinaries and Deloitte Queensland Index, demonstrates::

- The optimism held by investors of an improved economic recovery driven by the roll-out of COVID-19 vaccines and further clarity on Government reopening plans;
- Continued low interest rates shifting investors away from the fixed interest market.

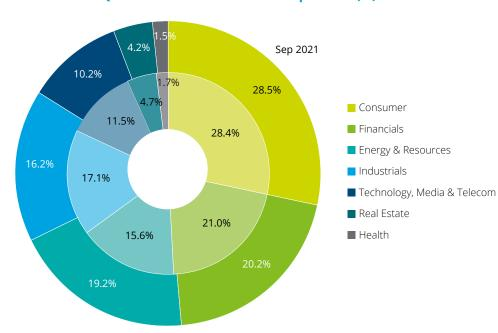
The Deloitte Queensland Index

Q3 2021 and the roll-out of vaccines has seen a continued shift away from stocks that were the biggest beneficiaries of COVID-19 towards more cyclical equities such as energy & resources, reflecting increased global demand for coal and LNG and positive investor sentiment for lithium supply and demand driven by the global transition to carbon neutrality.

Deloitte Queensland Index Largest Companies (%)

11.8% Suncorp Group ■ Domino's Pizza Enterprises Limited Aurizon Holdings Limited 10.3% ■ Bank Of Queensland Limited Sep 21 ALS Limited 45.2% 5.2% ■ Cleanaway Waste Management Limited ■ NEXTDC Limited 4.5% Orocobre Limited Flight Centre Travel Group Limited ■ The Star Entertainment Group Limited Others

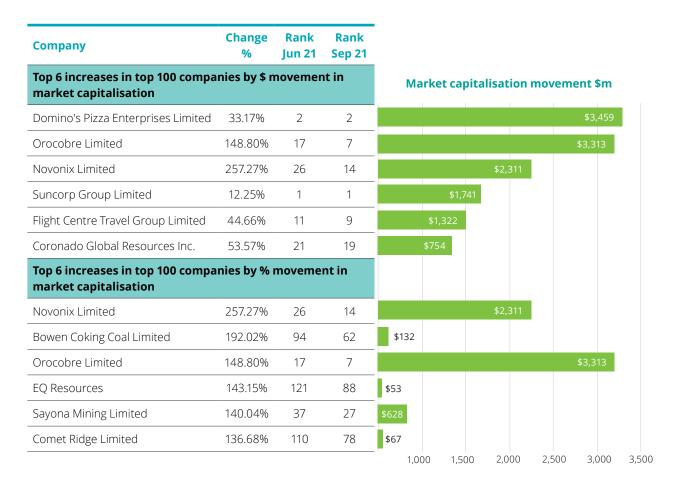
Deloitte Queensland Index Sector Composition (%)



- The composition of the Index at 30 September 2021 displays a reasonable degree of sector diversification, with the Consumer and Financial sectors continuing to account for nearly half of the overall market capitalisation of Queensland listed companies.
- In Q3 2021 there has been a significant shift in the Index composition towards the Energy & Resources sector, driven by:
- Surging lithium spot prices fuelled by the increased demand from the electric vehicle industry, and further positive investor sentiment for lithium supply and demand driven by the increased Government policy focus on clean energy investment and decarbonisation targets in the lead up to the 2021 United Nations Climate Change Conference in Glasgow (COP26);
- Rising coal prices driven by demand from China and India, notwithstanding China's informal ban on Australian imports and the global shift towards renewable technologies.
- During Q3 2021, the companies outside the top 10 performed particularly strongly with average growth in market capitalisation of 17.4%. They now represent 45.2% of the Deloitte Queensland Index (broadly consistent with 30 June 2021 at 45.5%).

Top performers

Queensland Index: top performers in Q3 2021



Top performers over the past three months by market capitalisation movement

Domino's Pizza Enterprises market capitalisation increased by 33.2% despite lockdowns across Sydney and Melbourne for the majority of Q3 2021, reflecting high demand for the affordable Australian Pizza franchise.

Orocobre In Aug-21, the company finalised the implementation of the merger of Orocobre and Galaxy Resources, creating the fifth largest global lithium chemicals company globally, adding geographical diversification. Market capitalisation increased during Q3 2021 as result of this merger, combined with rising lithium prices. Renewable energy and electric vehicle markets are driving the demand for lithium, as Governments and Corporates set targets for cleaner energy sources.

Novonix is an integrated developer and supplier of highperformance materials, equipment and services for the global lithium-ion battery industry. In August, US energy giant Phillips 66 (NYSE: PSX) announced that they had entered into an agreement to acquire a 16% stake in NVX. The investment supports NVX's production of synthetic graphic and ongoing research & development.

Suncorp announced the sale of its 50% interest in RACT Insurance in early July. The sale reflects a price to earnings multiple 18.1 times their expected earnings for FY21. The capital released from the sale is expected to be \$50m. Strong FY21 results in both the banking and insurance industries reflect the improvement of economic conditions since the onset of COVID-19 in Australia with lending continuing to grow and loan default rates reducing.

Coronado benefitted from the spot price of coal reaching all-time highs in Q3 2021. With demand for electricity increasing from buyers in Asia, in particular China and India, prices for coal have surged, despite many countries setting targets aiming to reduce their carbon footprint.

Top companies by market capitalisation

Change	Change	Market cap	Market cap I	Company		Rank	Rank
%	\$million	30 Jun 21 \$million	30 Sep 21 \$million			30 Jun 21	30 Sep 21
12.25%	1,741.44	14,215.97	15,957.41	Suncorp Group Limited	SUN	1	1
33.17%	3,458.78	10,426.93	13,885.71	Domino's Pizza Enterprises Limited	DMP	2	2
1.86%	127.30	6,847.42	6,974.72	Aurizon Holdings Limited	AZJ	3	3
(2.68%)	(168.84)	6,290.50	6,121.66	ALS Limited	ALQ	4	4
2.74%	159.87	5,825.71	5,985.58	Bank Of Queensland Limited	BOQ	5	5
4.61%	250.87	5,436.91	5,687.77	Cleanaway Waste Management Limited	CWY	6	6
148.80%	3,313.39	2,226.70	5,540.10	Orocobre Limited	ORE	17	7
1.62%	87.73	5,405.82	5,493.55	NEXTDC Limited	NXT	7	8
44.66%	1,321.90	2,959.95	4,281.86	Flight Centre Travel Group Limited	FLT	11	9
21.14%	738.26	3,492.54	4,230.81	The Star Entertainment Group Limited	SGR	9	10
(9.36%)	(400.56)	4,279.53	3,878.97	A.P. Eagers Limited	APE	8	11
22.04%	659.83	2,994.10	3,653.93	Technology One Limited	TNE	10	12
14.22%	416.92	2,931.78	3,348.70	Corporate Travel Management Limited	CTD	12	13
257.27%	2,310.84	898.22	3,209.05	Novonix Limited	NVX	26	14
33.53%	713.70	2,128.54	2,842.24	Pinnacle Investment Management Group Limited	PNI	18	15
(5.42%)	(158.08)	2,915.42	2,757.34	Super Retail Group Limited	SUL	13	16
17.69%	414.36	2,342.48	2,756.84	National Storage REIT	NSR	15	17
(8.59%)	(247.93)	2,886.11	2,638.18	Megaport Limited	MP1	14	18
53.57%	754.40	1,408.22	2,162.63	Coronado Global Resources Inc.	CRN	21	19
(8.57%)	(196.31)	2,290.29	2,093.98	Cromwell Property Group	CMW	16	20

Top 20 companies by market capitalisation are summarised opposite.

Despite the challenges arising as the Delta variant took hold of parts of Queensland in early July, 15 of the top 20 companies saw their market capitalisation increase during Q3 2021. Some of the most notable increases in market capitalisation are discussed below.

Novonix Limited (NVX) and Coronado Global Resources Inc (CRN) were new entrants to the top 20 in Sep-21. NVX recorded a 257.3% (\$2.3b) increase in market capitalisation (to \$3.2b) in Q3 2021, with strong lithium demand contributing to the lithium-ion battery technology company's growth. CRN's market capitalisation increased by \$754.4m (53.6%) in Q3 2021 on the back of rising coal prices creating favourable market conditions for the metallurgical coal producer.

Flight Centre and The Star Entertainment Group also saw their market capitalisation increase in Q3 2021, primarily reflecting rising optimism in the Tourism and Leisure sector, following the positive response to the announcement of Federal and State Government re-opening plans and rising vaccination rates across the country.

Contacts

For more information or any questions on this publication or Deloitte's services contact:



Rob McConnel

QLD Leader, M&A
+61 7 3308 7300
robmcconnel@deloitte.com.au



Alex Jordan

Partner, M&A Advisory
+61 7 3308 7221
alexjordan@deloitte.com.au



Renee Jaszewski
Partner, M&A Valuations
+61 7 3308 7377
rjaszewski@deloitte.com.au



John Greig

Managing Partner, Queensland
+61 7 3308 7108
jgreig@deloitte.com.au



Nick Bright
Partner, M&A Transaction Services
+61 7 3308 7392
nbright@deloitte.com.au



Jason Hollis
Associate Director, M&A Transaction Services
+61 7 3308 7348
jasonhollis@deloitte.com.au



Pradeep Philip

Partner, Deloitte Access Economics
+61 7 3308 7224
pphilip@deloitte.com.au



Claire Atkinson

Director, Deloitte Access Economics
+61 7 3308 1249
catkinson@deloitte.com.au

Sources

Queensland M&A transaction data presented within:

- reflects transactions for which one or more of the vendor, target and/or buyer are based or headquartered in Queensland
- is based on the timing of the announcement of the transaction
- excludes announced transactions which have been cancelled
- is sourced from S&P Global Market Intelligence and public announcements
- includes transaction values only where the value has been publicly disclosed

For more M&A insights visit www.deloitte.com/au/m-and-a



Deloitte.

This communication contains general information only, and none of Deloitte Touche Tohmatsu Limited ("DTTL"), its global network of member firms or their related entities (collectively, the "Deloitte organisation") is, by means of this communication, rendering professional advice or services. Before making any decision or taking any action that may affect your finances or your business, you should consult a qualified professional adviser.

No representations, warranties or undertakings (express or implied) are given as to the accuracy or completeness of the information in this communication, and none of DTTL, its member firms, related entities, employees or agents shall be liable or responsible for any loss or damage whatsoever arising directly or indirectly in connection with any person relying on this communication. DTTL and each of its member firms, and their related entities, are legally separate and independent entities

Deloitte refers to one or more of Deloitte Touche Tohmatsu Limited ("DTTL"), its global network of member firms, and their related entities (collectively, the "Deloitte organisation"). DTTL (also referred to as "Deloitte Global") and each of its member firms and related entities are legally separate and independent entities, which cannot obligate or bind each other in respect of third parties. DTTL and each DTTL member firm and related entity is liable only for its own acts and omissions, and not those of each other. DTTL does not provide services to clients. Please see www.deloitte.com/about to learn more.

About Deloitte

Deloitte is a leading global provider of audit and assurance, consulting, financial advisory, risk advisory, tax and related services. Our global network of member firms and related entities in more than 150 countries and territories (collectively, the "Deloitte organisation") serves four out of five Fortune Global 500® companies. Learn how Deloitte's approximately 312,000 people make an impact that matters at www.deloitte.com.

About Deloitte Asia Pacific

Deloitte Asia Pacific Limited is a company limited by guarantee and a member firm of DTTL. Members of Deloitte Asia Pacific Limited and their related entities, each of which are separate and independent legal entities, provide services from more than 100 cities across the region, including Auckland, Bangkok, Beijing, Hanoi, Hong Kong, Jakarta, Kuala Lumpur, Manila, Melbourne, Osaka, Seoul, Shanghai, Singapore, Sydney, Taipei and Tokyo.

About Deloitte Australia

The Australian partnership of Deloitte Touche Tohmatsu is a member of Deloitte Asia Pacific Limited and the Deloitte organisation. As one of Australia's leading professional services firms, Deloitte Touche Tohmatsu and its affiliates provide audit, tax, consulting, risk advisory, and financial advisory services through approximately 8000 people across the country. Focused on the creation of value and growth, and known as an employer of choice for innovative human resources programs, we are dedicated to helping our clients and our people excel. For more information, please visit our web site at https://www2.deloitte.com/au/en.html.

Member of Deloitte Asia Pacific Limited and the Deloitte organisation

Liability limited by a scheme approved under Professional Standards Legislation.

© 2021 Deloitte Touche Tohmatsu.

Designed by CoRe Creative Services. RITM0842501