Deloitte.



2024 Global Life Sciences Sector Outlook Driving resiliency

Contents

Introduction		3
Value creation: M&A, partnerships, coll new sources of capital, and shifting por		5
Extracting value from Generative AI an	d emerging technologies	17
Pricing pressures rising globally, threats R&D innovation worldwide	s of impacts on	31
Accelerating speed of time to value in R	≀&D	48
Shifting trends in openness: Globalizati and impacts for multinational compani		60
Achieving better patient outcomes with experiences and shared decision-making the state of the s	•	75
Contacts		90
Learn more		92
Endnotes		94

Introduction

With the global pandemic firmly in the rearview mirror, life sciences companies are looking at key macro- and microeconomic drivers to guide their future growth. While the list of trends with wide-ranging global impact is broad, in this year, life sciences enterprises are paying particular attention to those more disruptive trends including increasing pricing pressures and changes in United States regulation, the acceleration of Generative AI (GenAI) adoption and impact, the geo-political environment, and as always, breakthrough science and outcomes. Companies are exploring how the evolution of GenAI can impact their operations and determining where to focus first and how to generate differential value. The potential of advanced technologies and these collaborations are directly integrated with life sciences companies' overall efforts to improve patient outcomes and inform their R&D decisions.

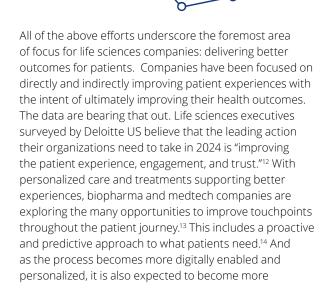
H

Companies are looking to the potential of GenAl to bring more value across the board—both in terms of cost reduction and revenue uplift. GenAl and other Al technologies, coupled with digital transformation tools, are poised to increase overall efficiencies and process innovation across many areas of the life sciences value chain. A top 10 biopharma company with an average revenue of US\$65-75 billion could capture between US\$5-7 billion of peak value by scaling the use of Al over 5 years.¹ The promise of Al and GenAl is expected to yield new partnerships in the rest of 2024 as large companies look to obtain technological capabilities, secure industry talent, and drive competitive advantage.

In the coming year, pharma companies will be finetuning strategies to create top-line value through strategic acquisitions with a cautious but active mergers and acquisitions (M&A) and capital environment expected as inflation is expected to lessen and interest rates likely stabilize. An active acquisition market may also offset loss of exclusivity patents, which could cost life sciences companies more than US\$200 billion in revenue.² However, when it comes to M&A, companies should continue to expect regulatory scrutiny over antitrust concerns. Partnerships and collaborations in conjunction with AI and GenAI are also driving new trends in accelerating the speed of time to value in R&D. With ongoing regulatory changes, pricing pressures, and loss of exclusivity in 2024, companies will need to harness the power of innovation³ and leverage the potential of AI and GenAI to demystify complex disease biology, expedite drug discovery, cut study timelines, revitalize the clinical trial experience, and improve regulatory success. Leading biopharma companies are already adopting new AI/GenAI technologies and other data innovations across the value chain, while forming new partnerships, collaborating early with regulators, and outsourcing for cost and time savings.

Pharmaceutical trade started to rise in the third quarter of 2023,⁴ and the global market for pharmaceuticals is expected to reach almost US\$1.2 trillion in 2024.⁵ During the pandemic, trade and supply chains were vital to increasing the production and distribution of medical supplies and vaccines,⁶ however, in the past two years, global trade is noticeably more concentrated and geopolitically closed. This means major markets are increasingly relying on a smaller pool of trading partners⁷ with attempts to protect and build local markets on the rise. As such, multinational corporations (MNCs) are lobbying government officials to find ways to temper the blow of export controls.⁸

MNCs are also working with governments to address drug pricing and value, which continue to come under scrutiny as pricing pressures are being felt globally.⁹ While less-developed countries have voiced concerns over the unaffordability of medicines for decades, developedworld concerns around drug pricing are now pushing unaffordability to the top of the global health agenda.¹⁰ In the rest of 2024, government-mandated pricing pressure and controls are expected to play an increased role in the affordability and accessibility of certain medicines.¹¹



"straightforward" and seamless. All of this will be to the benefit of patients and their long-term outlook.

In this outlook we examine what we see as disruptive trends like the impact of Gen-AI, the growth of the obesity market and treatment with GLP-1s, the IRA's first full year of impact as well as those trends which are more evolutionary in nature—like the continued complexity around navigating globalization in an uncertain geopolitical environment or the continue advancement of more personalized patient experiences. With geopolitical, economic, and regulatory landscapes still proving uncertain, life sciences will likely need to continue relying on innovation, agility, and collaboration as they build on their strong commitment to bettering the lives of patients.

- 1. "Realizing Transformative Value from AI & Generative AI in Life Sciences," Deloitte, April 2024.
- 2. Ibid.
- "Unleash Al's potential: Measuring the return from pharmaceutical innovation – 14th edition," Deloitte, April 2024.
- 4. United Nations UNCTAD, "Global Trade Update," December 2023.
- 5. Statista, "Pharmaceuticals Worldwide," accessed 9 April 2024.
- 6. Kristalina Georgieva, Ngozi Okonjo-Iweala, "World Trade Can Still Drive Prosperity," International Monetary Fund, June 2023.
- 7. United Nations UNCTAD, "Global Trade Update," December 2023.

- 8. Alex Capri, "China decoupling versus de-risking: What's the difference?" Hinrich Foundation, 12 December 2023.
- 9. Ibid.
- 10. "The global battle over high drug prices," The Economist, 21 May 2019.
- 11. Deloitte analysis
- 12. Deloitte analysis



Value creation: M&A, partnerships, collaborations, new sources of capital, and shifting portfolios

Cautious optimism in 2024

The economic and geopolitical climate will likely continue to impact decision-making in 2024.

Over the past year, life sciences and medical technology (medtech) companies have been managing inflation, rising interest rates (which can curtail access to capital), and slower economic growth. However, in 2024, inflation seems to be lessening, rates appear to be stabilizing, if not dropping, and growth is likely to be moderate—setting up a cautious, but still active mergers and acquisitions (M&A) and capital environment.

M&A activity collectively in biopharma, platforms, medtech, and diagnostics was brighter than many expected in 2023—with 254 M&A deals and US\$209.8 billion in total announced value—eclipsing 2022 figures of US\$143.5 billion.¹ The overall sector fared better than the overall M&A market where US and global total deal value across all sectors fell 11% compared to $2022.^2$

Valuations grew for life sciences companies in most stages of their life cycles over the past year. In 2024, pharma companies will be finetuning strategies to create top-line value with strategic acquisitions, while also planning for long-term bottom-line improvements, including divestitures and cost reductions.

While glucagon-like peptide 1 (GLP-1) obesity drugs have been a boon for pharmaceutical companies, their rise, along with macroeconomic headwinds, are creating uncertainty for medtech valuations, which were down US\$300 million in 2023. However, fundamentals are strong, and medtech leaders are bullish on growth in 2024, given the improving supply chain situation.

M&A: Creating momentum

Pharma's megadeals put buying power on display

A primary driver of strength in 2023 were large/mega cap pharmaceutical companies with undeployed capital (figure 1).³ Dealmakers are paying healthy premiums for assets with high commercial potential with oncology being the strongest therapeutic area attracting investment.⁴ The top 10 megadeals closed in 2023 were each worth more than US\$4 billion, led by multibillion dollar deals by Pfizer/Seagen (US\$43 billion) and Bristol Myers Squibb/Karuna Therapeutics (US\$14 billion).⁵ A number of the leading acquisitions involved medicines either nearing regulatory approvals or in advanced testing.⁶

In 2024, companies should continue to expect regulatory scrutiny for a variety of investment activities. To facilitate the Pfizer/Seagen deal and address antitrust regulators' concerns, Pfizer agreed to donate the rights of royalties from sales of cancer drug Bavencio to the American Association for Cancer Research.⁷ At the end of 2023, the US Federal Trade Commission (FTC) also settled its Amgen/Horizon Therapeutics acquisition challenge.⁸

"Blockbuster and mega blockbuster product opportunities are getting the most attention in M&A, and that will likely continue over the course of 2024. Once the best late stage assets are picked up—we should start to see more partnering and M&A for earlier stage assets, as there is a lot of interest in accessing new product growth opportunities."

-Daniel O'Connell, CEO, Acumen

	Small/mid-cap	Large/mega cap	Private equity	Private strategic
Pharmaceuticals	Pre-clinical oncology; milestone payments are common, contingent on commercialization + regulatory	Acquisitions of companied with approved oncology assets , particularly in the ADC space	Driven largely by one acquisition in the antibiotics space seen as a platform for further growth	Acquisitions of approved and late-stage rare disease assets
MedTech & diagnostice	Geographic expansion in orthoperdics and consolidate play in spine	Tuck-in deals across various therapeutic areas, including neurovascular, diabetes, and spine	Minimal activity	Large transaction in interventional urology; otherwise, limited tuck-in activity
CRO/CDMO/supplier	Strength in cell and gene manufacturing and supportive Al tools for biological drug develop- ment	Considerable investments in products used in protein-based drug therapy development	Significant capital deployed into both CROs and CDMOs	Small asset acquisitions of life sciences suppliers

Figure 1. 2023 M&A deal characteristics in life sciences by buyer groups

Over the next year, some big pharma companies will continue to look to M&A to plug portfolio gaps as a result of loss of exclusivity (LoE) across various therapeutic areas. In particular, late-stage development/early-stage commercial assets—that could contribute material revenue growth over the next few years—are expected to be attractive targets.⁹

Pharma M&A strategy highlight: Offsetting loss of exclusivity (LOE) with new acquisitions

Successful acquisitions may offset LOE patents for large pharmaceutical companies. Between 2022 and 2030, pharma companies will likely lose more than US\$200 billion in revenue from the anticipated tectonic patent cliff.¹⁰

Pfizer, which faces US\$17 billion in potential LOE between 2025 and 2030 and significant undeployed cash on their balance sheet from their COVID-19 portfolio, closed the largest M&A deal for biopharma in 2023. In its US\$43 billion deal to acquire Seagen, Pfizer gained a market leader in antibody-drug conjugate technology to strengthen its position in oncology.¹¹ Pfizer projects an increase of US\$3.1 billion in 2024 for top-line growth directly from the deal as well as bottom-line improvements over the long-term plan (figure 2).¹²

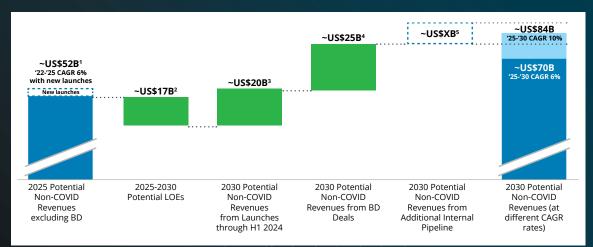


Figure 2. Pfizer's long-term plan to strengthen top-line growth after acquiring Seagen (illustrative)

Source: Pfizer, "Pfizer Invests \$43 Billion to Battle Cancer," March 13, 2023

Pharma's near-term divestures/cost reductions

The immediate term may look bleaker as multiple pharma giants announce divestitures and cost reductions¹³—¹⁴including some work force cuts. Pipeline assets may be sold to other big pharma companies, while others sell to smaller companies and retain minority stakes. Given a few high-profile successes, this trend is likely to continue in 2024.¹⁵

As a result, freed-up capital may be deployed into accretive transactions.¹⁶ While cautiously optimistic for 2024,¹⁷ many experts expect that deal volume and value will pick up over the next year.¹⁸

Medtech returns to growth after 2023 divestitures

While pharma M&A activity was a bright spot in 2023, medtech and diagnostics M&A was not as strong. Over the past year, activity declined across M&A and venture, but the decline was not unexpected as medtech companies focused primarily on portfolio rationalization, divestitures, and cost transformation.¹⁹ According to Deloitte US research, divestitures are being used to reduce debt and improve capital structures, generating improved balance sheets.²⁰

Total deal value decreased nearly 45% year-over-year to US\$13.5 billion, while deal volume actually accelerated. Some stakeholders continue to be optimistic about deal volume in 2024,²¹ with companies targeting smaller deals in the US\$200 million to US\$800 million range.²²

Regulators are also scrutinizing medtech deals. A protracted battle with regulators led to Illumina divesting its interest in Grail at the end of 2023.²³ Medtronic scrapped a US\$738 million deal to buy South Korean-based EOFlow, an insulin patch-pump maker.²⁴

In 2024, M&A is poised for a positive inflection point for improved activity as strategics and private equity alike re-enter the acquisition fold. M&A activity from medtech mega-cap players is likely to include high-growth small/mid-cap companies as well as emerging companies with interesting technology that could disrupt existing businesses.²³ Optimism is also being propelled by digital therapeutics and at-home diagnostics, growing use of biometric diagnostics, and speed to market.²⁴

Private equity: Megadeals and tougher fundraising environment

More going private

More sponsor-backed companies may decide to go private instead of languishing at a below-IPO stock price in 2024.²⁷ Private equity (PE) investments in life sciences peaked in 2021 with 695 PE transactions totaling US\$127.5 billion.²⁸ The space includes biotech and medical device companies as well as providers of related tools and services, like contract research organizations (CROs).²⁹

Volume of P&E deals soars for life sciences suppliers

PE continues its interest in life sciences suppliers, deploying more than US\$10 billion in capital into contract development and manufacturing organizations (CDMOs). M&A deal value across CROs/ CDMOs/suppliers has jumped nearly 85% year over year to US\$28.3 billion, while volume is up 50%. CDMOs are expected to attract more PE interest in 2024 and beyond as the need for highly specialized manufacturing facilities continues to increase.³⁰

Tougher fundraising environment

Notable PE megadeals in 2023 included the US\$7.1 billion privatization of biopharma CRO Syneos Health and the acquisition of veterinary drug maker Dechra Pharmaceuticals by Sweden's EQT for about US\$6.1 billion, one of the biggest UK PE deals in 2023.³¹ However, while EQT has been very successful in fundraising over the recent years, they are looking for new sources of capital, like private wealth, in a tougher overall fundraising environment.³²

Venture capital: Billion-dollar fundraises amidst biotech challenges

Life sciences dealmaking in the startup space continues to decelerate after experiencing record highs in 2021 but is still above pre-pandemic levels. Venture capital (VC) remains active and resilient compared to many other fields,³³ and six funds that closed in the second half of 2023 now have more than US\$6 billion to deploy into new investments in 2024.³⁴ A notable development to kick off startup investing in early 2024 is a US\$3 billion raise by biotech creator Arch—a multibillion dollar deal that comes roughly two years after raising a similar amount.³⁵

The pace of biotech IPOs stalled in 2023 with only 19 drugmakers pricing initial share sales.³⁶ Many experts are cautiously optimistic for 2024, and some anticipate a roller coaster year.³⁷ Six IPOs kicked off 2024, however, including a US\$93.8 million deal for gene editing startup Metagenomi—one of the rare biotech companies to go public recently without a drug already in clinical trials.³⁸

Biotech also hit a 10-year peak for bankruptcies with 18 companies filing for protection, preceded by 8 in 2022, and the next highest year in 2014, with 7.³⁹ Three companies already filed in early 2024, Humanigen, Athersys,⁴⁰ and Invitae (which is preparing for sale).⁴¹

Partnerships and collaborations: Expanding capabilities in tech and R&D

Integrating AI/ML

Representing a broader industry transition, there is a growing focus on precision medicine and personalized therapies that leverage advanced technologies, like artificial intelligence (AI) and machine learning (ML).⁴² The promise of AI is expected to drive additional new partnerships in 2024 as large companies look to obtain new technological capabilities, secure industry talent, and drive competitive advantage.

Several AI-based drug development partnerships were signed in Q3 and Q4 of 2023.⁴³ The Verge Genomics/ Alexion (AstraZeneca Rare Disease) collaboration is worth US\$42 million up front—consisting of a fee, equity, and near-term payments—and the potential for US\$840 million in downstream royalties.⁴⁴ The collaboration will use CONVERGE®, Verge's AI-enabled approach for identifying novel drug targets for rare neurodegenerative and neuromuscular diseases.⁴⁵

AbbVie made an upfront payment of US\$30 million with potential milestone payments and royalties to AI/ML company BigHat Biosciences to commence an antibody research collaboration in oncology and neuroscience.⁴⁶

Medtech companies continue to explore strategic collaborations across the health care ecosystem to leverage AI. GE HealthCare recently signed a US\$44M contract with BARDA to develop AI-augmented ultrasound technology. A partnership was also formed with Mayo Clinic for innovation in medical imaging and theranostics—to enhance precision diagnosis and improve patient treatment using multi-modal data, AI, and digital health solutions.

Medtronic partnered with NVIDIA and Cosmo Pharmaceuticals to integrate NVIDIA's AI technologies into its GI Genius[™] intelligent endoscopy module. They've also partnered with IBM Watson Health to develop AI tools for the diagnosis and treatment of heart disease.

R&D picking up steam and a multibilliondollar deal

LoE is also driving market leaders to various types of partnerships. The top 20 highest value licensing, collaboration, and partnerships deals in 2023 were each worth at least US\$1 billion—the total reaching about US\$75 billion already by Q3 2023—with the largest transaction having a potential value of US\$22 billion.⁴⁷

Half the deals in the top 20 list for 2023 were around oncology assets and technology platforms, followed by cardiology and neurological diseases. In the booming area of antibody-drug conjugates, Merck and Co. and Daiichi Sankyo came together in a US\$5.5 billion deal that has a potential lifetime value of US\$22 billion.⁴⁸ The deal was the largesin a decade and unusual in that it involved a US\$4 billion upfront cash payment. Daiichi Sankyo will retain rights for Japan, and the two giants will collaborate globally to develop candidates in other markets.⁴⁹ In 2024, biotech companies with strong late-stage pipelines are ripe for acquisition and seeking exits.⁵⁰ But many small to mid-cap biotech companies facing a cash crunch are also looking to acquisitions, while a record number go bankrupt.⁵¹ Partnerships are a growing trend and may be an alternative to M&A to boost values in 2024.

New sources of capital: Partnerships and strategic collaborations as alternatives to M&A for biotech

Tighter capital markets for small and midsize biotech companies in 2023 required many companies to find alternative ways of financing, including cutting costs and private investment. IPOs and public markets cooled, and venture funding investment was lower than in 2022 but still above pre-pandemic levels. At BIO Europe in late 2023, pharma companies made clear that substantial funding will be available for early-stage investment. However, biotech companies are still cautious and uncertain about how readily accessible funds will be.⁵²

Addressing challenges with creativity and resourcefulness

Biotech companies are increasingly looking at partnerships and other creative collaborations as an alternative, or precursor, to M&A. The length of time to get regulatory clearances can be especially challenging, and many small to midsize biotechs have shorter cash runways for 2024 than in the past. In addition, prior to M&A, alliances and joint ventures may be used to demonstrate the viability of the business proposition, leaving regulators more comfortable with the arrangement.⁵³

Reaping the benefits of partnerships and strategic collaborations

Some substantial benefits may be gained via joint efforts to acquire or have access to:

New assets, like innovative science, platforms, and patents

- New capabilities and resources, like expertise, manufacturing, commercialization for large-scale indications, established infrastructures globally, and advanced technologies, e.g., Al
- New markets and patient populations
- Ecosystem-wide synergies and gap funding through public/private partnerships
- A trusted relationship that builds a pathway to future M&A

To find a symbiotic collaborator, companies need to first critically assess fit, complementary skills/ resources, and the values/benefits that bring each partner to the table. But even when fit is determined and the deal has been structured and negotiated, the real work begins.

"Small to midsize biotechs may underestimate the resources and effort a partnership will take. When you have a limited resource base to start with, there are not a lot of departments to hand these things off to. Also, companies shouldn't underestimate the work it will take to build trust—and to stay true to the principles that were the basis for partnering in the first place,"

-Renee Aguiar-Lucander, CEO, Calliditas Therapeutics

Accessing new markets and new patient populations

For its first ever partnership, Calliditas Therapeutics set their sights on the world's second largest pharmaceutical market, China, in 2019. Calliditas entered into a licensing agreement with Everest Medicines to develop and commercialize its treatment for IgA nephropathy in Greater China and Singapore to address a huge patient need.⁵⁴ Chronic immune-mediated kidney disease is a major cause of kidney failure in China and other Asian countries, although considered a rare disease in the United States and Europe.

The partnership required Calliditas to remain agile—as clinical

trial plans were disrupted by the pandemic—and work on the relationship differences between its own Scandinavian culture and that of China. For example, CEO Renee Aguiar-Lucander says her Swedish colleagues had a reluctance to say "no" when something could not be done. In many cultures, saying no may be viewed as problematic or impolite.⁵⁴

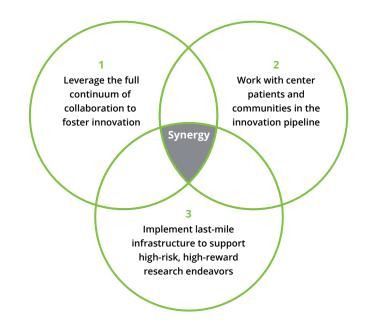
New sources of capital: Public/private partnerships for biomedical innovation

With tightened funding in the private sector, some companies find that government funding can become gap funding. COVID-19 provided an exemplary model for how governments can work with collaborators to advance care and treatment for all diseases, and, contrary to popular belief, government and nongovernmental institutional investment in biomedical areas does not reduce private spending on R&D.⁵⁶

Beyond the pandemic, governments may continue to move disruptive ecosystem-wide solutions for biomedical innovation by:

- Prioritizing patients and communities in the innovation pipeline
- Leveraging the full continuum of relationships and partners
- Supporting funding and collaboration infrastructure for last-mile innovations⁵⁷

Figure 3. Three synergy strategies for governments and collaborators



A government's ability to subsidize research and development in areas of unmet need may serve as a mechanism to drive research to the last-mile pipeline (figure 3).⁵⁸ Two mechanisms that some governments have used in the past could be key to de-risking high-risk research areas:

• **Push incentives** that reduce the cost of development by offering financial, tax, and technical incentives regardless of anticipated failure in the market

• **Pull incentives** that reward developments already considered relevant in the market and scientifically viable by helping ensure developers' financial viability into the future, even in inefficient markets⁵⁹

Breakthrough biomedical innovations are not only possible but probable with government investment in the right infrastructure and incentives.⁶⁰

New sources of capital: Medtech VCs launch new funds

After a downturn, VC investing in medtech started garnering renewed interest in mid-2023. Neuralink, Elon Musk's brain-reading startup (via implantable

chips), and Beta Bionics, a low-touch automated insulin delivery system for diabetics, started an upturn with nine-figure deals.⁶¹

More selective investing

Venture capital investors are searching for visionary medtech founders to make more selective investments in 2024, and the digital health market could have promising opportunities for real innovators.⁶² The most active category of medtech VC funding has been cardiovascular surgical devices. From 2020 through Q3 2023, Qiming Venture Partners is the leading medtech venture investor and Medtronic, the top acquirer (figure 4)⁶³

Figure 4. Top medtech acquirers and VC investors from 2020 to 30 September 2023

Investor	Deal count	Investor type
Medtronic	5	Corporation
Boston Scientific	4	Corporation
Thermo Fisher Scientific	3	Corporation
Laborie Medical Technologies	3	PE-backed company
Philips	3	Corporation
Ottobock	3	PE-backed company

Investor	Deal count	pre-seed/ seed	Early-stage VC	Late- stageVC	Venture growth	Investor type
Qiming	49	0	25	22	2	VC
Hingshan	39	0	16	17	4	VC
Enterprise Ireland	34	3	7	14	10	VC
YuanBio Venture Capital	33	0	18	13	2	VC
European Innovation Council Fund	33	1	6	21	3	VC
Khosla Ventures	30	3	3	18	3	VC
Lilly Aisa Ventures	27	2	17	7	1	CVC
SOSV	27	6	2	18	1	VC
ShangBay Capital	26	3	14	7	2	VC
Johnson & Johnson Innovation - JJDC	24	0	7	13	4	CVC

Source: Pitchbook, Geography: Global

At the end of 2023, experts estimate the average cash balance at large medtech companies stood at approximately US\$5 billion, up US\$1.5 billion since early 2019.⁶⁴ Potential areas of M&A interest include mechanical circulatory support; transcatheter mitral and tricuspid valve repair and replacement; pulsed field ablation; peripheral vascular solutions; interventional devices to treat venous thromboembolism; and diabetes technology.⁶⁵ The left atrial appendage (LLA) closure market for reducing stroke is valued at US\$1.4 billion and captured the interest of two companies, Johnson & Johnson and Medtronic, in separate deals. The LAA market is projected to reach US\$6 billion by 2030.⁶⁶

Tapping medtech giants' venture arms

Visionary startup founders may find opportunities through medtech giants' venture arms, like Boston Scientific and Johnson & Johnson.⁶⁷ For example, Johnson & Johnson Development Corporation (JJDC), Johnson & Johnson's venture arm, has innovation teams for early-stage startups around the globe including in Shanghai, Boston, San Francisco, and London⁶⁸—with its most notable exits including 23andMe, Nevro, and Grail.⁶⁹

Intuitive Surgical's venture arm added a US\$150 million fund in late 2023 bringing their total assets under management to US\$250 million in 2024 across three investment areas:⁷⁰ Improving health care access and coordination; precision diagnostics and interventions; and secure, enriched digital health ecosystems.⁷¹

In addition to access and affordability, new business models that focus on early-detection and preventive care are drawing investment.⁷² Also promising are digital health companies that focus on diagnostics to improve patient outcomes.⁷³

New sources of capital: Medtech funding through government initiatives

The road to digital health and medtech innovation is being supported through many diverse economic initiatives with a growing focus on making medical services and devices for consumers more affordable and accessible. Some examples of recent government biomedical or medtech initiatives around the globe include:

United States—The US administration recently designated 31 tech hubs across the country with 13 dedicated to either biomedical or medtech innovation. Some examples are the Greater Philadelphia Region Precision Medicine Tech Hub and Elevate Quantum Colorado.⁷⁴ Quantum computing has the potential to train Al in medical diagnostics more efficiently.⁷⁵

Canada—Over CAD\$2.1 million through PrairiesCan will help enable Alberta's health and medical technology sector to ramp up the commercialization of human mobility and home health innovations.⁷⁶

Scotland—The Medical Device Manufacturing Centre (MDMC) has been awarded £3.35 million of additional funding from Scottish Enterprise to develop medical device innovation and improve the industry's sustainability.⁷⁷

United Kingdom—The UK government is providing the National Health Service (NHS) with £21 million across 64 trusts to deploy new AI tools for the diagnosis and treatment of patients.⁷⁸

Australia—The Australian government has set up an AUD\$50 million fund for a combined AUD\$115 million with Brandon BioCatalyst & ANDHealth towards a BioMedTech Incubator program.⁷⁹

Shifting portfolios: Value creation in a new era of blockbuster drugs

Some companies are doubling down on oncology and specialty diseases, while others are committing to more prevalent chronic disease areas. In oncology, the Pfizer/ Seagen deal escalated the excitement around antibody drug conjugates (ADCs), setting off a deal-making frenzy to snap up ADC assets and technologies.⁸⁰

Merck, Daiichi Sankyo, BMS, and AbbVie all began making moves to access and/or expand their position in ADCs by the end of 2023. Japan's Daiichi Sankyo is also investing US\$1.08 billion to create an "international innovation center" by 2030 in Germany and will equip the site to develop and manufacture future ADCs.⁸¹ The size of ADC investments reflects a growing and increasingly valuable drug class that some proponents hope may eventually replace some forms of standard chemotherapy.⁸² Momentum is expected to continue, as the approachusing antibodies' specificity for targeted delivery of potent cytotoxic drugs—comes of age.⁸³ In 2024, deals from Johnson & Johnson/Ambryx and Roche/MediLink Therapeutics kicked off the year as well as smaller acquisitions and licensing.⁸⁴ Pharma and biotech interest is also attracting venture financing to ADC start-ups.85

In parallel, the market is rewarding those focused on more prevalent disease areas with the excitement over and growth of GLP-1 obesity drugs -a trend not seen in recent years. Those companies not active in either are finding themselves needing to explain their portfolio and scientific strategies.

At the 2024 J.P. Morgan Healthcare conference in January, Novartis found itself needing to explain the choice to double down on radioligand therapies (RLT), a platform where the company believes it can continue its established leadership for the long-term. Like ADCs, RLTs act like a guided missile but use a ligand to target cancer cells and kill them with a therapeutic radioisotope.⁸⁶ Novartis believes RLTs deliver better efficacy while producing less adverse events than ADCs.87

Rise of the GLP-1 weight loss boom, valuations, and market projections

Drugs originally developed to treat type 2 diabetes are now being formulated as popular weight loss drugs. Eli Lilly manufactures Mounjaro for diabetes (approved 2022) and its newly approved version for weight loss, Zepbound.⁸⁸ Novo Nordisk is also an obesity drug market leader with Wegovy (approved 2021) and Ozempic (approved 2022).89

Among biopharma market leaders, Novo Nordisk and Eli Lilly have some of the highest valuations due to long-term growth expectations and category leadership in metabolic diseases—including diabetes and obesity as the most prevalent. By the end of Q1 2024, Novo Nordisk's market capitalization reached a high of US\$572.92 billion, rising from US\$88.53 billion in late November 2016. Eli Lilly had a market cap high of US\$740.30 billion, rising from US\$74.1 billion in November 2016.90

The positive sentiment associated with the potential of their GLP-1 drugs is bringing Eli Lily and Novo Nordisk valuations on par with or greater than some leading tech growth stocks, like Tesla, as well as being disproportionate to the S&P 500 Pharma Index (figure 5). Analysts predict this upward trajectory to continue.

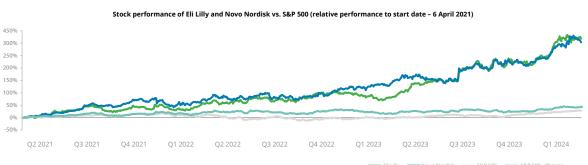


Figure 5. Stock performance of Eli Lilly and Novo Nordisk vs. S&P 500 and S&P 500 Pharma, Q2 2021 to Q1 2024

Source: Deloitte analysis

14

Experts say the treatment of obesity is on the verge of heading into mainstream primary care—comparable to the growth of hypertensive drugs that ballooned into a US\$30 billion market in the 1990s.⁹¹ The rising prevalence of lifestyle-related diseases is expected to continue to drive up overall GLP-1 agonist drug market projections. By 2030, the potential market is being priced anywhere from US\$37 billion to more than US\$100 billion.⁹² While no one knows exactly how big it might be,⁹³ the surge is being driven by treatments for obesity and diabetes—a potential market of 30 million people in the United States alone by the end of the decade.⁹⁴

In addition, GLP-1 agonists are being heralded as Science's "2023 Breakthrough of the Year" as potential new uses for the drugs emerge.⁹⁵ GLP-1s are showing promise for cardiovascular disease and investigations are underway for drug addiction, Alzheimer's, and Parkinson's diseases. These new uses may increase insurance coverage down the line.⁹⁶



Growing high-quality concentrated revenue

Growing high-quality concentrated revenue, like Eli Lilly has achieved in the past four to six quarters, demonstrates an enviable road to value creation. Eli Lilly is making a long-term commitment in the obesity drug market with multiple obesity drug candidates in mid- and late-stage clinical development. At the end of 2023, the company also announced a multi-year partnership with startup Fauna Bio for obesity research with animal genomes, adding to the signs of a decade-long commitment to the market.⁹⁷ The result is Eli Lilly becoming the world's largest drugmaker by market cap—with 12% top-line growth and 20% bottom-line growth.

Addressing lack of reimbursement

Beyond the ability to meet the surging demand, another headwind to be navigated in 2024 and beyond is likely to be the lack of access and broader insurance coverage for obesity drugs. In the United States, lack of reimbursement for obesity treatments under government health care programs essentially makes these medications unaffordable.⁹⁸ Programs for lowincome Americans do cover the drugs in some areas, but access is fragmented.⁹⁹

Millions of older Americans on US Medicare cannot access the drugs, mostly because obesity drugs were originally classed as cosmetic in 2003; US lawmakers plan to push for a change in 2024.¹⁰⁰ If 10% of Medicare beneficiaries with obesity used a GLP-1, the annual cost to Medicare is estimated to be between US\$13.6 billion and US\$26.8 billion. But the total annual medical cost in the United States for obese adults averages US\$1,861 higher than medical costs for people with healthy weight.¹⁰¹

Public and private payers could learn from guidelines in several EU countries, such as Norway, the Netherlands, Poland, and Italy.¹⁰² These countries have reimbursement policies that may demonstrate a pathway to affordable coverage in the United States slowing the progression of the disease. For example, some European coverage models deploy effective, but lower-cost medications for patients with lower BMI that do not meet the criteria for "obesity" but whose health could still benefit from treatment.¹⁰³

Competition in weight loss market heats up, and digital health support services grow

Competitors and lower cost formulations that may also have potentially fewer side effects may be new entrants to the market. New products will need to distinguish themselves by clear advantages, and pharma companies have begun investigating:

• Novel molecular targets with alternate routes of administration

- Extended treatment intervals
- New double- and triple-agonist mechanisms¹⁰⁴

Competition is already ramping up as Pfizer and Amgen are expected to release new data in 2024,¹⁰⁵ and several drugs in development may become attractive for acquisition. In late December 2023, Roche took over unlisted obesity drug developer Carmot Therapeutics in a US\$2.7 billion upfront deal.¹⁰⁶ Some smaller pharma companies are developing agents with novel mechanisms of action (MOAs), including Switzerland-based Aphaia Pharma and Japan's Shionogi.¹⁰⁷ Implications are expected for ingredients and support services. VCs are eyeing opportunities in weight care and management via both telemedicine and coaching as consumer interest soars (figure 6).¹⁰⁸

Name	Close Date	Deal Size	Valuation	Deal Type	Location
Lark	10/13/2021	\$100	\$800.0	Late Stage	Mountain View
Calibrate	11/08/2022	\$37.5	\$365.0	Early Stage	New York
Zoe	11/01/2022	\$34.8	\$264.3	Late Stage	London
Nutrisense	06/28/2022	\$25.0	\$95.0	Early Stage	Chicago
Form Health	01/13/2023	\$22.9	\$6209	Early Stage	Boston
BooHee	11/21/2021	\$15.6	\$310.0	Late Stage	Shanghai
January Al	08/15/2022	\$13.0	\$28.8	Late Stage	Menlo Park
Nourish	01/20/2023	\$9.3	\$40.3	Seed	Austin
Intelliheath	02/15/2022	\$8.5	\$58.7	Seed	San Franciso
Veri	06/01/2022	\$7.9	\$12.5	Early Stage	Helsinki

Figure 6. Notable global VC deals for weight loss startups

Source: Pitchbook

GLP-1 proofing portfolios

While the rise of GLP-1 has created tremendous opportunities in obesity and obesity-related assets, some market leaders are also looking to GLP-1 proof their portfolios, flocking to "GLP-1-resistant" therapeutic areas like rare diseases, neurology, and oncology. Medtech companies may search for assets that are not impacted by GLP-1s or assets for which an increase in longevity could mean an increase in utilization.¹⁰⁹



Extracting value from Generative Al and emerging technologies

Uncovering the realm of possibility

Generative AI (GenAI)'s release to the public quickly amassed adoption and delighted users, enchanted by chat-enabled interfaces and powerful new large language models (LLMs).¹ LLMs are foundation models—machine learning (ML) models pre-trained on a broad dataset that can be adapted to solve a range of problems, offering new ways to build applications or other foundational models.²

Early traction for GenAl was seen from consumer releases, but GenAl is quickly showing its potential to add contextual awareness and human-like decision-making to enterprise workflows.³ This inventive era of GenAl advancement puts tremendous pressure on leaders to harness the technology's capabilities and promise, without being disrupted.⁴ In the year ahead, extracting GenAl's value and managing its risks, while maintaining trusted enterprise status, are at the forefront of many leaders' strategic priorities.⁵ Amazon CEO Andy Jassy says that GenAl could be one of the most transformative technological transformations in decades,⁶ while World Economic Forum (WEF) President Børge Brende, reminds leaders that the immense potential productivity gains underscore the need for responsible Al governance.⁷

The Winter 2024 Fortune/Deloitte CEO Survey of viewpoints—from the CEOs of some of the world's largest and most influential companies—shows there has been a marked increase in the adoption of GenAl.⁸ The majority of CEOs (57%) intend to integrate new technologies into their business models to uncover growth opportunities, with a significant portion (56%) already leveraging GenAl to enhance efficiencies.⁹

Creating competitive advantage

Increasing efficiencies and cost savings

In the next year, more than 90% of biopharma and medtech respondents surveyed by Deloitte say they expect GenAl to have some impact on their organizations.¹⁰ GenAl and other Al technologies coupled with digital transformation tools are poised to increase overall efficiencies and process innovation across many areas of the life sciences value chain (figure 1).¹¹

A top 10 biopharma company with an average revenue of US\$65-75 billion could capture between US\$5-7 billion of peak value by scaling the use of Al over 5 years. This varies depending on an organization's size.¹²

\$0.9B - \$1.2B \$1.8B - \$2.5B \$3.1B - \$4.3B \$4.1B - \$5.7B \$5.0B - \$7.0B 13% 14% 17% 19% 20% 38% 34% 33% 31% 30% 28% 21% 18% 16% 15% Year 1 Year 2 Year 3 Year 4 Year 5 Research & Development Supply chain Commercial Enabling areas

Figure 1. Average 5-year value accretion schedule of AI impact (percentage of peak value realized)

Assumptions:

01. Foundational data and infrastructure are in place to enable transformational use case development

02. Each function implements the full portfolio of transformational AI use cases (e.g., AI clinical trials, AI manufacturing, AI marketing)

Source: Deloitte, "Realizing Transformative Value from AI and Generative AI in Life Sciences," 2024.

Creating value across the value chain

Are companies making choices for GenAl today that are going to create value and advantage? While it may be too early in the journey to declare, some approaches are gaining more traction and accelerating time to value vs. others.¹³ Nearly 90% of value from the use of artificial intelligence in life sciences may be derived from three functional areas: research and development (R&D), manufacturing and supply chain, and commercial (figure 2).¹⁴

R&D represents the leading area for value opportunity at 30-45%. Al applied to novel drug identification and accelerating drug development could provide both cost savings and revenue uplift. Commercial may provide 25-35%, where marketing costs could be optimized and activities such as script utilization could be enhanced by AI. In manufacturing, supply chain, and enabling areas (including IT, HR, and finance) AI primarily provides opportunities for cost transformation through efficiency realization and vendor cost reductions.

How can organizations turn these impacts into competitive advantage? Greater speed and efficiency can enable redeployment of capital to other value creating areas. Greater effectiveness can help companies advance their science and engage their customers and patients comparatively with others. Ultimately, greater patient outcomes could be achieved.

Figure 2. Value creation breakdown by function

	Example levers impacted by Al		Value creation breakdown 40%	
Research & Developement 30–45% of value	Revenue uplift levers Time to market Revenue from drug repurposing 	Cost reduction levers Time to market Cost to pre-clinical trail	60%	
Manufacturing & supply Chain 15–25% of value	Revenue uplift levers Revenue from surplus manufaturing yield 	Cost reduction levers • # of deviations • Production cycle time	90%	
Commercial 25–35% of value	Revenue uplift levers Patient coversion rate Time to/on therapy 	Cost reduction levers • Marketing content creation • Prayer contract administration	45%	
Enabling Areas 5–15% of value	Revenue uplift levers • Reduction in contract revenue leakage	Cost reduction levers • Overall SDLC cycle time • Media / PR spend	95%	
		Cost reduction	n Revenue uplift	

Source: Deloitte, "Realizing Transformative Value from AI and Generative AI in Life Sciences," 2024.

Finding synergies: Big pharma and big tech collaborating with GenAl

In 2024, many biopharma companies are looking for novel ways to marry the rich data sets of science with the latest GenAI technologies.¹⁵ Alternatively, technology giants with advanced types of AI capabilities are looking to capitalize on the massive opportunities afforded by the life sciences and health care industry.¹⁶ By 2025, 36 percent of the world's data is estimated to be generated by life sciences and health care.¹⁷ Through GenAI, big pharma and big tech may be realizing these two sectors have more to gain from working together than by competing.¹⁸

Will GenAI create the trillion-dollar pharma company?

Evidence of tech titans' interest was on display with their formidable presence at the J.P. Morgan Healthcare Conference in early 2024.¹⁹ Many tech company executives were looking to strike new deals with biopharma for GenAI/AI technologies, including NVIDIA, whose CEO attended the conference.²⁰ NVIDIA achieved a US trillion-dollar market cap status in 2023²¹ and believes these generative technologies will also enable a drug maker to become the next trillion-dollar company.²²

Pharma companies' collaborations with tech titans for GenAl

Tech titans are working with life sciences companies on more advanced GenAI in many areas that are constantly evolving, including the following:

NVIDIA: Provides a GenAl drug discovery cloud service, BioNeMo, to biopharma companies that want to create or customize their own generative models and then offer those as a Software-as-a-Service (SaaS) model to others via cloud APIs.²³ Some of NVIDIA's pharma relationships include Amgen, AstraZeneca, GlaxoSmithKline (GSK), and Roche subsidiary Genentech.^{24,25}

Microsoft: Provides GenAl through Microsoft services, including Copilot, Microsoft 365 apps, Microsoft Azure, and Bing search engine.²⁶ Microsoft is collaborating on Al drug discovery with Novo Nordisk²⁷ and Novartis.²⁸ Some GenAl relationships in health care include Epic,²⁹ Siemens,³⁰ and health systems, like Mercy and Duke Health.³¹

Alphabet: Provides GenAl through Google services, including Gemini and Google Cloud. Its Target and Lead Identification Suite is designed to accelerate drug discovery and the Multiomics Suite to share mass amounts of genomic data in precision medicine.³² Google Cloud is working on a GenAl relationship with Ginko Bioworks, for biosecurity and engineering biology,³³ and Insmed to bring about change in the drug development and commercialization process.³⁴ Insmed built a GenAl search capability for internal records leveraging Google Vertex Al Search that also allows categorized access to external medical articles.³⁵

AWS: Gen AI on AWS Cloud allows integration with many leading foundations models—including Amazon, Al21 Labs, Anthropic, Cohere, Meta, and Stability Al—for uses such as generating new therapeutic candidates, better matching patients with the right clinical trials, powering patient engagement applications, and enhancing manufacturing oversight.³⁶ AWS is working with Novo Nordisk on protein structure prediction at scale; with Amgen on drug discovery and manufacturing;³⁷ and with Eversana to "pharmatize" Al across the life sciences industry, starting with a GenAI application for medical and regulatory content approvals.³⁸ AWS also worked with Pfizer on VOX, a proprietary GenAl platform for giving workers access to LLMs.³⁹ The company enhanced productivity by using GenAl to create first drafts of patent applications and medical and scientific content for human review and finalization.40

Democratizing a US\$1 billion investment in phenomics with GenAl models

Founded in 2013, Recursion Pharmaceuticals is a leading Al-biotech company in what is now known as "techbio," advancing a clinical-stage pipeline in data-driven drug discovery.⁴¹ Recursion uses its own operating system, Recursion OS, to turn drug discovery into a "search" problem—generating, analyzing, and deriving insight from massive biological and chemical datasets.⁴² Its phenomics platform combines imaging and artificial intelligence for rapid validation and advancement of novel oncology targets.⁴³

Looking to democratize its US\$1 billion phenomics investment, Recursion is opening up access to years of proprietary work in hopes it will "move all of us forward faster."⁴⁴ The company's first in a potential series of GenAl foundation models—Phenom-Beta—is hosted on NVIDIA's BioNeMo platform.⁴⁵ In July 2023, Recursion also received a US\$50 million investment from NVIDIA as part of a multi-year partnership to advance its Al technologies.⁴⁶ The aim is to leverage GenAl/Al technologies to benefit Recursion's own internal pipeline along with those of their partners, including Bayer for fibrotic diseases, and Roche/Genentech for oncology and neuroscience.⁴⁷

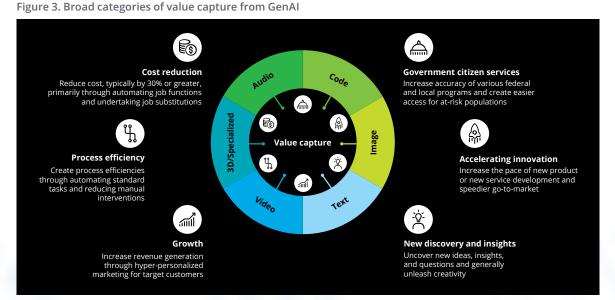
Understanding the technology to extract its value

Multimodal LLMs, the building blocks of artificial general intelligence (AGI)

Currently, multimodal LLMs are a step closer to mimicking human intelligence.⁴⁸ The ability to integrate audio, code, images, text, simulations, and videos

with GenAl is already changing the way content is being generated and delivered and will likely remodel many types of consumer, business, and health care experiences (figure 3).^{49,50}

Half of consumers surveyed by the Deloitte US Center for Health Solutions, report using GenAl in some capacity, and more than half believe GenAl could improve access to health care; 46% think it could make health care more affordable.⁵¹



Source: Deloitte, "Realizing Transformative Value from AI and Generative AI in Life Sciences," 2024.

21

Simple uses of GenAl, like generating ideas and design artifacts, can be "no regrets bets" for organizations to de-risk investments and accelerate progress when kickstarting their GenAl programs.⁵² More advanced use cases start incorporating more modalities and technologies.⁵³ Each modality, like text or video, is a potential value-driver for a use case; expanding modalities increases the potential benefits of a use case.⁵⁴

For example, a use case for unlocking cures in drug discovery may provide value-drivers through both simulations and images (figure 4). The potential benefits in this use case are GenAl's ability to analyze and learn from vast amounts of data, including images, which can lead to more targeted and effective treatments. The ability to run simulations with GenAl to select the best potential drug candidates minimizes the need for real-world iterations.⁵⁵

Because multimodal AI systems can interpret multiple types of data together, such as textual and image data, their development and validation require collaborative efforts between a number of disciplines.⁵⁶ Leaders should bring together a cross-disciplinary team of people with the domain knowledge to think creatively about potential use cases.⁵⁷ (See Deloitte's AI Institute's Generative AI Dossier to explore more use cases.)

Moving beyond use cases to a string-ofpearls strategy

LLMs and other foundation models are starting to unlock a slew of high-value applications. About twothirds of life sciences companies surveyed say they are building GenAl use cases, and 36% say GenAl will impact their strategy in the year ahead.⁵⁸

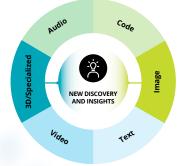
Vertical-specific use cases for life sciences are likely to command a premium due to the dependence on proprietary data. Incorporating proprietary content into a generative model can be accomplished by fine-tuning an existing LLM or training an LLM from scratch.⁵⁹ In 2024, new economies may be created for access to proprietary data and synthetic data.⁶⁰

While each individual GenAI use case may generate some improvements, stringing together multiple use cases—along with other digital tools like machine learning and Internet of Things (IoT)—could transform entire processes, and that is where the value gets unlocked. This string-of-pearls strategy could be applied to everything from research to clinical development to customer engagement and patient experience. Each individual use case connects to another use case, and another, etc.⁶¹

Figure 4. Example of a use case in drug discovery to identify new drug candidates

Unlocking the cures (New Drug Discovery/Generation)

Generative Al can be used to model the structure and function of proteins and biomolecules, accelerating the identification and validation of molecules and the creation of new drug candidates.



Issue/opportunity

Despite advancements in medical treatments, numerous diseases still lack effective solutions due to the complex, costly, and time-consuming process of drug discovery and verification. The challenge of drug development lies not just in iscovering potential treatments but also in the rigorous verification of their effectiveness. a process that is both costly and time-consuming. Compounding these issues are the unique complexities of clinical trials, which need to account for diverse populations, varied interactions with other treatments, and potential side effects. Furthermore, the rarity of some diseases creates additional hurdles due to limited data from fewer patients, making the development even more challenging.

Source: Deloitte, "The Generative AI Dossier," 2024.

How Generative Al can help

Cost reduction

The use of Generative AI in the verification of drugs during clinical development could significantly reduce costs. This is due to its ability to run simulations and select the best potential candidates for further testing, thereby minimizing the need for extensive real-world iterations.

Promoting public health

Generative AI has the potential to significantly improve public health by accelerating the discovery of better treatments and cures for diseases. Its ability to analyze and learn from vast amounts of data can lead to more targeted, effective treatments, directly benefitting patients and, by extension, society at large.

Enabling collaboration

Generative AI can facilitate improved communication and knowledge sharing across research groups. It can process and make sense of data from various sources, breaking down data silos and opening new opportunities for collaboration and innovation in experimentation.

String-of-pearls strategy in action, GenAl in scientific research

Thinking of use cases in the context of workflow, functional area, and greater mission to be accomplished can help assemble a string of use cases. Each "pearl" should have some major contribution that will make the main goal possible to achieve, thereby enhancing the power of the whole.⁶²

String-of-pearls for expanding scientific research productivity and global collaboration

How can GenAl help?

ά

- 1. Serves as a brainstorming research partner, providing the ability to search a broader knowledge base, including proprietary data
- 2. Summarizes scientific literature for meta-analyses⁶³
- 3. Processes and makes sense of data from various sources
- 4. Breaks down silos, to facilitate communication and knowledge sharing across research groups and geographies
- 5. Assists in writing research papers, grants, literature reviews, and non-technical summaries of data
- 6. Creates presentations in multiple modalities
- 7. Translates work, making it shareable across geographies (figure 5)⁶⁴

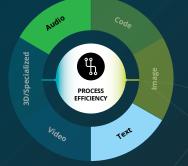
Figure 5. One use case in the string-of-pearls for expanding scientific research collaboration

Language translation at scale (Content localization)

Gen Al can be used to quickly and easily scale content across regions by translating and converting text and audio into regional languages.

Issue/opportunity

The ability to create and translate content at scale can be a competitive differentiator for multinational enterprises, but it can also command significant time and resources, and rapid, on-demand translation may be difficult to achieve.



How Generative Al can help

Tools for custom localization and quality assurance Generative AI can be used to help organize and manage complex file types, analyze content before translation to optimize localization, and integrate glossaries, term bases, and language tools into workflow.

Content personalization across industries Al-powered content personalization can supercharge localization efforts by improving engagement, building brand lovalty, and increasing conversions.

Speech recognition during translation Generative AI can be leveraged to enable voice user interfaces (VUI), transcribe video and audio content into text, and simultaneously translate spoken content into the target language.

Source: Deloitte, "The Generative AI Dossier," 2024

How can the language translation use case be expanded to provide more than two value-drivers of text and audio? GenAI could not only convert text to audio in multiple languages, but also generate a supporting video in another language—adding another value-driver to support sharing content across geographies and on more platforms.

Adopting an evolutionary AI mindset

As leaders start looking beyond siloed pilots and individual use cases, they could consider how GenAI can be part of an enterprise-wide transformation thatnot only fundamentally changes the way work is done and value is created, but also addresses compliance, privacy, regulation, and trust.⁶⁵ Successfully driving large-scale AI transformation requires an evolutionary mindset across the AI journey (figure 6).

Integrating GenAl into the enterprise tech stack

Ultimately, decision-makers should develop a strategy that harmonizes its existing AI enterprise strategy with GenAI, while considering GenAI's capabilities and limitations.⁶⁶ Getting the most from GenAI may require enterprise-wide infrastructure and platforms spanning the entire tech stack.

This includes secure cloud infrastructure, foundation models, modernized data platforms that manage high quality, context-rich data, and low-code/no-code platforms—to build and scale applications, in addition to establishing practices such as Large Language Model Ops (LLMOps) and Cloud Cost Management.⁶⁷

Foundation models, the model layer of GenAl

Foundation models differentiate the GenAl tech stack from previous AI (figure 7).⁶⁸ Just as Microsoft's Win32 offers APIs for developers to access baselevel hardware and OS functions, the model layer is designed to connect application developers to optimized hardware for adoption and democratization of GenAl.⁶⁹ Experts say foundation models will form the basis of GenAl's future in the enterprise.⁷⁰

These foundation models are often available to developers via closed and open APIs, where developers can fine-tune them with additional training data to improve context, relevance, and performance for specific use cases and verticals.⁷¹ In the model layer, closed-source model providers, like Cohere and Google host and manage models built on a vast data corpus and charge for consumption. Open-source models providers, like Meta and Stability.ai, are managed by communities and are monetized when they are finetuned or are based on usage costs as a function of the size of a company.⁷²

Figure 6. Al value journey



Mindset evolution

Move beyond the end less cycle of near term proof of concepts, and place long term bets on Al in key areas



Leadership

evolution Goal leaders against measurable Al targets and value goals in order to drive Al evangelism and accountability



Investment evolution

Treat Al investments as core enablers of enterprise business strategies and not as experimental investments



Cultural evolution

Al should not be looked at like a tool, but as a skill that all employees will need to possess to maximize efficiency

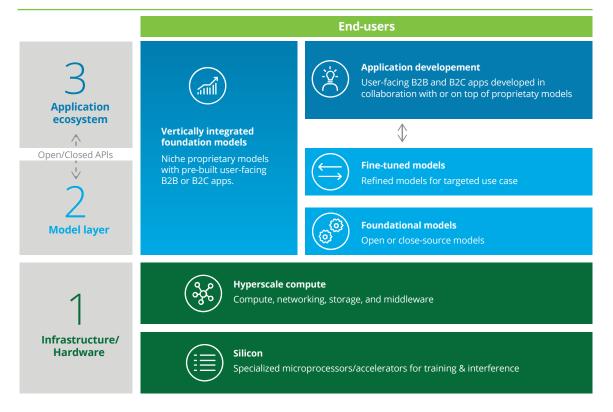


Execution evolution

Evolve beyond front and back office methods and adopt a "two in the box" approach where business & IT are goaled together

Source: Deloitte, "Realizing Transformative Value from AI and Generative AI in Life Sciences," 2024.

Figure 7. GenAI Tech Stack



Source: Deloitte, "A new frontier in artificial intelligence," 2023.

Establishing operational efficiencies

Once these models are built, organizations need to establish operational capabilities around LLMOps. LLMOps focuses on unique needs of these models: compute, transfer learning, human feedback, tuning cost/performance, new metrics, prompt engineering, and building LLM pipelines. LLMOps tackles complexity of development of LLMs for efficiency, scalability, and risk reduction while scaling the applications into production.

In addition to LLMOps, another critical component is cloud cost management. This enables organizations to leverage the potential of GenAl while optimizing cloud resource consumption and maximize investments.

Managing risks, setting up the right base model

Deploying on premises (on-prem) and private LLMs

There are risks in deploying GenAI models across the enterprise, particularly LLMs, and there are several ways they can be deployed:

- Via a service provider, as a SaaS model, avoiding any configuration or installation issues
- Deployed on an organization's private cloud or network, "on-prem," enabling control and management of API configuration⁷³

On-prem LLMs are installed on the organization's infrastructure and available to users who have access to the organization's network and the application. Some on-prem systems are isolated or "air-gapped" from open access to the internet but may be connected via secure means.

In 2024, some life sciences companies will also be looking to private LLMs for a walled garden to protect their data from going into the public domain and to control costs.⁷⁴ GenAl trained from a private LLM operates within a controlled environment and the dataset can be curated to align with specific guidelines, quality standards, and desired outcomes.⁷⁵ Companies that build solutions on private, rather than general purpose, LLMs could also have the most impact.⁷⁶

Managing LLMs with orchestration startups

As more organizations put GenAl into action and face a myriad of choices, orchestration startups are predicted to play an outsize role in 2024. These startups are attracting significant venture capital interest⁷⁷ and designed to orchestrate the many tasks of managing LLMs, including:

- Simplifying model selection
- Choosing and fine-tuning models
- Integrating multiple LLMs into a single service
- Deploying applications at lower costs
- Creating platforms that democratize access to LLMs⁷⁸

Managing regulatory uncertainty, instituting governance

Closing the AI trust gap

The capability many people find so captivating is GenAl's ability to mimic human thinking and behavior. Of course, human thinking and behavior aren't always perfect, predictable, or socially acceptable—and the same is true for technology.⁷⁹ Experts say keeping humans in the loop remains critical to check and validate the accuracy of AI and to address problems as they arise.⁸⁰

Society expects guardrails to be in place so people can trust what AI has to offer.⁸¹ Trust is not an inherent quality of AI but instead the product of AI governance, risk mitigation, and the intentional alignment of people, processes, and technologies across the enterprise.⁸²

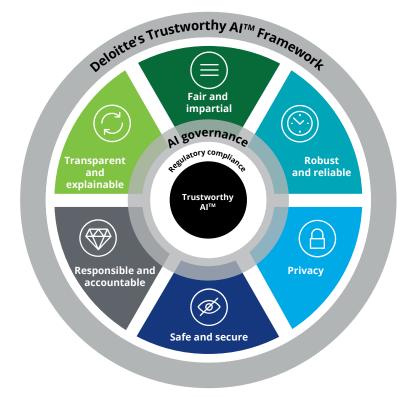
Al-experienced executives Deloitte surveyed across industries globally in December 2023 expressed a variety of concerns about GenAl risks, including the need to:

- Manage hallucinations and model bias,
- Assess potential intellectual property issues, and
- Ensure transparency and explainability.83

By 2026, more than 80% of enterprises are predicted to be using GenAl and/or deploying GenAl-enabled applications in production environments.⁸⁴ Business users should have a real understanding of GenAI and keep end users in mind--not rely solely on AI engineers and data scientists to contend with the risks and the consequences of trusting a tool.⁸⁵ Uncertainty around regulatory and legal challenges is expected to affect the development of the overall market.⁸⁶ According to one survey of technologists, 41 percent say that they are concerned about the ethics of AI tools that their company uses.⁸⁷ In another study of consumers and buyers in 25 countries, more than half of respondents don't trust their companies to use AI ethically.⁸⁸ Almost 70 percent of these respondents believe advances in AI make it even more important to be able to trust companies.89

Organizations can complement innovation with a strategy that also builds customer trust and brand equity. Deloitte developed its Trustworthy AI Framework to help organizations adhere to emerging regulations (figure 8).⁹⁰





Source: Deloitte, "Trustworthy AI," 2022.

Private: Privacy is respected. User data is not used or stored beyond its intended and stated use and duration and users are able to opt-in/out of sharing their data.

Transparent and explainable: Users understand how technology is being leveraged, particularly in making decisions; decisions are easy to understand, auditable, and open to inspection.

Fair and impartial: The technology is designed and operated inclusively—for equitable application, access, and outcomes.

Responsible: The technology is created and operated in a socially responsible manner.

Accountable: Policies are in place to determine who is responsible for the decisions made or derived with the use of technology. Because an AI model has no autonomy or intent, it cannot be held accountable in any meaningful sense.⁹¹

Robust and reliable: The technology produces consistent and accurate outputs, withstands errors, and recovers quickly from unforeseen disruptions and misuse.

Safe and secure: The technology is protected from risks that may cause physical, emotional, environmental, and/or digital harm to individuals or communities.⁹²

Appointing a chief AI officer (CAIO)

Forward-thinking enterprises are already appointing a chief Al officer (CAIO) to lead their business visions and manage reputational, regulatory, and legal risks.⁹³ An effective Al governance framework can help identify potential risks and gaps in capabilities, validate performance, and safeguard the business.⁹⁴

While AI shares some practices with IT governance, it is a distinct discipline that benefits from both technical and non-technical stakeholders.⁹⁵ The US government is expecting US federal agencies to appoint CAIOs and introduce new governance approaches to ensure their use of AI is lawful, secure, and transparent.⁹⁶

Of particular concern for life sciences is that LLMs have the potential to pose substantial risk with respect to proprietary or sensitive information that passes through these systems, despite current safeguards. Moreover, when existing foundation models are fine-tuned with a company's own data, experts say companies should double down on data governance, especially if an outside vendor is used for fine-tuning.⁹⁷

Companies may also consider creating a "sandbox," an isolated environment that allows employees to explore the capabilities of GenAI tools without sharing their


prompts or the data with developers. Developers, as well as users, need to apply monitoring and feedback processes—helping ensure quality of the outputs generated and to encourage continuous improvement while companies determine what level of transparency is best.⁹⁸

Anticipating future regulatory challenges

A string-of-pearls approach could also be utilized effectively in the context of regulatory—by aligning multiple technologies and geographies for a harmonized regulatory environment.⁹⁹ While a global set of regulations may not be feasible, the potential of global guardrails based on countries' regulatory approaches may provide regulatory clarity and could be beneficial.¹⁰⁰ A global collaborative and clarity of the regulatory environment can help accelerate the AI journey and adoption across regions.¹⁰¹


Research finds AI-experienced directors and C-suite executives are looking for more regulation and collaboration globally (figure 9).¹⁰² A rapidly changing regulatory landscape and the speed of GenAI innovation can create a challenging environment for those building technologies and those looking to manage them.

Figure 9. Leader support for GenAI regulation and collaboration



78% more regulation

Agree the widespread proliferation of generative Al tools / applications will require **more regulation** of Al by governments



72% more collaboration

Agree there is not enough **global collaboration** with respect to ensuring the responsible development of all Al-powered systems

Source: Deloitte, "State of Generative Al in the Enterprise," January 2024.

Some LLMs and foundation models are already testing the limits of regulations, including the EU's Digital Services Act.¹⁰³ Companies can incur risks if they do not have safeguards that help ensure that these technologies are used effectively, responsibly, and legally.¹⁰⁴

Almost half of organizations (47%) responding to the State of Generative Al in the Enterprise, survey report monitoring regulatory requirements as part of their risk management efforts. Many express concerns that widespread use of GenAl will concentrate power and increase economic disparity.¹⁰⁵

2023 saw lawmakers agree on a vision. But in 2024 we can expect to see policies start to morph into concrete action and tech companies being held accountable. In particular, the emphasis is expected to be on content labeling, watermarking, and transparency.¹⁰⁶

United States: The US set out its most sweeping set of AI rules and guidelines in an Executive Order (EO) issued by the US government on 30 October 2023.¹⁰⁷ In addition to AI safety and security, it includes a requirement that developers share safety test results for new AI models with the US government if the technology could pose a risk to national security. However, the EO lacks specifics on how the policies will be enforced.¹⁰⁸ Some highlights of the EO include:

- Labeling guidance: Requires the US Department of Commerce to develop guidance for labeling Algenerated content in hopes that labeling the origins of text, audio, and visual content will make it easier for consumers to know what's been created using Al online.
- Labeling and watermarking tools: Asks Al developers to develop labeling and watermarking tools that federal agencies may also adopt. Stakeholders say there are currently no fully reliable ways to label text or investigate whether a piece of content was machine generated. There is also no requirement to use these tools.¹⁰⁹

In 2024, the new US Artificial Intelligence Safety Institute will be responsible for executing most of the policies called for in the order. Similar to the EU's AI Act, we are likely to see an approach that grades AI by type, uses, and the level of risk they pose.¹¹⁰

European Union: The world's first comprehensive law is the EU AI Act.¹¹¹ The new rules establish obligations for GenAI/AI providers and users depending on their level of risk. Many AI systems may pose minimal risk, but the European Parliament believes they need to be assessed.¹¹² Critical infrastructure and other high-risk organizations are required to do AI risk assessments and adhere to cybersecurity standards.¹¹³

Al systems that pose "unacceptable risk" are those that are considered a threat to people and will be banned (there may be some exceptions for law enforcement).¹¹⁴ Critical infrastructure and other high-risk organizations will need to do Al risk assessments and adhere to cybersecurity standards.¹¹⁵

GenAl technologies that are general purpose, like Gemini by Google and ChatGPT, have transparency requirements to:

- Disclose that the content was generated by AI
- Design the model to prevent it from generating illegal content
- Publish summaries of copyrighted data used for training¹¹⁶

With limited-risk AI systems, transparency requirements call for providing enough information to allow users to make informed decisions. Users must be able to understand that they are interacting with an AI and have an opportunity to decide whether they want to continue using it or not.¹¹⁷

Most importantly, the EU AI Act ushers in binding rules on transparency and ethics.¹¹⁸ Companies building open-source AI models are exempt from most of the AI Act's transparency requirements, unless their models are as computing-intensive as GPT-4.¹¹⁹ As other countries decide on policies, the EU's comprehensive regulations are poised to serve as a blueprint for overseeing the technology,¹²⁰ and tech companies are likely to have two years to implement the rules.¹²¹

Singapore: Another blueprint being looked at around the world is Singapore's approach to AI governance that was initiated in 2019.¹²² IMDA, Singapore's Information Media Development Authority, recently developed "AI Verify," an AI governance testing framework and software toolkit to support the current state of AI.¹²³

As governments continue to chart the course to mitigate Al's risk to society, enterprise-wide risk awareness—including Al literacy and individual responsibility—will play an increasing role in dayto-day operations with the advent of GenAl. To promote the necessary Al understanding, ClOs and business leaders could support business users with resources, enhance existing workforce training and learning sessions, and foster an enterprise culture of continuous learning.¹²⁴

(See more at Deloitte's Al Institute.)

Looking ahead

To move beyond proofs-of-concept and scale, companies may need to upgrade enterprise technology and integrate GenAl into redesigned work processes. Organizations should identify where GenAl might make the most impact and build incremental digitization, moving beyond basic productivity use cases to higher order opportunities, such as new, differentiating services or business models.¹²⁵ In addition, a sound governance model can help drive adoption, ensure accountability for outcomes, and help to realize value.¹²⁶

Strategy questions for life sciences and medtech stakeholders regarding GenAI

- 01. Does our organizational approach to GenAl have a value creation and advantaged mindset?
- 02. How can we best scale up and build a foundation for longer-term value creation?
- 03. Are we sufficiently diversified in terms of the ecosystem partners we are working with? There are multiple different solutions and capabilities—how do we balance focus and diversification?
- 04. What guardrails does our organization need to ensure responsible use of GenAl and how do we stay aligned with shifting societal expectations?
- 05. What do we need to do to ready our talent and organization to adapt to transformed ways and technologies?



Pricing pressures rising globally, threats of impacts on R&D innovation worldwide

Accelerating medicines spending

Drug spending and growth is expected to accelerate globally over the next few years but varies across countries.¹ Spending for medicines is largely correlated with degrees of economic development and should be considered in the context of a country's overall health care expenditures² and health expenditures in the context of GDP.³ Use of medicines is typically higher in higher income countries than in lower income countries (figure 1).⁴

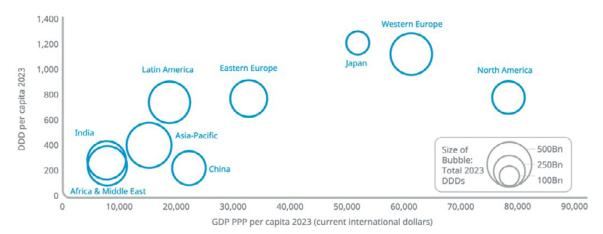
Some countries are more volume driven, while others are focused on the adoption of innovation in medicines.⁵

Specialty medicines are projected to represent more than 40% of global spending by 2028, with more than half of total spending in leading developed markets.⁶

Both population-driven volume growth—and a shift in the mix of medicines to higher cost products—is expected in North America, Eastern and Western Europe, Latin America, Africa, and the Middle East over the next five years. At the same time, China's drug spending looks to be less volume-oriented and more focused on expanding access to novel drugs, while Japan's spending is not likely to change as innovation is offset by annual price cuts.⁷

Figure 1. Per capita use of medicines

Defined Daily Doses (DDD) per capita by region compared to per capita gross domestic product (PPP), current international dollars



Source: IQIVIA Institute, December 2023; The World Bank, July 2023; International Monetary Fund, October 2023

Drug pricing pressures worldwide

Drug pricing and value continue to come under scrutiny as pricing pressures are being felt globally.⁸ In 2024, government-mandated pricing pressure and controls are expected to play an increased role in the affordability and accessibility of certain medicines.⁹ It's a complex topic, governed in wide ranging ways across the world, and requires taking multiple stakeholder perspectives in balance.

Direct drug pricing negotiations by the US government are underway for the first time in the US.¹⁰ While the US government has a range of policy initiatives aimed at addressing drug pricing, the health care provisions of the Inflation Reduction Act (IRA)¹¹ are raising concerns among some drugmakers.¹²

In Europe, there is similar price consciousness. For example, in the UK, a new price regulation agreement– the voluntary scheme for branded medicines pricing and access (VPAS)—was reached to control the level of spending on innovative drugs.¹³ VPAS sets a cap on the total allowed sales value of branded medicines to the UK National Health Service (NHS) on an annual basis.¹⁴ The cap grows at an agreed rate of 2% per annum, but any medicine sales above the cap are required to be paid back to the UK Department of Health and Social Care (DHSC) via a levy.¹⁵

In Asia, Japan has steadily reduced prices every other year, ranging from around 2% to 9.4% after the latest fiscal year-over-year (FYoY) 2023 review.¹⁶ China is leveraging its large population for its volume-based procurement strategy, significantly reducing prices while saving approximately US\$36.3 billion at the end of 2021.¹⁷

Developed-world concerns around drug pricing are pushing the unaffordability of medicines to the top of the global health agenda as discussed at the World Health Assembly (WHA) in 2023.¹⁸ Less-developed countries have voiced concerns over unaffordability of medicines for their health systems for decades. In 2024, the Access to Medicines Foundation is enhancing regulatory coordination in low- and middle-income countries (LMICs). The organization's updated biennial report is expected in 2024 and is expected to assess how pharma companies monitor the number of patients with access to their essential health care products in LMICs.

Implications of the US Inflation Reduction Act

The impact of pricing and access to medicines leads the list of concerns of more than half of US life sciences companies in 2024, according to a survey by Deloitte US.¹⁹ Over the next five years, the IRA is expected to have implications for how the industry makes decisions and allocates resources in both research and development (R&D) and commercial efforts with corresponding implications for access to drugs across the world. The US holds almost a 43% share of the global pharma market and is home to some of the largest pharma companies worldwide.²⁰

The IRA may have a positive effect for patient affordability given reduced out-of-pocket expenses for patients in Medicare Part D, and negotiated drugs are expected to be provided to patients at the negotiated price. Furthermore, smoothing is slated to begin in 2025, capping Medicare Part D out-of-pocket prescription drug costs at \$2,000 annually.²¹ As a result, it's anticipated that there may be major changes to commercial insurance design over the next few years, including pressures to incorporate patient outof-pocket costs on net vs. list prices. There can be material implications for drug companies with respect to gross-to-net, total molecule value particularly for negotiated assets, price adjustments, and capital allocation for R&D and business development (BD).

A downstream effect is expected from the IRA on the operations and financials of health insurance plans, pharmacy benefit managers (PBMs), pharmacies, employers, hospitals, health systems, and other providers in the US. The price-negotiation provisions, for example, will likely impact the drug-acquisition price for providers and pharmacies and their reimbursement rates, in addition to rebates. Amongst all the players, the effects of lower negotiated prices put pressure on business practices.²²

There may also be unintended consequences, such as differences for small molecule vs. biologic drugs as well as orphan drug dynamics (multiple vs. single orphan drug exclusion). Several negotiated drugs expect to have generics/biosimilars introduced within 12-24 months or less. In order to not create financial incentives that could deter biosimilars from entering the market, the IRA provides for a delay in selecting drugs for negotiation.²³

Government's in-depth reviews on the drugs selected

An in-depth review of the first 10 drugs selected for negotiation is provided by the US Department of Health and Human Services (HHS)—the "Medicare Drug Price Negotiation Program: Understanding Development and Trends in Utilization and Spending for the Selected Drugs." Drugs selected represent nearly 20% of spending in the Medicare Part D drug benefit and were approved by the FDA more than seven years ago.²⁴

According to the report, prices for the 10 drugs selected had more than doubled from 2018 to 2022, from US\$20 billion to about US\$46 billion, an increase of 134%.²⁵ In addition, the rate of growth in spending for these 10 drugs was more than three times as fast as for all Medicare Part D drugs over the same period.²⁶ List prices being negotiated factor into both insurance premiums and patient out-of-pocket costs.²⁷

First 10 drugs selected for price negotiations

Drugs selected represent nearly 20% of spending in the Medicare Part D drug benefit and were approved by the US Food & Drug Administration (US FDA) more than seven years ago.²⁸ In 2024, the US administration is moving forward on seeking price cuts for 10 drugs covered by US Medicare that are commonly prescribed to older and disabled Americans; another 60 will be negotiated by 2029 (figure 2).²⁹ The first round includes medications for diabetes, heart-failure, arthritis, psoriasis, Crohn's disease, ulcerative colitis, blood thinners, and treatment for blood cancers. "Orphan" drugs for rare diseases, which treat conditions affecting fewer than 200,000 people, were excluded.

Drugs purchased at pharmacies under Medicare Part D are part of the first two years of negotiations, with Medicare Part B drugs, those administered by doctors, being added in 2028. Prices for the first 10 drugs are expected to be revealed by September 2024.³⁰

In addition to the drug negotiation program, the IRA requires drugmakers that sell drugs through Medicare to pay rebates to the US government for drugs increasing in price faster than the rate of consumer inflation. As part of the rebate provision, prices for 48 prescription drugs included in Medicare Part B beneficiary coinsurances may be lower starting between 1 January 2024–31 March 2024.³¹

Government view, focus on cost savings

The drug negotiation program is estimated to potentially save Medicare US\$100 billion³² of the US\$237 billion in overall savings projected for the IRA's drug pricing provisions over the next decade.³³ The US government believes Americans should not be paying two to three times more than what people

Figure 2. First 10 drugs up for Medicare price negotiation cuts in 2024

Drug	Type of medication	Pharma company
Eliquis	Blood thinner	Pfizer and Bristol Myers Squibb
Xarelto	Blood thinner	Janssen Pharmaceuticals, Inc., part of Johnson & Johnson, and Bayer
Jardiance	Diabetes, heart failure	Boehringer Ingelheim and Eli Lilly
Januvia	Diabetes	Merck & Co.
Farxiga	Diabetes, chronic kidney disease	AstraZeneca and Bristol Myers Squibb
Novolog	Diabetes	Novo Nordisk
Enbrel	Arthritis, psoriasis	Immunex, a subsidiary of Amgen
Stelara	Psoriasis, Crohn's disease, ulcerative colitis	Janssen Biotech Inc., part of Johnson & Johnson
Entresto	Heart failure	Novartis
Imbruvica	Cancers of the blood	Pharmacyclics, an AbbVie Company, and Janssen Biotech Inc., part of Johnson & Johnson

Source: US Department of Health and Human Services

in other Organisation for Economic Co-operation and Development (OECD) countries pay for the same drugs—even when accounting for rebates and discounts.³⁴

A recent US Senate Health, Education, Labor, and Pensions (HELP) Committee staff report highlighted the high cost of drugs in the US compared to other countries.³⁵ The issue is complex, and there are many variables to consider. For example, HELP's focus is on gross prices that are part of the negotiations. Manufacturer gross drug prices for brand name originator drugs are significantly higher in the US than other countries—422 percent of prices in comparison countries in 2022.³⁶

What the drug manufacturer receives, the "net" price, can be up to 75% less. Negotiated and statutory rebates to third-party payers are the largest share of gross-to-net differences.³⁷ In the first three quarters of 2023, net prices for brand-name drugs dropped for the sixth year in a row, with real, inflation-adjusted net prices falling -7.4% in 2023.³⁸

Comparisons of gross prices shape public perception, and for 158 million Americans with employer-based

plans, premium contributions and out-of-pocket costs, like those for prescription drugs, are taking up an increasing portion of US household budgets.³⁹ The US government increases demand for prescription drugs by subsidizing employment-based health insurance in addition to being the primary funder of basic research in biomedical sciences.⁴⁰

Pharma industry view, focus on pharmacy benefit manager reform

Drug manufacturers point to PBMs as needing significant reform.⁴² A concern for the Pharmaceutical Research and Manufacturers of America PhRMA is that the US government's policy presents barriers to transparency and accountability. Prescription drugs are the only part of the US health care system where the difference between list and net prices is monetized as rebates that are redistributed via intermediaries to payers.⁴³ PhRMA President and CEO Stephen Ubl says reforms should shift focus to ensure that rebates companies negotiate with intermediaries (like PBMs) are passed onto patients at the pharmacy counter.⁴⁴

PBMs were introduced into the system to manage benefits for health plans, and while they were

Where does the money go? Gross-to-net price differences

A drug's net price represents the actual revenues that a manufacturer earns from a drug after paying rebates, applying discounts, and other reductions.⁴¹ Gross-to-net price differences for brand-name drugs include:

- Rebates, discounts, and fees to commercial payers and plans
- Rebates and coverage gap discounts in Medicare Part D
- Rebates to the Medicaid program
- Discounts under the 340B Drug Pricing Program
- Manufacturers' payments to drug channel participants, including administrative and other fees to PBMs as well as fees and discounts to pharmacies, wholesalers, and other purchasers
- Patient assistance and copayment support funds

supposed to lower health care costs,⁴⁵ manufacturers' list prices actually increased to accommodate rebates.⁴⁶ PBMs' use of pharmaceutical rebates allows multiple players in the supply chain to potentially benefit financially at the expense of patients and control patients' access to certain drugs.⁴⁷ In addition, PBMs own their own pharmacies, and many believe this ownership creates huge conflicts of interest—hurting competition and distorting pricing.⁴⁸

The US House of Representatives launched a report in 2023 that found:

- PBMs often require burdensome prior authorization that may cause lengthy delays to approve prescriptions.
- With lengthy delays, some patients may suffer, and even die, while they await authorization.⁴⁹
- Some patients first have to fail to respond to a more expensive drug, even if a cheaper alternative exists because the PBM may have a financial incentive to compel the more expensive drug.⁵⁰

Provisions in the US Department of Health & Human Services (HHS) November 2020 final rule on pharmacy benefit managers' rebates should eliminate rebates in favor of point-of-sale discounts in the Medicare Part D and Medicaid managed care organization programs.⁵¹ Essentially, the rule is designed to remove the anti-kickback safe harbor for rebates.⁵² However, implementation of the rule was deferred, and the IRA has extended the time to implement the rule until 2032. ⁵³

Industry stakeholders are also concerned about the disproportionate power and influence of the three largest PBMs that control over 80% of all prescription drug access and reimbursement in the US.⁵⁴ In 2022,

these PBMs excluded more than 1,150 medicines from their standard commercial insurance formularies, representing a nearly 1,000% increase in exclusions since 2014, including medicines that would provide patients needed treatments at lower costs.⁵⁵

Experts say out-of-pocket costs for many patients have risen as leading PBMs logged double-digit profit growth.⁵⁶ Enforcers, like the US Federal Trade Commission (FTC), and lawmakers in Congress have started focusing on PBMs with hearings and bills, and PBMs will likely remain on the hot seat.⁵⁷

"The US is the only country where our members are capturing less than 50 cents on the dollar of the list price of the medicine, with the rest being absorbed very efficiently by other actors in the supply chain."

-Stephen Ubl, President and CEO of PhRMA⁵⁸

Drug pricing in the context of per capita health expenditures and GDP

The US spends considerably more per capita on health expenditures than peer nations, spending about US\$12,500 in health expenditures per capita, with a GDP per capita of approximately US\$77,000 in 2022 (figure 3).⁵⁹ Switzerland and Germany have the next highest health expenditures per capita, at about US\$8,000 each per capita in 2022; GDP per capita in 2022 was higher for Switzerland at about US\$90,000, and close to US\$67,000 in Germany.⁶⁰

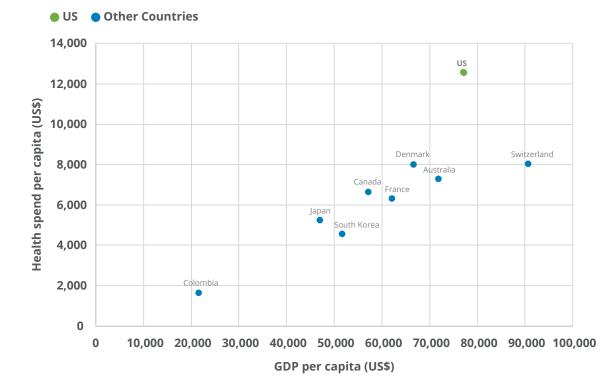


Figure 3. GDP per capita and health consumption spending per capita, US dollars, 2022 (current prices and PPP adjusted),

Source: Petersen KFF Health Tracker, analysis of OECD data

As an example of the wide range in prices paid for essential medicines across the world, n 2019, the median price paid for 60 tablets of the blood thinning medication Eliquis by a sample of private health insurers was US\$440 in the US, US\$162 in Switzerland, and US\$96 in Germany in 2019 (figure 4).⁶¹ The price in the US was 4.5 times more than in Germany.⁶²

The Bristol Myers Squibb (BMS) customer savings and support webpage promotes that Eliquis is covered by 90% of commercial and Medicare Part D plans, but

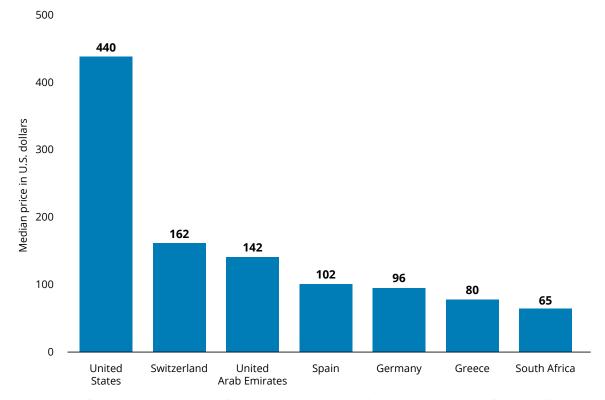
out-of-pocket copays vary. The webpage offers a US\$10 copay card to apply towards any copay for patients deemed eligible to receive it, which could be those who have insurance and still have a copay or those without insurance.⁶³

Discounted prices advertised for 60 tablets of Eliquis by GoodRX, available to consumers from leading pharmacies in the US, are in the range of about US\$592 to US\$626—a savings of 9% to 17% off the retail price.⁶⁴ GoodRX's discount and coupon prices are based on contracts between a pharmacy (or pharmacy purchasing group) and a PBM that provide the prices and are a best estimate.⁶⁵ Some patient assistance programs (PAPs) also provide those with limited incomes access to free or low-cost prescription drugs from the drug manufacturer.⁶⁶

As we point out in the patient section of this outlook, some patients do not even know who manufactures

their drugs, and more than one company is associated with many drugs. Finding the best available price and discount is not just a patient problem, it can become an administrative cost and burden on health care professionals (HCPs), pharmacists, communities, and the health care system as a whole if patients cannot afford the medicines they need and risk suffering additional health consequences.⁶⁷

Figure 4. Median prices paid for Eliquis by a sample of private health insurers in select countries in 2019



Notes: Prices are for Eliquis (apixaban 5mg) – 60 pills. The source compared the median prices paid by a sample of private health insurance companies for 34 specific health care services in 11 countries in 2019. Health cost comparisons among various countries are complicated by differences in sectors, fee schedules, and prices may not be representative of prices paid by other plans in that market. The limitations were minimized by selecting services with very specific definitions and wording survey questions to match the procedures that are the basis of the US payment system.

Source: Statista, 12 August 2022

CMS hosts patient "listening sessions" in support of Medicare negotiations

Concern about high copays were expressed at the patient listening session for Eliquis—hosted by the US Centers for Medicaid and Medicare Services (CMS)—and open to the public online.⁶⁸ These livestreamed listening sessions are opportunities for patients, patient advocacy groups, caregivers, and others to provide feedback on the values of particular drugs.⁶⁹ Ten sessions were held in Q4 2023, one for each drug being negotiated.⁷⁰

Transcripts for the sessions are available on the CMS website,⁷¹ including a transcript for the Eliquis session.⁷² One medic, representing Doctors for America as its Vice Chair for Access to Affordable Care, points out that high copays for Eliquis are not insignificant for seniors on a fixed income.⁷³

Area of high public interest and opinion

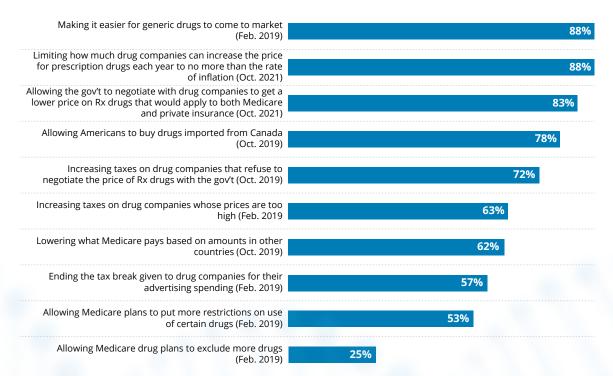
The pharma sector faces growing public scrutiny and media attention regarding drug pricing transparency and affordability.⁷⁴ More than 900 name brand drugs have price increases taking affect at the beginning of 2024.⁷⁵ But the median wholesale acquisition cost (WAC) increase of 4.7% is now the lowest percentage increase in more than a decade, down 0.1% from 2023.⁷⁶

Many believe the pharmaceutical industry is viewed unfavorably due to the rising (and total) cost of prescription drugs.⁷⁷ Research organizations have been polling public opinion in the US for decades,⁷⁸ and 93% of Americans feel drugmakers would still make enough money if prices were lowered.⁷⁹

A 2023 poll found that 82% say the cost of prescription drugs is unreasonable, and almost three-quarters of Americans feel there should be more regulation to limit the price of drugs.⁸⁰ An end of the year 2022 poll queried Americans regarding support of various proposals for lowering drug costs (figure 5).⁸¹

Figure 5. Tracking US public opinion on drug cost regulation, November-December 2022

Percent who favor each of the following actions that would keep prescription drug costs down:



Source: KFF Health Tracking Poll (29 November-8 December 2022)82

Reducing the price differences between the US and other countries

Reductions in administrative burdens and drug costs could substantially reduce the difference between US and peer nation health spending.⁸³ While drug manufacturers say price cuts can negatively affect innovation,⁸⁴ the US government's view is that companies spend more on stock buybacks and dividends than they do on research and development (R&D).⁸⁵ Accordingly, the IRA has tax implications, including a 1% share buyback excise tax and a corporate alternative tax of 15% for companies meeting the thresholds.⁸⁶

Pharma industry view, focus on innovation

According to PhRMA, members want to get patients access to the medicines they need, but believe the IRA is a threat to innovation and collaboration.⁸⁷ PhRMA member companies have more than doubled their

annual investments in the search for new treatments and cures over the last decade.⁸⁸

From discovery to launch, drug manufacturers spend an average of US\$2.3 billion to bring a new drug to market.⁸⁹ The top 20 global pharmaceutical companies collectively spent US\$139 billion on R&D in 2022.⁹⁰

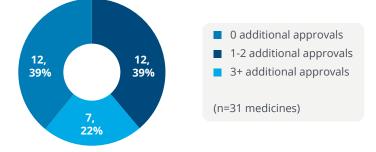
PhRMA states that the IRA ignores the nature of the R&D process by not considering:

- Innovations that occur past the time of their first USFDA approval (figure 6)—new uses for medicines, new patient populations, new formulations, and new dosage forms.
- The real-life impact new drugs and treatments can have on patients.
- The increase in therapeutic value over time as medicines are approved for new uses—such as in new patient populations, for use with new diseases or new stages of disease.⁹¹

Figure 6. IRA's price setting impact on cancer medicines, research from the Partnership for Health Analytics and Research (PHAR)

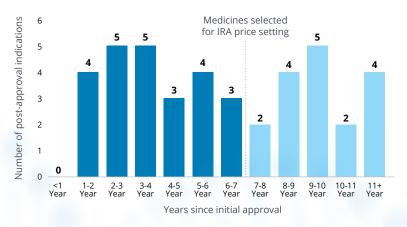
Number of cancer medicines by number of post-approval indications

For small molecule oncology medicines receiving initial FDA approval between 2006-2012



Timing of post-approval indications

For small molecule oncology medicines receiving initial FDA approval between 2006-2012



Source: PhRMA, research from PHAR

Lawsuits argue the constitutionality of the pricing negotiation framework

As part of the IRA, a new US excise tax, ranging from 65%-95% on all US sales by a pharmaceutical manufacturing company, may potentially be applicable to pharmaceutical manufacturers who do not enter into a negotiation program with the US government to determine maximum prices.⁹²

While all the companies representing the first 10 drugs selected signed agreements to negotiate,⁹³ PhRMA, drugmakers, some patient advocacy groups, and others, initiated lawsuits against the constitutionality of the measure. ⁹⁴ The Global Colon Cancer Association (GCCA) joined PhRMA's lawsuit because it believes that the IRA could thwart progress in colon cancer research that is affecting more Americans under 50.⁹⁵ According to GCCA Executive Director Andrew Spiegel, "The IRA is implementing a process where patient voices and concerns have no real seat at the table." ⁹⁶ He says patients deserve better, and that's why GCCA joined in the lawsuit.⁹⁷

As of 1 May, the courts have rejected the PhRMA lawsuits including one brought by AstraZeneca⁹⁸ signaling that the pharmaceutical manufacturers may not secure legal protections. However, PhRMA filed an appeal,⁹⁹ and a federal judge in New Jersey is permitting four other drugmakers—BMS, Novo Nordisk, Novartis, and Johnson & Johnson—to combine their arguments.¹⁰⁰ Additional lawsuits are still pending.¹⁰¹

Impacts on portfolio strategies

Will less revenue mean less drug innovation?¹⁰² Lowering US drug prices may impact incentives to innovate because drugmakers are likely to be less profitable.¹⁰³ The IRA is already affecting R&D decisionmaking and portfolio strategies as there is uncertainty around planning. Some companies are rethinking R&D investments—shifting away from small molecule investments.¹⁰⁴

In a survey of 25 participating PhRMA members, threequarters say early-stage pipeline projects are likely to be cancelled and two-thirds say pipeline projects that are planned, but not yet in clinical development, will likely no longer be pursued. More than half expect to reduce spending on new scientific platforms that may take many years to develop.¹⁰⁵

Nonetheless, recent research by the Congressional Budget Office (CBO) expects that about 13 out of 1,300 new drugs, or 1%, over the next three decades would not make it to market as a result of changes brought about by the IRA.¹⁰⁶ Other experts say novel discoveries are mostly the result of taxpayer investments in academic research and startups.¹⁰⁷ However, how those new discoveries are accelerated and studied is predominantly funded by the pharma sector, not biotechs, given the cost.

Acumen Pharmaceuticals is an innovative biotech company specializing in novel Alzheimer's disease therapeutics, with a focus on toxic amyloid beta oligomers. Acumen received funding from the US Department of Health & Human Services (HHS),¹⁰⁸ and recently was awarded "[the 2023] Monoclonal Antibody Solution of the Year" by the BioTech Breakthrough Awards program. ¹⁰⁹ Acumen CEO Daniel O'Connell says that in order to really bring attention to Alzheimer's disease, and meet the market's needs, it will require the support of large pharma companies.

"We are in the early days of launching disease modifying treatments for Alzheimer's disease patients. Large pharma companies, like Biogen, Eisai and likely Eli Lilly are helping to establish the market. Over the next few years, with additional data and time, opportunities will start to open up. Buyers are trying to assess how big the Alzheimer's market is really going to be. Large pharma companies, like Biogen and Eli Lilly have added to the mix. Depending on the drug growth trajectory with those initial products, companies like Merck, maybe AbbVie and BMS, will be looking for their play. That is going to contribute to some level of partnering and M&A that will further catalyze growth of the Alzheimer's space.

Knowing the mindset within the

business leadership of these big pharma companies right now, there is a "wait and see, show me" kind of attitude for Alzheimer's disease. For Acumen, and our mAb (monoclonal antibody), it's a greenfield; there is no prior precedent. The field is in the process of establishing the patient journey, the infrastructure, etc. It's going reasonably well, and by this time next year, we're going to be convinced that the commercial possibilities are very real and growing. It'll be an important time for us to continue to position our asset and program as one with attractive differentiation and long-term potential. And there's an important role for the larger pharmaceutical companies to play in bringing these innovations to commercialization and ultimately have the envisioned patient impact."

IRA impact requires a balanced view from stakeholders

In 2024, pharmaceutical leaders should consider ways to make products more commercially accessible through different payment schema. In the next few years, patients may lose out for niche indications as the IRA is discouraging the development of some types of medicines and treatments for certain patient populations. These effects are likely to spread throughout the world as the US leads transformative innovation.

No doubt the impacts of the IRA will be profound in the US as well as globally, but the precise impact and timing is still unfolding. All sides present strong arguments. Pharma wants to keep innovating—and be incentivized to do so. Patients want fair prices and HCPs want patients to be able to afford their necessary medicines. And the US government wants more equitable prices—as it is carrying a large share of the burden to make these drugs available globally.

Pricing pressures challenge Japan's innovative reputation in medicines

While Japan is known for developing innovative medicines, recent pricing pressures, akin to those in

other parts of the world, are also driving reforms.¹¹¹ Reforms are creating uncertainty for pharmaceutical companies in the world's third-largest pharma market as well as concerns over the future of innovation.¹¹²

The Japanese government reimburses patients for drugs at prices specified in the Drug Price Standard (DPS). The DPS covers all medications dispensed by the National Health Insurance (NHI) and stipulated by Japan's Ministry of Health, Labour and Welfare (MHLW).¹¹³

Health care funding sources, public vs. private

Health care in Japan is publicly funded, while health care delivery is primarily done through private institutions.¹¹⁴ In the UK, the health care system is mostly public, while predominately private in the US (figure 7).

Japan's health care system is known for maintaining relatively low health care costs compared to other developed countries.¹¹⁵ In 2022, its health expenditure per capita was US\$5,250, less than half of that for the US.¹¹⁶ While patients in Japan have copays, there are caps on out-of-pocket expenses.¹¹⁷

Country	Primary service provider	Financial source*2
	Private (Public: 5%)*1	Public (Public: 84%)
	Private (Public: 23%)* ²	Private (Public: 51%)
	Public (Public: almost all)* ²	Public (Public: 79%)
	Private (Public: 45%)* ²	Public (Public: 77%)
	Private (Public: 25%) ^{*2}	Public (Public: 78%)

Figure 7. Countries' health care service provider and its financial resource

Note: *1=Japan's MHLW data, 2021; *2=OECD, data, 2020 Source: Deloitte analysis In FY2023, Japan's average drug price decreased 9.4% for 2,000 drugs in the DPS,¹¹⁸ accounting for 36% of products increased in the FY2023 DPS.¹¹⁹ This 9.4% decrease in 2023 for Japan's drug prices is twice the size of the 4.7% drug price increase in the US for 2024, reflecting some of the differences between countries with publicly funded health care systems and private.¹²⁰

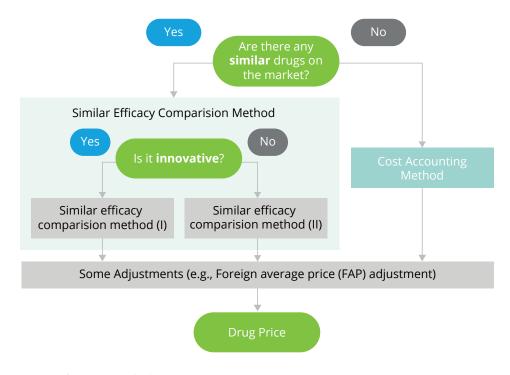
A new layer between market access and reimbursement

While the US government recently started considering value assessments through price negotiations, Japan was one of the first countries to introduce cost-effectiveness data for pricing new pharmaceutical

products in 1992.¹²¹ But a new Cost-Effectiveness Analysis (CEA) implemented in 2019 is testing the country's reputation for innovation.¹²²

In a simplified overview, new drugs and treatments are originally evaluated for their similarity to other products in the market (figure 8). If similar and "innovative," the new product is priced comparably, according to Japan's Similar Efficacy Comparison Method (SECM) I. For less innovative products, SECM 2 adds premium adjustments for various values, like marketability and specific use. If there are no comparable drugs, a cost accounting method is used.¹²³ After the drug standard listing, drugs may be subject to a CEA or repricing over time.¹²⁴

Figure 8. Pricing methods for new drugs in Japan



Source: ISPOR Asia Pacific, CRECON Medical Assessment Inc.

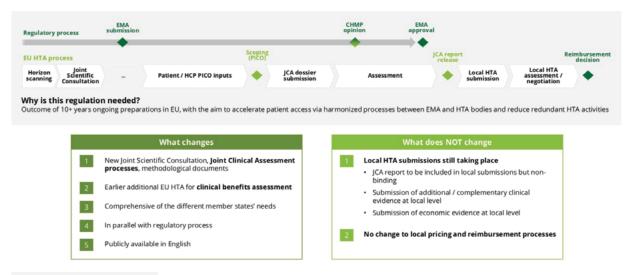
Drug manufacturers may be required to undergo a CEA for certain medicines and medical devices as part of the Health Technology Assessment (HTA) process.¹²⁵ HTAs aim to inform decision makers about relevant aspects of new health technologies, including pharmaceuticals, medical devices, surgical procedures, and other health care interventions.¹²⁶

Experts say some of the challenges for drug manufacturers include assessing whether they will be subject to a CEA, and then ensuring they have the capabilities to show they meet CEA requirements. This extra step presents a delay in reimbursement and market access challenges.

Cross-country HTA collaborations, and value in the European Union (EU)

In many countries, HTA is used to inform reimbursement and pricing. New technologies, like Generative AI (GenAI), have the potential to improve HTA submissions. In the near future, crosscountry HTA collaborations are expected to require more comparative clinical data for pricing and reimbursement decisions (figure 9).

Figure 9. Overview on European Union (EU) HTA process in parallel with European Medicines Agency (EMA) submission process*



Regulatory milestone
 EU HTA milestone

Note: * Process and timeline are not final and expected to change until 2025

Source: Deloitte analysis



Providing evidence for value in the EU

Evidence for a value-based system already has precedent in many other countries, particularly throughout the EU. Collectively, the EU plus the UK represent the second largest pharma market (33%), even though China is the second largest by country.

For example, Norway currently has a system that gives a drug its cost based on the patient's qualityadjusted life year. Their approach seeks to control costs by negotiating the prices of new drugs based on their cost-effectiveness and how health benefits are distributed.¹²⁷

Rising use of medicines and calls for global pricing transparency

A good balance—between pharma cost containment measures, innovative medicine, and affordability is critical to achieving optimal pricing and reimbursement, as the use of medicines is only expected to rise globally (figure 10)¹²⁸ along with global calls for pricing transparency. Many countries already require their manufacturers to declare ex-factory pricing—the manufacturer's selling price—in their initiatives (figure 11).



Figure 10. Historical and projected use of medicines by region, 2018–2028

Note: Forecasted Defined Daily Doses (DDF) in billions

Source: IQVIA, "Global Use of Medicines 2024, Outlook to 2028", January 2024.

				to government rma companies)	Drug price sett	ng mechanism	Governing bodies for price setting mechanism			
	Report other countries' price	Ex-factory price	Distribution/ logistics fee/ wholesale	Pharmacy retail price/reimbursement list (RL)	Price referencing	Price negotiation				
*	\checkmark	\checkmark		(RL)	\checkmark	\checkmark	Patented Medicine Prices Review Board			
*:		\checkmark	\checkmark	\checkmark	\checkmark	\checkmark	National Development and Reform Commission			
	\checkmark	\checkmark	\checkmark	(RL)	\checkmark	\checkmark	Ministry of Health			
		\checkmark	\checkmark	(RL)	\checkmark	\checkmark	Pharmaceutical Price Regulation Scheme, Department of Health			
	\checkmark	\checkmark		\checkmark	\checkmark		Ministry of Health, Welfare and Sports			
		~		(RL)		\checkmark	Medicare, Department of Veteran Affairs, Medicaid, Health Maintenance Organization and Pharmacy Benefit Managers			

Figure 11. Approaches used for drug price transparency by various countries

*Drugs covered under Medicare, Department of Veteran Affairs' health plans and Medicaid Best Price Program

Source: Deloitte analysis

In 2024, the US joined attempts by health systems around the world to control spending on new drugs, while also ensuring and improving access to innovative medicines for their populations. The IRA in the US is expected to have significant implications on how some of the largest pharma companies allocate funds for R&D and commercialize their drugs. Impacts on innovation and access could be felt globally.

In Europe, Japan, and China, the focus on how to evaluate the cost benefit of new medicines will likely

continue—with new challenges. In particular, they will need to focus on how to value and price the benefits for cell and gene therapies as a class of expensive drugs with patient benefits over multiple years. Only through collaboration between industry and the health ecosystem can patients be assured that there is a winwin for finding cures and preventing and treating the diseases that affect all of us.



Accelerating speed of time to value in R&D

Large pharmaceutical companies account for almost two-thirds of total pharma research and development (R&D) investments¹ and spent a record total of US\$161 billion in 2023—an increase of almost 50% since 2018.² As a percentage of companies' net sales, spending reached a historic high of 23.4%.³

Since 2010, Deloitte's series on Measuring the return from pharmaceutical innovation has provided insights into the productivity of biopharma R&D and has now evolved to include the top 20 pharma companies by R&D spend (determined in 2020).⁴ For this cohort, R&D spend increased 4.5% from 2022 to 2023, while the average R&D cost to progress an asset from discovery to launch remained flat in this period at US\$2.284 billion per asset.⁵

This year's modeling, based on a dataset that includes an expanded scope of assets and line extensions, shows the internal rate of return (IRR) rising to 4.1% in 2023 from 1.2% in 2022—the lowest point for the cohort since our analysis began (figure 1).⁶

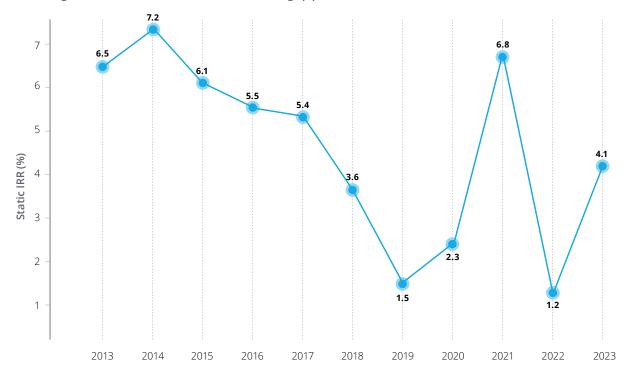


Figure 1. Internal rate of return of the late-stage pipeline

Source: Deloitte, "Unleash AI's potential: Measuring the return from pharmaceutical innovation - 14th edition," 2024.

In 2024, ongoing regulatory changes and loss of exclusivity of an unprecedented number of highvalue assets are expected to challenge the existing biopharma operating model.⁷ Pricing pressures from the Inflation Reduction Act's (IRA's) health provisions are already impacting R&D decision-making and portfolio strategies.⁸ Ten R&D leaders interviewed by Deloitte expressed more concern about changing regulations than cycle times or R&D costs.⁹

Scientific and technological advancements present a significant opportunity for those willing to harness the power of innovation, but the rapid pace of innovation can also be a challenge.¹⁰ Advances in AI, including Generative AI (GenAI), have the potential to demystify complex disease biology, expedite drug discovery, cut study timelines, revitalize the clinical trial experience and improve regulatory success. Realizing productivity improvements and unleashing AI's value could provide new sources of value.¹¹

Not just speed to market, but accelerating time to value

Speed to market has long been a leading priority for drug developers to accelerate patient access to life-saving therapies.¹² Since Deloitte first started analyzing pharmaceutical innovation in 2010, still only about one in ten new drugs entering human trials obtains regulatory approval.¹³ Despite many advances in science and technology, this remains one of the leading challenges for the biopharma industry.¹⁴

"When you're facing an illness like cancer or heart disease, you don't want therapies 20 years from now—you want them now."

--David Reese, Executive Vice President, Research and Development, Amgen¹⁵ Speed to market is only part of a success formula; companies should also be looking at ways to accelerate time to value.¹⁶ Leading biopharma companies are adopting new GenAl/Al technologies and other data innovations across the value chain, while forming new partnerships, collaborating early with regulators, and outsourcing for cost and time savings.

"Twenty-five percent of our projects entail working with partners, which has doubled research productivity as measured by dollars spent per clinical candidate and doubled our first-in-human entries."

-Paul Hudson, CEO, Sanofi¹⁷

Adopting a more agile mindset

Accelerating people and processes

By adopting strategies to accelerate time to value, companies can start on their individual path to potential cost savings and competitive advantage¹⁸ even if small gains are made in each step of the process.¹⁹ With the pace and development of AIenabled digital solutions only expected to accelerate, leaders should start reengineering with an agile mindset.²⁰

Accelerating time to value in an agile manner means having the people and processes in place to change and adapt swiftly in response to market forces.²¹ Successful companies are building strategies to reduce the time it takes to advance across the stages of R&D, commercialization, and post-marketing surveillance.²² "We are applying speed levers in multiple areas, from digital technology and innovative study designs to regulatory partnerships. Our goal is to help each drug development team integrate as many of these levers as possible to accelerate progress."

--Kimberly Clemenson, Vice President, R&D Transformation, Amgen²³

Snackable AI for improving business functions

At the BioCentury China Healthcare Summit in late 2023, Sanofi CEO Paul Hudson discussed how Sanofi uses "snackable AI" to get rapid access to data by providing many people across the organization with "bits" of AI for real-time decision-making and reporting. He says snackable AI offers radical data transparency and may provide immediate and trustworthy feedback without hesitation or sugarcoating–unlike managers who may delay delivering data to leaders when uncomfortable with the results.²⁴

Use of AI in R&D expected to grow 106%

While the pharma industry is innovative in R&D, it is also true that it is often slow at embracing technological revolutions.²⁵ However, GenAI has brought more widespread attention to the current state of AI and jumpstarted many new initiatives.²⁶ Research shows that AI currently accounts for approximately 16% of drug discovery efforts and is predicted to grow by 106% over the next three to five years.²⁷ It is the combination of domain specific LLMs, GenAI, AI/ML, deep learning, and data analytics that is positioned to accelerate time to value across biopharma R&D.

The R&D function represents the top value opportunity for large biopharma companies representing 30-45% of value creation. Al applied to novel drug identification and accelerating drug development could provide both cost savings and revenue uplift.²⁸

Combining next-generation AI technologies with rich multi-omics data may close the loop across the R&D pipeline with rapid, automated generation and testing of hypotheses from bench to bedside.²⁹ Currently, GenAI may reshape the way life sciences organizations decide:

- Which disease areas to invest in,
- Which targets to pursue, and
- Which molecules to develop.³⁰

Incorporating GenAl in R&D, from novel target identification to regulatory approval

Experts have ambitions to apply GenAl technologies to novel target identification through to regulatory approval, and into commercialization.³¹ To kickstart their GenAl programs, organizations should employ "no regrets bets" that can deliver value in a relatively short timeframe (figure 2).³² These types of low-risk activities can accelerate progress, while de-risking investments.³³

		DESCRIPTION	VALUE TO THE BUSINESS UNIT	VALUE TO THE ENTERPRISE	WHY THIS IS NO REGRETS
C	Research & Development	Scientific literature summarization			
	(3	Generates easy-to- consume summaries of scientific literature	Greater productivity from faster hypotheses testing	+ Cost reduction+ Revenue uplift	GenAl can cut through research noise and go straight to insights with minimal resource investment
		Intelligent study deliverable authoring			
		Automate the drafting of clinical study report (CSR) deliverables	Greater speed from less rework and automated drafting	+ Cost reduction+ Cost avoidance	Companies have a massive treasure trove of past documents that can be tapped into to automate creation

Figure 2. GenAl's "no regrets bets" in R&D

Source: Deloitte, "Realizing Transformative Value from AI & Generative AI in Life Sciences," 2024.

The following model illustrates three horizons of innovation in pharma R&D with the development of GenAI (figure 3). Throughout the evolution of GenAI, experts say that keeping a human-in-the loop where possible will be critical to maximizing productivity gains without significant risks, even in high stakes applications.³⁴

Figure 3: R&D transformation horizon

Areas of Change	Horizon 1 Today	Horizon 2 18 Months	Horizon 3 5 Years
How Is data managed and accessed?	Disjointed ecosystem of non- standardized data sources aligned to specific business processes <i>Example: RWE for omics analysis; CTMS for</i> <i>clinical study conduct processes etc.</i>	Amazon-like marketplace where purpose-built R&D data products or extracts can be searched and accessed Example: Research scientists can search for biomarker analysis data from past studies clinical trials data and request access	A dynamic data fabric that seamlessly connects data assets across functions to provide a single source of truth <i>Example: Clinicians can readily leverage</i> <i>real-time data from safety, commercial,</i> <i>and regulatory systems to meet their</i> <i>business needs</i>
How are insights curated and consumed?	Insights are generated from discrete analytical models and interpreted by data analysts to support clinical processes Scientists manually review and synthesize scientific literature (e.g., publications, patents) to create research insights Example: Clinical study managers rely on data analysts to contextualize outputs of site selection analytical models	Business users leverage GenAl to interpret outputs of complex analytical models that provide them with more flexibility and context Scientists can access summary insights from vast amounts of scientific literature enabling them to rapidly adapt research priorities Example: Clinicians can interact with GenAl chatbots to understand population health insights to optimize inclusion criteria	Insights are readily-embedded into business workflows with little to no-need for human intervention Insights from external research are rapidly contextualized and disseminated across the enterprise <i>Example: Research, Clinical, Finance,</i> <i>Commercial, Regulatory teams are provided</i> <i>with contextualized impact summaries of a</i> <i>competitor's patent</i>
How are research operations conducted?	Experiments are highly manual and expensive due to iterative hypothesis development and compute-intensive validation <i>Example: Scientists manually create and test</i> <i>hypothesis, going back to the drawing board</i> <i>only after confirming failed hypotheses</i>	Scientists use AI-powered simulations to parallelize generation, testing, and optimization of thousands of hypotheses Example: Scientists generate 3D biomolecular structures by rapidly testing and optimizing new molecules to treat breast cancer	Research scientists prioritize leads by amplifying decisions with impact on downstream functions <i>Example: Researchers prioritize leads for</i> <i>treating breast cancer based on likelihood</i> <i>of regulatory approval and commercial</i> <i>viability</i>
How are clinical trials managed?	Complex trial processes and systems result in highly manual , linear , and siloed decision-making leading to suboptimal outcomes <i>Example: Disjointed decisioning around</i> <i>study design and site selection lead to</i> <i>expensive delays in trial execution</i>	Clinical processes are streamlined & simplified through AI / GenAI automation to deliver efficiency and experience gains <i>Example: GenAI copilots optimize study</i> <i>design decisions by incorporating insights</i> <i>from downstream patient enrollment and</i> <i>site selection processes</i>	Clinical trials are autonomously run through GenAI copilots that optimize outcomes across the end-to-end value chain <i>Example: Real-time participant attrition</i> <i>insights generate recommendations to</i> <i>modify upstream study design choices</i>
How does R&D interact with other functions?	Operations within different part of R&D are often siloed and insights are not shared across all R&D teams Example: Clinical data and analytics are rarely readily available to upstream research scientists	Seamless data and insight connectivity enables greater collaboration across all R&D functions Example: Research, clinical, and regulatory teams work together to solve problems and create new products	Hyper-connected enterprise where all enterprise functions work together to optimize enterprise outcomes Example: R&D, regulatory, commercial, and manufacturing functions collaborate to seamlessly launch new drugs
How do R&D organizations navigate regulatory landscapes?	Diverse regulatory rules are manually interpreted by local market and process teams in non-standardized, highly manual review cycles <i>Example: Regulatory teams spend weeks</i> <i>manually reviewing new clinical regulations</i> <i>in EU and assessing impact on ongoing and</i> <i>upcoming trials</i>	R&D teams leverage GenAl capabilities at scale to automate monitoring, synthesis, and impact assessment of regulations <i>Example: GenAl copilots identify and</i> <i>synthesize trial diversity requirements in the</i> <i>US and flag impacted studies</i>	Business processes limit human error and regulatory cycle time by building AI-enabled regulatory checks into processes <i>Example: GenAI copilots ensure new protocols</i> <i>are compliant with the latest regulatory</i> <i>policies during the drafting process</i>

Source: Deloitte analysis

Low-hanging fruit, GenAl replacing many manual processes

Google demonstrated the capabilities of its multimodal platform, Gemini, to aid research scientists in extracting data from scientific literature, often an arduous, time-consuming process done by hand.³⁵ In one example, Gemini read through 200,000 papers, filtered relevant studies down to 250, extracted the key data needed, annotated, and created graphs—and the entire process took about an hour.³⁶ In the near term, the ability to access knowledge rapidly and transform manual processes opens up an opportunity for GenAl in clinical trials.³⁷

"The clinical trial space is an area where we have a lot of repetitive and very time-consuming tasks. GenAl is really a tool that enables an acceleration in some of these tasks, where before it would be a very manual prolonged process for both sponsors and sites."

- Silvia De Carvalho, Clinical Studies lead at AXON

To achieve the necessary increases in R&D productivity, some of the sweet spots are drug discovery and early clinical development, from target selection to clinical proof-of-concept.³⁹ Synthetic data is one way to accelerate access to data to start prototyping models quickly, and generative chemistry combined with a platform of tools and human expertise may help speed up drug design and identify better candidates. Work is being done with GenAI in de novo protein design, such as antibody design.⁴⁰

GenAl model, SyntheMol, creating recipes for chemists to synthesize drugs in the lab

Researchers at Stanford Medicine and McMaster University are utilizing a new GenAI model for synthesizing molecules, dubbed SyntheMol.⁴¹ The model created structures and chemical recipes for six novel drugs aimed at killing resistant strains of Acinetobacter baumannii, one of the leading pathogens leading to antibacterial resistancerelated deaths.

Older computational models were able to yield some results by sifting through 100 million known compounds. However, this only scratched the surface in finding all the chemical compounds that could have antibacterial properties—estimated as close to 10⁶⁰ possible druglike molecules. The work is being expanded with other research groups, using the model for drug discovery for heart disease and to create new fluorescent molecules for laboratory research.⁴²

While a number of biotech companies are developing Al-designed drug molecules, none have received US Food & Drug Administration (FDA) approval.⁴³ It will take time to collect and analyze the data needed to demonstrate the safety and efficacy of these drugs through clinical trials.⁴⁴

Accelerating clinical trials with GenAI

As it develops, GenAl offers several possibilities for accelerating clinical trials, including:

- Automating document generation activities to increase velocity,
- Increasing study retention by amplifying patient engagement, and
- Improving regulatory engagement with tailored submissions.⁴⁵

Tracking speed, productivity, quality, and sustainability of GenAl applications

Reviews of potential applications for GenAl along the R&D pipeline should consider linking strategic value to metrics in speed, quality, productivity, and sustainability.⁴⁶ Use cases that improve the quality of data, assets, and decision-making have the potential to reduce failure rates across R&D phases.⁴⁷

Productivity and quality may offer the largest gains provided by GenAI in the near term, followed by speed, then sustainability over the next decade.⁴⁸ Considering individual use cases along these metrics may help determine an optimal string-of-pearls strategy—where use cases are combined to unlock the full value of GenAl.⁴⁹ Strategic applications of Al can be found all across the R&D value chain (figure 4).

When developing the business case for investment in digital and AI, the short-term costs need to be balanced against the long- term efficiency gains. Executing large-scale strategies requires setting up a governance function for making investments, assessing value realized, and monitoring ethical and legal risks from the use of AI.⁵⁰

For more information on the string-of-pearls strategy, read the **Extracting value from Generative AI and emerging technologies** section of the 2024 Global Life Sciences Sector Outlook.

(Role of Al	Value levers
Drug repurposing	Perform meta-analysis of clinical trial and research data to generate high quality hypothesis for drug repurposing	 Reduced pre-clinical costs Reduced time to market Higher NDAs
Al-driven drug discovery	Optimize target and biomarker identification and shortlisting candidates while assessing toxicity and therapeutic efficacy	Improved clinical success rateLower failure ratesHigher number of NDAs
Rapid design and setup	Automated protocol generation, drafting of study documents (consent form, agreements) and regulatory submissions	 Lower average protocol authoring time Lower average time to first enrollment
Digital data flow	Collate and standardize trial data elements to create analysis-ready data sets and to auto-populate tables and charts in trial artifacts (e.g., case report forms)	 Reduced total time per phase On-time database lock Faster documentation creation
Regulatory intent and submission excellence	Identify regulatory requirements across geographies, generate drafts of dossiers, and understand competitor regulatory strategy	• Higher regulatory success
Participant experiences	Enhancing participant experiences with strategic nudges to revolutionize recruitment and retention strategies	 Reduced drop out rate Faster recruitment Lower terminations for insufficient recruitment

Figure 4. Strategic applications of AI across the R&D value chain

Source: Deloitte UK, "Unleash AI's potential - Measuring the return from pharmaceutical innovation," April 2024.

Setting near-term GenAl objectives

Small molecule de novo generation is already delivering value, and the next wave of opportunities being developed are in the clinical arena, from operations and delivery to patient experience.⁵¹ In the near term, organizations should look to organize data more effectively, in addition to identifying early wins from productivity gains across functions.⁵² The quality and comprehensiveness of proprietary data that these algorithms are trained on are expected to be a differentiator. As GenAI becomes a core capability within R&D data science teams, organizations should also have strategies in place for developing their future workforce.⁵³

Accelerating speed in clinical trials

The pace for scientific and technological advancements is accelerating, from gene therapy to AI, but challenges in clinical research remain, including:

- The ability to recruit and retain a representative patient population
- The delayed response to operational problems
- The reliance on incomplete or un-insightful data sources

Ultimately, transforming clinical trials could require companies to work in very different ways, drawing on change management skills as well as partnerships and collaborations. This may require companies to develop highly skilled interdisciplinary leadership and AI experts who can innovate, organize, and guide others as well as AI-friendly CEOs and board members to push for the adoption of AI.⁵⁴

Strategic CGT partnerships trigger speed to value

Discovering how fast novel treatments can reach rare disease patients

In late 2023, the US FDA approved the first cell and gene therapy (CGT) treatment using CRISPR geneediting technology to treat sickle cell disease—Vertex Pharmaceuticals' Casgevy.⁵⁵ The treatment is being viewed as a test case for how fast these trailblazing medicines can reach patients (in 2024, experts will be tracking the results).⁵⁶ Some suggest that if more than 2%, or about 2,000 US sickle cell patients, benefit from CGT over the next year, it may be a marker of progress for the disease. ⁵⁷ There are 100,000 sickle cell disease patients in the US.⁵⁸ Tracking the speed at which revolutionary medicines reach patients may provide new insights and value.⁵⁹

"I think this is a pivotal moment in the field. It's been really remarkable how quickly we went from the actual discovery of CRISPR, the awarding of a Nobel Prize, and now actually seeing it being an approved product."

- Alexis Thompson, M.D., Chief of the Division of Hematology at Children's Hospital of Philadelphia⁶⁰

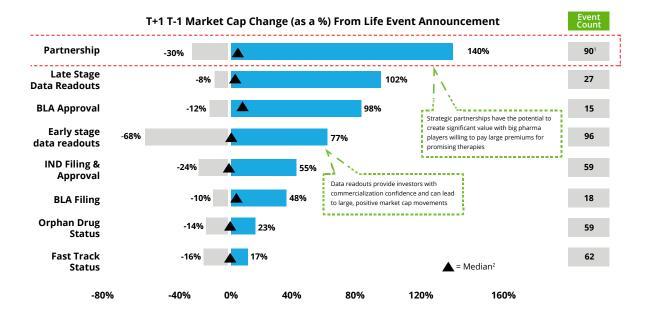
The Casgevy approval was quickly followed by another CGT approval for sickle cell disease, Bluebird Bio's Lyfgenia.⁶¹ In 2023, Bluebird Bio said that its study for Lyfgenia was the longest follow-up of sickle cell patients to date—following 47 patients over 5 years⁶²—and the National Heart, Lung, and Blood Institute (NHLBI) points to its transparency and collaboration as laying the groundwork for other technologies to follow.⁶³ The company says a validated access and reimbursement strategy is driving a favorable insurance coverage landscape.⁶⁴

Successful partnerships involve a combination of commercial and R&D arrangements

What moves the needle for CGT investors after regulatory approvals is what happens when a company is closer to having a commercial product, according to Deloitte US' CGT Market Index research team.⁶⁵ Strategic partnerships top the list of triggers, with market cap increasing by as much as 140% for companies announcing partnership arrangements with another, typically large pharma company (figure 5).⁶⁶

Figure 5. Deloitte CGT Market Index™ value triggers

Limited number of triggers correlate with an increased market value for CGT companies, data as of 2023



Source: Deloitte US analysis

Research demonstrates that the most successful partnerships involve a combination of commercial and R&D arrangements, not one or the other. These partnerships typically combine the technological expertise of CGT companies with the asset development experience, clinical trial know-how, market access, and distribution channel infrastructure of larger companies.⁶⁷

On the other hand, manufacturing partnerships did not trigger positive results, while contract manufacturers did derive more value than a company undertaking construction of its own costly facility.⁶⁸ Overall, companies stringing together multiple milestones realized continued high-impact value creation multiples over those hitting just one milestone and then moving on.⁶⁹

Outsourcing for time and cost savings

Outsourcing is on the rise for both biotech⁷⁰ and pharma companies to accelerate speed to market.⁷¹ Like the semiconductor segment, the pharmaceutical ecosystem has a mature horizontal division model of drug discovery and manufacture by biotech and pharmaceutical companies (figure 6).⁷²

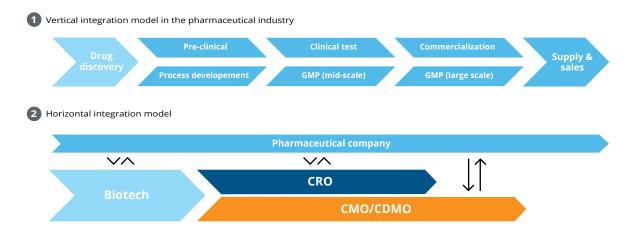


Figure 6. Horizontal division of roles in pharma

Source: Copyright © 2022 Kurata, Ishino, Ohshima, and Yohda, "CDMOs Play a Critical Role in the Biopharmaceutical Ecosystem," Frontiers in Bioengineering and Biotechnology, 21 March 2022.

As many pharma companies adopt digital practices to shorten development timelines and reduce R&D costs, more are forming strategic alliances, outsourcing, or acquiring early and late-stage capabilities. There appears to be proliferation of collaborative research agreements/partnerships in the early drug discovery and preclinical drug development stages. In clinical trials, patient recruitment and clinical lab and diagnostics testing areas are seeing more outsourcing.⁷³ The number of contract research organizations (CROs) are growing,⁷⁴ and pharma companies are turning to flexible manufacturing in response to changing regulatory and market needs.⁷⁵

Proliferation of CROs facilitate experimentation

CROs and other contract service firms allow chemical expertise to be acquired rather than developed, which may enhance speed to market.⁷⁶ These molecule-on-demand firms have altered experimentation as artificial intelligence and machine learning help to design new drugs.⁷⁷

The growth in CROs is behind a renaissance in small molecule discovery with developers learning novel ways to use small molecules to target disease.⁷⁸ In 2023, sales of the top 10 selling drugs were split 40/60 between small molecules and larger, more complicated biologics where sales were dominated by a few biologic blockbusters.⁷⁹

Globalization of contract development organizations (CDMOs)

Life sciences and medtech companies are considering new ways of working to help ensure product safety and quality without sacrificing speed. Companies adopting cutting-edge technologies, employing advanced process automation/continuous manufacturing, and incorporating real-time monitoring and modular facilities designs, may quickly and efficiently adapt production processes to accommodate varying product types, volumes, and customer demands.⁸⁰

While some pharma companies in Europe favor regional CDMO services for close proximity to markets, innovation capabilities, and talent, CDMO services are being globalized by China and India. These two countries are projected to experience the largest CAGR growth in the CDMO industry—9.63% in China and 11.34% in India.⁸¹

C "R" DMO outsourcing model emerges globally to accelerate therapies

As drug makers seek to increase efficiency and productivity and gain access to advanced technologies, there is a growing demand for outsourcing technology solutions that provide more integrated end-to-end services.⁸² Drug makers are starting to seek out contract research development manufacturing organizations (CRDMOs). These operators consider themselves science and technology platforms that also bring the "R," or research, into the CDMO mix.⁸⁴

CRDMO facilities are starting to spring up around the world—including in China, Singapore, the US, and Italy. By consolidating and unifying the CRO and CDMO models, companies see an opportunity to accelerate the time it takes to bring new therapies to market.

"Building end-to-end capabilities and offering integrated solutions in the small molecule space is our vision. Clients and the market want a one-stop shop and a partner who can take care of the entire project."

-Giovanni De Filippo, Fine Chemicals Sales & BD head, Angelini Pharma SpA⁸⁵

New drug approvals and launches

A total of 69 novel active substances (NASs) were launched globally in 2023,⁸⁶ led by the US, with 55 compared to 37 in 2022.⁸⁷ Over the past five years, NAS

launches around the globe totaled 362.⁸⁸ The tally of NAS launches in China is on the rise, but an increasing number are not available outside China, reflecting an increasingly domestic industry.⁸⁹

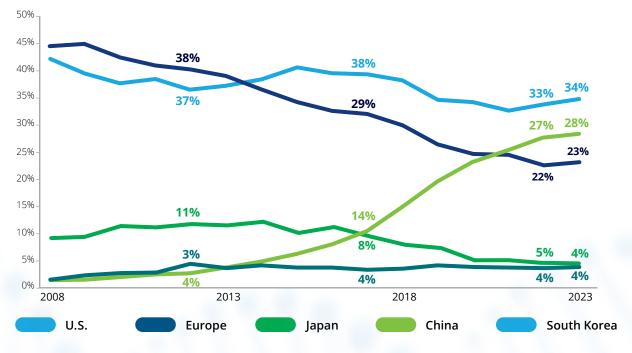
China eclipsing Europe and gaining on the US in R&D

Clinical trial starts are increasingly global with Asia experiencing the largest growth in recent years. China moved ahead of Europe in NAS launches as well as in clinical trials to reach the number two spot behind the US globally.⁹⁰ While China's NAS launches are domestic, China's clinical trials are increasingly global.

Only about a third of all clinical trials are being held in the US as the US clinical research footprint shifts overseas.⁹¹ China is only a few points behind the US, with 28% of all clinical trial starts from Chinaheadquartered companies in 2023—a significant jump from only 3% a decade ago (figure 7).⁹²

Notably, China also reached the number two spot for worldwide R&D expenditures across all industries, surpassing the EU (17.5%) with 17.8%, mainly as a result of its tech sector.⁹³ For China's pharma companies, high expenditures on R&D and procurement are shrinking profit margins.⁹⁴

Figure 7. Number of Phase I to III trial starts based on company headquarter location, 2008-2023



Source: IQVIA, "Global trends in R&D 2024," 2024.

Currently, the US leads biopharmaceutical innovation, supported by its large domestic market, IP protections, limits on government drug price setting, supportive science policies, and supportive innovation clusters.⁹⁵ However, the US is experiencing rising drug pricing pressures and US policies may weaken foundational IP protections.⁹⁶

Critics point to lessons learned as a result of the US decline in semiconductors and telecommunications, where the US originally held leadership positions. Policy analysts suggest policymakers should not attack pharmaceutical companies but focus more on how to win the global battle for pharmaceutical sector competitiveness.⁹⁷

Funding biopharma R&D

How biopharma R&D unfolds depends on the ability to effectively partner across geographies and between the public and private sectors. This highly collaborative process can affect decision-making about R&D investments.⁹⁸ Ultimately, financing for R&D can play a major role in whether the medicines and treatments that patients need are developed.⁹⁹

Researchers recently explored how pharmaceutical R&D is financed and how this may evolve in the future.¹⁰⁰ Of the total US\$300 billion spent on pharmaceutical R&D, large pharmaceutical companies represent almost two-thirds of investments.¹⁰¹ Public and not-for-profit sectors contribute a quarter of the total (US\$75 billion).¹⁰² These essential scientific

advances may then flow downstream for private R&D sector investment.¹⁰³ Venture capital currently accounts for about a tenth of the total investment.¹⁰⁴

Calls for more research into drug development productivity/value creation

Some AI researchers say that more funding should go to academia to study ways to cut costs and improve pharmaceutical R&D productivity as there is scant research on how value is actually created.¹⁰⁵ The US Congressional Budget Office (CBO) also recently called out a need for more research.¹⁰⁶

The CBO uses a simulation model of drug development to analyze legislative proposals and incorporates feedback from academic and industry experts to inform its model. Life sciences and medtech leaders should be aware that the agency recently expressed interest in researching:

- How changes in the future profits of pharma companies might affect the development of drugs with differing characteristics (e.g., small and large molecules),
- How changes in the number of new drugs can affect health outcomes, and
- How policies—such as price negotiation or accelerated drug approvals—could affect companies' decisions about which indications to target for approval.¹⁰⁷



Shifting trends in openness: Globalization vs. localization and impacts for multinational companies

Life sciences and medtech companies are increasingly global, and the global economy is moving toward a new normal—a shift away from peak globalization.¹ The United Nations' latest "World Openness Report 2023" shows "world openness" falling 0.4%—a downward trend amidst a growing move away from openness between countries, sectors, and regions.² Declining interdependence between countries may have negative consequences for global trade and overall prosperity.³

The Asia-Pacific (AP) region is expected to yield among the highest growth over the next several years—due to its sizable consumer base, increasing disease incidence, and supportive regulatory frameworks⁴ and China and Japan are among the largest economies in the pharma and medical device markets (figure 1). In AP we see two understandable but diverging approaches being taken by the second and third largest life sciences countries in the world. China is advancing policies that prioritize its own national interests and technologies,⁵ while Japan's trade openness is at its highest level historically—at almost 47% and up about 10 points from 2021 to 2022⁶. The multiple factors driving these diverging models include trade corridors, macro political dynamics, access to talent, views on growth, and IP protection.

	Top 5 Pha	arma Market	by Country	Top 5 Medical Device Market by Country						
Country	2019 Sales (US\$ B)	2023 Sales (US\$ B) E	2028 Sales (US\$ B) F	2019 Sales (US\$ B)	2023 Sales (US\$ B) E	2028 Sales (US\$ B) F				
US	453	571	704	165	205	262				
China	121	165	237	30	43	61				
Japan	106	100	163	33	33	43				
Germany	77	87	111	32	37	46				
France	41	47	57	18	20	24				

Figure 1. Top pharma and medical devices markets by country, growth forecast 2019 to 2028

Source: EIU and Statista Market Insights

Globalization is not dead, but changing

Global connectedness may be measured by the flow of trade, capital, information, people, technology, and ideas—and while globalization is not dead, it is changing.⁷

During the pandemic, trade and supply chains were vital to increasing the production and distribution of medical supplies, including vaccines.⁸ However, in the past two years, global trade is noticeably more concentrated and geopolitically close, relying on a smaller pool of trading partners (figure 2).⁹



Figure 2. Global trade patterns' geopolitical turn, bilateral trade changes since Q1 2022

Source: UNCTAD, United Nations Trade Update 2023

On the whole, international trade flows are still proving resilient, while some stakeholders question the threat of *deglobalization*.¹⁰ The volume of cross-border engagement is a valuable measure for economic growth,¹¹ and the World Trade Organization (WTO) believes recent trends need monitoring.¹²

In 2024, marked difference in growth among regions is expected to continue,¹³ part of the glocalization trend—a blend of *globalization* and localization, involving:

- shorter supply chains,
- an emphasis on re-establishing domestic manufacturing capacity, and
- a more strategic role for government.¹⁴

Tracking trading patterns

After a dip in 2023, the expectation for growth in global trade is rising—3.3% growth is projected for 2024.¹⁵ The two emergingly divergent models in China and Japan, highlighted earlier, are also demonstrated by their current trading patterns.

Experts say China is likely to remain the world's leading exporter for the near future, but its export dominance in the global economy may be peaking.¹⁶ Between EOY 2022 and EOY 2023, China's exports decreased by US\$10.4 billion or -3.39%, primarily impacted by a decrease of over 20% in exports from China to the US.¹⁷ However, the US remains China's top trading partner in exports followed by Hong Kong, Vietnam, South Korea, and Japan. China increased imports in 2023, with the US, South Korea, and Australia as leading partners¹⁸ China's growth objectives point to becoming a highincome economy, rather than simply raising GDP.¹⁹

Japan is the fourth largest economy by GDP, as Germany moved ahead of Japan in 2023 to claim third place behind the US and China.²⁰ Almost a quarter of Japan's trade is with China,²¹ and Japan's export of goods and services is on the rise—climbing 4.1% in 2022 above pre-pandemic levels.²² Japan exports almost equal to both the US and China.²³

Pharmaceutical goods import and export ratios

Pharmaceutical trade started to rise in the third quarter of 2023,²⁴ and the global market for pharmaceuticals is expected to reach almost US\$1.2 trillion in 2024.²⁵

Japan, the third largest pharmaceutical market, imports about three times the pharmaceutical products it exports (figure 3)²⁶ and is a critical export market for US pharmaceuticals.²⁷ Historically, Japan has accelerated economic growth with "external" globalization through expansion of trade and outward foreign direct investment (FDI).²⁸ As of 2021, Japan is the largest source of overall FDI into the US, with an FDI stock of US\$721 billion.²⁹

China has a relatively equal level of pharmaceutical product imports and exports.³⁰ Currently, the US and China are relying more on each other for pharmaceuticals, with the US exporting semi-finished/ end products and China exporting API.³¹ The US imports US\$10.2 billion in pharmaceutical goods from China, while exporting US\$9.3 billion to China, driven by advanced medicines such as cancer treatments and antibiotics.³² Despite progress in some areas, barriers for trade with US companies remain challenging.³³

Figure 3. Comparison of 2021 pharmaceutical imports and exports, China, and Japan

Pharmaceutical Goods	China	Japan
Imports	US\$34.1B	US\$30.3B
Exports	US\$36.0B	US\$10.2B

Source: OECD (Organization for Economic Co-operation and Development)

US-China tech wars continue to affect medtech and technology companies

Revenue in the medical device market is projected to reach US\$182 billion for the US and US\$36.38 billion in China, in 2024.³⁴ The US is the top exporter and importer of medical instruments; China is fourth in imports, fifth in exports; and Japan is fifth in imports.³⁵

China and Japan lead exports for semiconductor devices that are essential for therapeutic medical devices; Hong Kong, China, and the US lead imports.³⁶ Integrated circuits dominate the semiconductor market, and China experienced sharp declines in these imports—a drop of 15.3% in 2022 and 15.2% through Q3 2023 YoY in the number of units.³⁷

Domestic production and exports are starting to show more resilience. In 2024, China is expected to lead chip recovery mid-2024, but the US plans more export controls on high-end AI chips.³⁸ In 2023, Japan also introduced export controls, limiting 23 different types of chips sales to China.³⁹

The demand for chips that are optimized for Generative AI and investment in AI-supporting servers is bolstering demand in Japan, according to the Semiconductor Equipment Association.⁴⁰ Despite being down at the beginning of the year, Japanese chip gear sales are forecast to climb 27% in the fiscal year⁴¹ that starts in April 2024.⁴² Japan's new industrial policies are aimed at restoring the international competitiveness of its semiconductor industry.⁴³

China's "new whole-nation system" was also put into place to advance its R&D, including spurring its semiconductor industry to catch up with global competitors.⁴⁴ Some believe current US tech bans are stimulating a domestic ecosystem⁴⁵ and motivating China to deliver on its own technological breakthroughs.⁴⁶ But China still lags two to three generations behind Taiwan and South Korea in manufacturing the most advanced chips.⁴⁷

Multinational corporations (MNCs)—like Intel, GE, NVIDIA, and Qualcomm, among others—are lobbying government officials to find ways to temper the blow of export controls.⁴⁸ For example, NVIDIA introduced less powerful chips in China in December 2023 to comply with US export restrictions.⁴⁹

"MNCs need to monitor the global and China local environment closely, continue to leverage industry associations to influence government policy, and keep their China strategy adaptable to external changes."

-Medtech CEO of MNC operating in China⁵⁰

Heightened scrutiny for biotech foreign investments

China and the US share ties in biotech R&D and commerce, and the Committee on Foreign Investment in the United States (CFIUS) is increasing scrutiny of Chinese investment in the US biotech industry. Companies with "critical technology" or "sensitive personal data" are at greater risk and should be prepared for potential CFIUS challenges in 2024, related to foreign transactions for investment.⁵¹

Market leaders remain committed to business in China

As geopolitical tensions rise, many top life sciences and medtech MNCs report they remain committed to China in 2024, but expect more regulatory scrutiny and market access challenges.⁵² Pharmaceutical MNCs are reworking business models⁵³ as they watch price cuts play out and internal priorities shift.⁵⁴

Medtech and technology companies operating in China are also monitoring the macroeconomic situation as they remain susceptible to disruptions in supply chains.⁵⁵ Global political tensions in 2024 are the primary concern of 90% of US medical device executives in a survey of C-suite executives by the Deloitte Center for Health Solutions.⁵⁶

"The China pharma market will remain a very important focus for us, as its size and scale will continue to rise. The growth will be slower going forward (although we have the ambition to grow double digits in 2024). Currently our HQ leadership team has a very 'balanced' view on China neither bullish nor negative."

-Pharmaceutical CEO of MNC operating in China⁵⁷

Opportunities in the China market

For pharmaceutical MNCs, the vast size and scale of the China market is a magnet for expanding global plans,⁵⁸ and China is raising R&D investment by 10% in 2024 to speed up scientific and technological breakthroughs.⁵⁹ There is an opportunity to make

considerable progress in the development of treatments for chronic as well as rare diseases.⁶⁰ For the treatment of rare diseases, drug cost and affordability are in need of further legislative and policy support.⁶¹

China is also an attractive market for medical device companies looking to strengthen their industrial and supply chain resilience.⁶² Since Q3 2023, Medtronic started showing stronger-than-expected recovery for its procedure volume in China.⁶³ The company reports that the impact of value-based procurement (VBP) is "largely behind us as the majority of its product portfolio has been repriced."⁶⁴ Medtronic CEO Geoff Martha says that the company is continuing to invest in China because "it's a big market, and it's growing."⁶⁵

Acceleration of centralized anti-corruption efforts

Medtronic says it has not been affected by anticorruption issues, which are expected to continue to be a factor in 2024.⁶⁶ China's latest anti-corruption campaign by the central government in China includes rectification efforts by 14 government agencies, including China's National Health Commission (NHC).⁶⁷ Research shows bribery has been the most common form of corruption in the medical sector, and new policies reflect a "zero-tolerance attitude."⁶⁸ While healthcare providers are most often cited as taking bribes, pharmaceutical and medical equipment suppliers are also said to be paying the bribes.⁶⁹

China's rectification efforts are not likely to be shortterm in duration or impact—possibly lasting for five years followed by rigorous and regular enforcement, according to recent research into the anti-corruption campaign by Deloitte China.⁷⁰ With tightened pharmaceutical regulation, pharmaceutical companies should urgently construct comprehensive and effective corporate systems to facilitate compliant business operations.⁷¹ In the context of rectification, product R&D can help pharmaceutical companies improve their competitiveness in China's health care system.⁷²

Operating in China is complex

Changes in geopolitics, technology, regulations, and local competition makes operating in China challenging for MNCs. But addressing these challenges may open up new markets and opportunities.⁷⁴ From the experiences of successful and unsuccessful MNCs in China, Deloitte China finds that it may be better to implement a strategy that is focused, as opposed to one that is reactive and incremental (figure 4).⁷⁵

Meeting the challenges of the China market

Alongside opportunities, MNCs operating in China face challenges, especially due to growing local competition. China's use of intellectual property (IP), forced technology transfer, and many market access matters may still impede multi-national firms from operating on equal footing with local Chinese firms.⁷⁶ Since the government of China introduced the "Made in China 2025" strategic plan in 2015, China has had its sights on capturing a much larger share of the biopharma and advanced medical device markets.⁷⁷

In recent years, alignment between an MNC's corporate office in China and its global headquarters outside of the country has been tricky. During the COVID-19 pandemic, MNCs' global leadership teams were unable to visit China, and without face-to-face interaction, some found challenges in effective communication. To bridge trust and improve communication between global and local management teams often includes balancing China with other markets, while also understanding the critical needs of local management in China. (figure 5).

Figure 4. Incremental vs. focused strategy

Incremental planning process



Backward strategic planning process

Source: Deloitte China, MNC Localization 2.0, 2022

Global management team abroad at MNC headquarters—how to balance China with other markets? MNC's local China management team—how to convince global on criticality of situation? Trust Made in China Joint Ventures (JVs) Overtaking by local competitors Entity list Talent retention Entity structures Gov't relationships Privacy Investments Accounting rules Talent attraction China for global R&D Optionality Local IPO/Capital markets IP transfer Capex/Opex Data and systems China for China Governance model Cost reduction Local procurement Trapped cash

Figure 5. Bridging trust between global and local management teams

Source: Deloitte analysis

China expects foreign MNCs operating in China to become more localized and support local growth.⁷⁸ Toward the end of 2023, Pfizer, Sanofi, and Biogen all tapped local collaborators to help commercialize their products in China.⁷⁹ As marketing responsibilities shift to other firms, job cuts are expected at each of the leading drugmakers.⁸⁰

"MNCs need to work out a balanced action plan to address the short-term challenges geopolitical conflicts, volumebased procurement (VBP), diagnosis-related group/diagnosisbased intervention packet (DRG/ DIP), 'buy local'—while also seeing China's long-term opportunities, like 'Healthy China 2030,' therapy penetration to cover a broader population, and the potential growth in health care expenditures as a percentage of GDP, from about 7% in 2020 to 9% in 2030."

-Medtech CEO of MNC operating in China⁸¹

Drug and device pricing impacts in China

China's regulatory changes have been altering portfolios and business models for MNCs, and in particular, go-tomarket strategies.⁸² China's VBP, DRG (fixed payment), and DIP (price-adjusted payment) pricing plans seek to reduce the cost of drugs and devices by awarding large volume sales to tender winners with the lowest price in cities, provinces, or the country.83

As the Chinese government sees the benefits of these price cuts, it has expanded product categories.⁸⁴ At the end of 2023, China rolled out its fourth national high value consumables VBP, and tenders expect to be carried out in mid-2024. Some medtech devices saw dramatic price reductions—11 artificial intraocular lens products averaged 58% in price cuts, and 19 sports medicine products averaged 72% in price cuts.85

Drug products also underwent price cuts in late 2023, averaging 58% as part of the ninth national pharma VBP. Of more than 260 drug products undergoing preliminary bids, only five are supplied by four foreign companies.86

"By 2024, about 80% of highvalue consumables will go through VBP, and VBP-winning products are the major products that China patients can have

access to under the current policy. We saw there are clear needs from China patients for differentiated, better quality, and more advanced technology/ innovation products. MNCs need to continue to influence the government to enable this offering to patients through the public hospital evaluation system, DRG/DIP payment exception, and commercial insurance, etc."

-Medtech CEO of MNC operating in China⁸⁷

Advancing a localization strategic plan

Localization has been a continuous theme in the evolving China market, and MNCs should be advancing their localization plans-to not just be competitive in the China market but also to address the increasing risks surrounding supply chain disruption and technology and data sovereignty. There is no onesize-fits all formula, and each company is at a different stage (figure 6).

Figure 6. Stages of advancing a localization plan in China for MNCs

Localization kick-starter

- Scenario development
- Market refresh and understanding (CEO visit)
- Position with MNCs
- Governance model
- Customer communication

Localization strategy and planning

- Supply chain
- Customer communication
- Increased local manufacturing
- Talent development
- Local sales
- R&D—act with purpose China IO
- US/Global IP
- Data compliance Entity structure design
- Source: Deloitte analysis

Governance changes Entity structure:

03

Clean-up

02

JVs/IPO/Divestments/ Acquisitions

Localization execution

- Investment:
- Capex/Opex Standalone R&D
- Talent incentive programs
- IT changes
- China 1+N Policy Framework for achieving carbon goals (1=overarching policy document, N=specific action plan)
- China expatriate program

Building local support in China

Life sciences and medtech MNCs are expected to show support for local initiatives.⁸⁹ The Healthy China 2030 initiative is China's health reform to improve the country's public health services, medical industry, and food and drug safety. Its focus is on prevention rather than treatment.⁹⁰

Recently, Pfizer demonstrated its support of Healthy China 2030 by signing an agreement with China to cooperate on improving the country's health coverage. The memorandum of understanding with the Health China Research Center plans to support public health research and improve the health of rural populations.⁹¹

Bringing talent back home, attracting new sources of R&D innovation

Over the last 25 years, China's R&D spending to GDP share has risen from 0.56% to 2.4% and is likely to surpass Japan and Germany in the next decade, given its current momentum.⁹² Local Chinese companies have been spending relentlessly on R&D and, as a result, are making advances on the technology front.⁹³

To capture its share of biopharma and medical device markets, China knows it must innovate, not just copy, to succeed. In recent years, it launched more than 200 talent recruitment programs to attract high-caliber scientists globally. China's Thousand Talents Program (TPP) recruits Western-educated Chinese STEM researchers back to China. A recent study found TPP to be successful in attracting promising young scientists with cash and lab support, but less successful in luring high-caliber researchers. These more established researchers prefer the West for less "administrative intervention."⁹⁴

However, the research also shows that over time, the support has enabled returning foreign-educated researchers to surpass their peers who stayed abroad in publishing productivity. Productivity rose 27%, including publication in high-caliber journals.⁹⁵

There are more than 1,600 MNC R&D centers operating in China, and more than US\$38 billion worth of intellectual property has been imported.⁹⁶ Currently,

China is encouraging foreign investors to establish R&D centers in China to undertake major scientific research projects.⁹⁷

In August 2023, the China State Council released "Opinions to Further Optimize the Environment for Foreign Investment and Increase Efforts to Attract Foreign Investment".⁹⁸ The opinions in the policy call for relevant departments to develop a convenient management mechanism for cross-border data transfer security. The policy also conveys that the Chinese government intends to facilitate the entry-exit and residence of foreign executives and technical personnel (and their families) from foreign-invested enterprises.^{99, 100}

China CEO insights on innovation in 2024

In surveying CEOs from MNCs operating in China,¹⁰¹ many identified innovation as a primary driver for success in China, but there were various views on the state of innovation and how to generate true innovation. Some felt that digital innovation has been applied widely, while others say that the state of AI and "the tools available are behind what is done elsewhere in the world." One pharmaceutical CEO says that the "vibrant growth of domestic innovation injects new vitality into the China pharmaceutical market, but also intensifies competition." Another believes that "the most important initiatives for 2024 will be around 'education and engagement' of patients and health care providers in China."

"MNCs need to continue to accelerate innovative product launches in China while at the same time creating differentiation and value propositions in specific areas, striking a better balance between price and quantity, and exploring various payment methods in order to maximize the value of innovative drugs."

-Pharmaceutical CEO of MNC operating in China¹⁰²

Active globalization efforts in Japan

Expanding footprints of Japanese pharma companies

The Japanese pharmaceutical industry has been actively participating in globalization efforts and activities—increasing their global presence through M&A, collaborations, broader R&D, and expansion into emerging markets. They are less dependent on local revenue, generating more than half of their revenue outside of Japan. Takeda, the largest pharmaceutical company in Japan and currently 17th largest in the world, leads in its globalization efforts with a global presence in more than 80 countries.¹⁰³ With over 20 years of a deliberate strategy to expand and serve globally and more recently- 10 years of comprehensive transformation already underway, Takeda is an 'exceptional' Japanese head quartered company but one which is really a globally "headquartered" across Japan, the US and Europe (Switzerland). Takeda has been led by Christophe Weber, its first non-Japanese CEO, for almost 10 years. He shared in an interview

in 2021, "When I joined the company in 2014, the ambition was to make two big changes. One was to transform the R&D capabilities so we could improve productivity. The second was to globalize the company, to increase scale, so we could be more competitive."¹⁰⁴ During this journey, Takeda has acquired multiple other multi-national pharmaceutical companies (e.g., Millennium Pharmaceuticals, Shire Pharmaceuticals among others) and committed to a global enterprise business model and strategy. Its early commitment to a comprehensive globalization path is distinctive in the Japanese pharmaceutical market.¹⁰⁵

After Takeda, Astellas Pharma has the maximum presence outside Japan, both in terms of facilities and leadership locations, and conducts business in approximately 70 countries around the world. In contrast, Shionogi has a more limited presence outside Japan, as its R&D centers are concentrated in Japan. However, most of the Japanese pharmaceutical companies are expanding their presence in the US followed by Asia-Pacific (APAC) and Europe (figure 7).

	Geographic presence														Regions where			
		Japan	Nort	th America	Eu	rope	,	APAC*	South America		Middle East and Africa		Locations of key leaders		leaders	com expand	nt	
Astellas	1	" : 3 : 3	⊞	" :7 [Ē	= :1 .:3	Ē	" : 1 . : 1	Ē				•			US	Ireland	J
Otsuka	1	P: 25	Ē	► :6 🖳 :2	Ē	Р :4 骗 :4	Ē	► : 4 .: 12 .: 2		-	Ē	:1		٠		US	India Europe	1
Daiichi-Sankyo	1	[■] :4 …:5 =:1	Ē	P:1		= : 2 . : 2	Ē	[™] :4 …:1 ≪:2	Ē	" :1 [.:1	1					Australi	a Brazil	•
Kyowa-Kirin	1	" : 4 [ŧ	F :1	Ē		Ē	[™] :2 …:1 .:1			≞			٠		US		ina
Sumitimo Pharma	1	■:3 :3 :3		▶ :1 . :2		:1	Ē	 :1		-		-				US Indonesia		apore ong ong
Shionogi	P	" : 3 [Ē		Ē		Ē	- :1		-				•		South S Korea		e dia
											.	Globel	Offices	P 840	presence C.	Manufacturing	Distributi	tion

Figure 7. Geographic presence and expanding footprint of Japanese pharma companies (beyond Takeda)

Sotasce: Delloitteija@amalysis all of Asia and Oceania, except Japan. | 2. CEE—Central and Eastern Europe. | 3. Firms have multiple offices across regions. 4. For Otsuka and Sumitomo Pharma, some of the R&D facilities are combined with manufacturing hubs.

Making progress in the globalization journey

US and EU pharmaceutical companies utilize a functional management approach in managing business functions, organized by disease region (figure 8). Early-stage pharmaceutical companies in Japan are managed by region. By prioritizing regional business expansion, these companies are looking at increasing market share in a region or country.

More advanced pharmaceutical companies in Japan have started the move towards managing by global function, rather than region. This approach is more centralized where multiple regions are managed by the headquarters across an optimal distribution of tasks and resources.

To increase R&D productivity, some companies are looking at moving more R&D functions outside of Japan, but talent is scarce. In 2024, these companies can expect increased competition for talent with global expertise.

Growing optimism for growth through collaborations

In 2024, as leading life sciences and medtech companies look to balance both a global and local perspective in Japan, more are exploring collaborations to drive growth.¹⁰⁶ Bristol Myers Squibb (BMS) aims to double the size of its Japan business over the next decade, driven not only by its internal products and pipeline but also through partnerships.¹⁰⁷ Currently, as much as 60% of the drug giant's development pipeline is externally sourced, with BMS poised to further promote collaborations that bolster its portfolio.¹⁰⁸

BMS in Japan generated sales of approximately US\$1.4 billion in 2022, and the company's "Japan Moonshot program" is designed with the aim of doubling this revenue over 10 years by:

- Gaining new drug approvals
- Growing existing products including through label expansions
- Accessing external innovation¹⁰⁹

A string of product launches are also part of the doubling plan.¹¹⁰ Of nine new medicines already approved by the US FDA, three have attained the green light in Japan, and others are either under regulatory review or in mid- to late-stage clinical development.¹¹¹ There are more programs underway pursuing regulatory approval in Japan as well as plans to expand access to existing products.¹¹²

BMS's R&D strategy in Japan is leveraging new uses for AI/ML, focusing on three areas:

- Identifying new molecular candidates to improve the odds of success
- Tapping into AI/ML to accelerate clinical trials and create better programs
- Incorporating new technologies into patient outcome studies¹¹³

US/European pharmaceutica

Management by region **Functional axis management** Functional axis management + (Decentralized) (Centralized) Organization by disease region Regional management that Global functions to achieve the Management that incorporates prioritizes regional business optimal distribution of tasks and market conditions into research, expansion in order to secure development, and launch in order resources among regions for functions that span multiple regions a certain market share in the to realize profits more reliably in region (country) Management by Headquarters a situation of declining seeds Japanese pharmaceutical companies (advanced stage)

Figure 8. Approaches between US/EU and Japanese companies as they globalize

Source: Deloitte Japan analysis

Japanese pharmaceutical companies (begining stage)

Takeda's expansion into emerging markets

Already Japan's largest and most global pharmaceutical company, Takeda is moving forward on a plan to grow its emerging market business to US\$9 billion by 2030.¹¹⁴ Its regional strategy

includes delivering health care and medicines to 85% of the world's population.¹¹⁵ The World Health Organization's (WHO) Strategic Advisory Group of Experts (SAGE) recently recommended Takeda's dengue vaccine, QDENGA, for introduction in areas with a high dengue disease burden.¹¹⁶

Dengue fever is among the most common mosquito-borne viral disease, causing more than 390 million infections per year, and is endemic in more than 100 countries.¹¹⁷ Brazil was the first country to make Takeda's vaccine available in the public health system for children and adults.¹¹⁸ QDENGA is also currently available in countries in Europe, Indonesia, Thailand, and Argentina.¹¹⁹ Argentina is currently undergoing its worst dengue outbreak in 20 years with over 100,000 infections registered in 2024 alone.¹²⁰

Expanding R&D in Japan and international collaborations

The biopharmaceutical industry has invested more than US\$92 billion in R&D in Japan over the last decade, developing over 1,500 new medicines and supporting over 140,000 jobs in Japan.¹²¹ As of Q1 2024, 70 research-oriented pharmaceutical members make up the Japan Pharmaceutical Manufacturing Association, whose "Industry Vision 2025" is to provide innovative drugs to 8 billion people worldwide by 2025.¹²²

Embarking on a strategic turnaround for innovation

Japan has an internationally unique innovation system in which all new drugs were created by incumbent pharmaceutical companies, like Takeda, which has the largest R&D budget of the Japanese pharma companies.¹²³ There is a shift taking place with the rise of personalized medicine towards first-in-class drugs for orphan diseases,¹²⁴ with the establishment of startups as an important pathway for new drug R&D.¹²⁵ The start-up sector in the life sciences has been historically weaker in Japan than elsewhere.¹²⁶

Japan has started a strategic turnaround for the biopharmaceutical market with the *"Japan Bioeconomy Strategy,"* which aims to transform Japan into the

world's most advanced bioeconomy society by 2030.¹²⁷ The government of Japan has allocated funds to promote biomanufacturing technologies with significant investments in biopharmaceuticals, regenerative medicine, cell, and gene therapies (CGTs) and advanced therapy medicine products (ATMPs).

The Bioeconomy Strategy encompasses a broader spectrum than the "Vision Plan," spearheaded by the Ministry of Health, Labor, and Welfare (MHLW), which is focused specifically on revitalizing Japan's pharmaceutical sector with particular emphasis on innovation, global competitiveness, and R&D investment.¹²⁸ Strengthening collaboration with biology research in academia is a way to improve the drug discovery competitiveness of Japanese companies.¹²⁹

Attracting new talent and researchers

The Japanese market for new and patented pharmaceuticals is expected to reach more than US\$72 billion by 2027, making it the second largest in the world after the US.¹³⁰ In 2023, the Japanese government committed to investing circa US\$75 billion in an endowment fund for select universities to produce world-class research and compete globally. Other organizations are also creating novel funding opportunities.¹³¹ "We specialize in young researchers, especially those who have returned from abroad and need funding for startups. We are trying to nurture those that will become excellent researchers in the future, with a small budget."

—Yukihide Hayashi, head of the Life Science Foundation of Japan

Scientists, like biophysicist Kazuhiro Maeshima, benefited from years of research overseas before returning to Japan. Maeshima joined the Genome Dynamics Laboratory at the National Institute of Genetics (NIG), based in Shizuoka, with one attraction the level of academic freedom. "Essentially, we can do what we want. This may be pretty rare in Japan, but we believe it's a critical factor in performing exciting research," he says.¹³² Maeshima is also interested in collaborating internationally, and currently is working with colleagues in Australia because of their relatively small, high-quality research community.¹³³

Focus on R&D hiring in Japan

Japan's human capital for R&D has been growing more slowly than its peers.¹³⁴ In 2024, R&D now accounts for 40% of jobs for new grads hired at pharmaceutical companies, according to responses by 52 companies surveyed in Japan.¹³⁵ The trend was more evident at top-tier companies, like Chugai Pharmaceutical, where R&D dominated with 80% of new hires; Chugai also had the most hires with 155.¹³⁶ At Daiichi Sankyo and Ono Pharmaceutical, R&D jobs were also the majority, accounting for 60% of hires.¹³⁷ For all companies, new sales jobs accounted for just 20%.¹³⁸ The generics manufacturer Nichi-Iko Pharmaceutical resumed hiring new grads for FY2024 after a twoyear drought.¹³⁹ All 25 new hires were assigned to the production and quality team. ¹⁴⁰ Others leading increases in the number of jobs YoY included Nippon-Kayaku (+42), Eli Lilly (+17) and Mitsubishi Tanabe^{141, 142}

Looking back at FY2023, Chugai hired the most midcareer personnel in R&D, accounting for 40% of jobs, and no sales hires were made. About 20% of Ono Pharmaceutical's mid-career hires were for R&D jobs.¹⁴³

Microsoft to invest approximately \$2.9 billion to boost AI and jobs in Japan

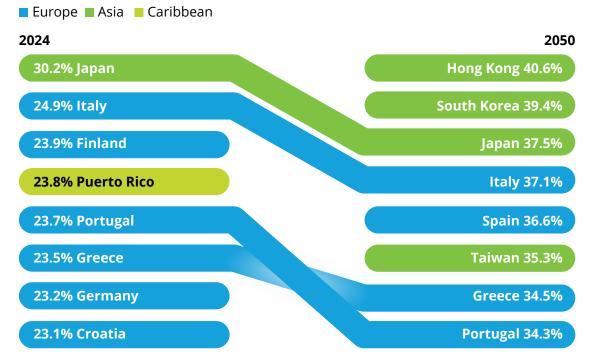
Microsoft is planning an Al-related reskilling program in Japan that will train 3 million workers over three years. The investment also includes setting up a new Tokyo-based lab for R&D in robotics and Al.¹⁴⁴ Under the plan, Microsoft plans to install advanced Al semiconductors at two existing facilities in eastern and western Japan.¹⁴⁵

Meeting the challenges of an aging population in Japan and risks to society

One of the biggest challenges facing Japan is the rise in its aging population—one in 10 people are over 80 years of age.¹⁴⁶ Japan currently has the highest percentage of citizens aged 65 or older among countries or territories with over a million people (figure 9).¹⁴⁷Around the world, aging is becoming a leading issue for governments and health care ecosystems as the number of people worldwide over 60 years of age will rise to reach nearly 2 billion by 2050.¹⁴⁸

Figure 9. World's oldest populations

Estimated share of a population in countries and territories with over a million people aged 65 or older, in 2024 and 2050.



Source: Statista, United Nations Population Division

Births dropping, companies making shifts to address aging market

As more people age, the number of births in Japan dropped to new lows in 2023, and leaders are assessing the demographic crisis as well as the future impacts to society with an aging population.¹⁴⁹ China also released data showing that its population shrank in 2022—for the first time in six decades.¹⁵⁰

Companies are starting to address these shifts. For example, Oji Holdings, a maker of diapers in Japan, is wrapping up its domestic output of infant diapers later this year to boost production of sanitary items for adults, mainly in nursing homes.¹⁵¹ The demand for elderly care is driving the development of innovative technologies, like automation for managing care.¹⁵² These advancements support independent living and can help reduce the burden on caregivers and nursing staff by using tools to monitor and address senior's needs.¹⁵³ In 2024, companies at the forefront of such technologies are poised to benefit from the growing demand.¹⁵⁴

New digital and AI technologies for assisted living and elderly care

Lifelens, created by Panasonic, allows tech-enhanced rooms to automatically monitor patients. Hitowa Care Services' newest retirement home is a Lifelens partner in Japan and uses cameras in each of its rooms to record patients while an AI system analyzes the data.¹⁵⁵ The technology also uses sensors that report whether a person is in bed or not and can keep track of the patient's heartbeat.¹⁵⁶

The Japanese market for diagnostic and therapeutic AI health care tools is projected to be worth around \$114 million by 2027.¹⁵⁷ Entrepreneurial physicians in Japan are helping to develop new AI health care tools for improving the speed and accuracy with which doctors can make diagnoses.¹⁵⁸

For example, Japanese companies hold a 98% share of the global market for endoscopes but diagnosing cancer from images captured by endoscopy is highly challenging.¹⁵⁹ Japanese startup AI Medical Services (AIM) has developed an AI tool to improve diagnostic accuracy by training on more than 200,000 highresolution videos of the stomach.¹⁶⁰ Gastric cancer remains the third leading cause of death worldwide, and its incidence is particularly high in Asia.¹⁶¹ Asian-Americans are also more affected.¹⁶² Japan and Korea have national stomach cancer screening programs because the incidence of gastric cancer is so high.¹⁶³

Digital therapeutics are also seeing more adoption as chronic diseases rise.¹⁶⁴ US-based Welldoc and Japan's Astellas Pharma are collaborating for a clinical trial using Welldoc's BlueStar digital health app for diabetes management.¹⁶⁵

More opportunities for digital services to promote a healthy life expectancy

Increasing adoption of technology among the older generation presents opportunities for businesses to reach a wider customer base through digitalization, including managing their health.¹⁶⁶ By helping people stay mobile and free of debilitating age-related diseases, they can enjoy a better "healthy life expectancy."¹⁶⁷ However, when life expectancy grows faster than healthy life expectancy, the result is often lower quality of life and higher medical and social security costs.¹⁶⁸ MNCs, like Swiss pharma company Novartis, are looking for ways to lower costs in Japan by collaborating within the health care ecosystem as it faces the challenges of an aging society.¹⁶⁹ Novartis is working to raise awareness and improve management of cardiovascular disease—one of Japan's top social burdens affecting its middle-aged to elderly population. The Swiss company is collaborating with academia, local government authorities, and industry partners in various regions within the country.¹⁷⁰

In Japan, the senior life environment is built on an outdated model of life span, instead of extending health span.¹⁷¹ To deal effectively with its aging society, Japan should consider a new socially inclusive system for people expected to live into their nineties or more.¹⁷² Extending healthy life span is further discussed in the patient section of this outlook, *"Achieving better patient outcomes with personalized experiences and authentic shared decision making"*.

Moving forward amidst shifts in openness

To flourish in a hypercompetitive global environment and achieve leadership in life sciences requires sustained supportive policies and investment in R&D.¹⁷³ Shifting trends in openness— and how a country views its place in the world—are expected to continue to influence internal and external innovation and quality of care. Successful life sciences and medtech companies are paying attention to these shifts and remaining equipped with geopolitical expertise, while also developing strategies and actions to adapt to the challenges of this changing landscape.¹⁷⁴



Achieving better patient outcomes with personalized experiences and shared decision-making

Life sciences and medtech organizations are increasingly focused on achieving better patient outcomes, not only through more rigorous science, but through better patient experiences.¹ Life sciences executives surveyed by Deloitte US believe that the leading action their organizations need to take in 2024 is "improving the patient experience, engagement, and trust"—and the trend is now a higher priority for more companies than it was in 2023.²

Personalized care and treatments support better experiences, and there are many opportunities for life sciences and medtech companies to improve touchpoints throughout the patient journey.³ However, effectively and positively influencing a patient's journey requires a thorough and specific understanding of that patient's journey in order to be proactive and predictive about what patients may need.⁴ As the process becomes more digitally enabled and personalized, it is also expected to become more "straightforward" and seamless. Every patient's experience is different, and a patient's lived experience in a fragmented health care ecosystem may cause frustration.⁵ The process of shared decision-making (SDM) can better illuminate what patients may prefer. According to the UK's National Health Service (NHS), SDM is a process that involves selecting tests and treatments based on evidence, while also considering the person's individual preferences, beliefs, and values.⁶

Studies show that there is continued need for improvement between the theory and practice of SDM.⁷ Practicing SDM can improve patient-reported outcomes⁸ and is also a possible link between the best of patient-centered care and evidence-based medicine.⁹ The process is ripe for more personalization to deliver the right solution at the right time.¹⁰

Personalization through technology

In 2024, life sciences and medtech organizations are considering novel ways to make experiences across the patient journey more customized for patients through technology.¹¹ Many are experimenting with advancements in artificial intelligence (AI) all across the patient journey—from prevention to diagnosis, treatment, and monitoring.¹²

A patient's journey may start even before a patient contacts the provider.¹³ For example, by identifying which patient types are more likely to have a certain disease, AI can raise awareness of the clinical journey that undiagnosed patients may undergo and potentially expedite progress in the journey.¹⁴

Early interventions are also being made possible through wearables, predictive and propensity modeling (using past data to predict the next action),¹⁵ health assessment tools, and new types of biomarkers and screenings. With more data, health care providers (HCPs) can have a more granular view of the patient.¹⁶

Growing focus on the patient journey

New patient and provider needs are emerging

In medtech, successful organizations are embracing a more holistic view of the patient care journey beyond the physical device.¹⁷ More patients are taking an active role in their health care journey and turning to health solutions and services tailored to their prevention and wellness preferences over treatment alone.¹⁸ Patients are also demanding customized and convenient care adapted to personal behaviors and routines, with greater ownership of their secure health data.¹⁹

This engaged patient persona creates a powerful market segment of active consumers with distinct health demands, willing to consider solutions that may better meet their specific needs.²⁰

Changing role of chief patient experience officers

Some health care companies have added a chief patient experience officer to their Gsuite, and their focus is evolving from the inpatient experience to improving the patient's entire health care journey.²¹ Lisa Allen, Ph.D., chief patient experience officer at Johns Hopkins Medicine says she came from the world of quality, statistics, and research, but her passion was really being patient- and family-centered.²² "A lot of people were just studying the disease process, and I was asking how it was affecting people's lives," she says.²³ Patricia Rosello, M.S.N., R.N., chief patient experience officer at Baptist Health South Florida, says it is crucial to have a passion to see things from a patient's perspective and look at the whole patient journey.²⁴

"Your ability to influence and be very collaborative is going to be key because it takes all these different relationships to make any journey a better journey for a patient. You have to have that broad perspective and a high level of empathy and understanding."

> —**Patricia Rosello**, M.S.N., R.N., Chief Patient Experience Officer, Baptist Health South Florida²⁵

With more focus on the patient journey, the role for chief patient experience officers is evolving and becoming increasingly strategic.²⁶

Integrating patient preferences and values in decision-making

Care collaboration, where patients feel respectfully engaged in the evaluation of their health, is inconsistent.²⁷ While it is expected that patients should be informed and understand any risks, benefits, and possible consequences of different options through discussion and information sharing,²⁸ it is less understood how to integrate an individual patient's values and preferences in the process of SDM.²⁹

Making SDM "collaborative"

Making SDM collaborative means there is a bidirectional exchange of information between patients and providers that helps patients make individualized, informed decisions about their care.³⁰ The process should consider a patient's desired level of involvement and autonomy³¹ as well as an individual patient's values, goals, concerns, and desired quality of life (QoL).³² But the path to values integration is not well defined.³³

While SDM practiced collaboratively can improve informed consent and patient trust, as well as benefit many stakeholders,³⁴ its application in daily practice is still limited—even in the Western world, where collaborative SDM is championed as an ideal.³⁵

Researchers say that providers should not make assumptions about a patient's desired role in decisionmaking and stress the importance of clarifying patients' desires.³⁶ Even characteristics such as age, education, and health literacy skills may not be consistent indictors for how involved a patient wants to be,³⁷ and cultural and generational preferences vary.³⁸

Balancing views for patient-led vs. provider-led care

On one end of the spectrum, some patients want a more active, or "patient-led" form of decision-making, researching their conditions and treatments available.³⁹ On the other end, patients may prefer a more traditional "physician-led" style, assuming the doctor knows best.⁴⁰ But how providers can balance these needs also depends on the providers' own views, which are equally as varied.⁴¹

In Ethiopia, researchers identified a gap between patients' expectations and providers' perception of the patient's role,⁴² showing that providers also exist somewhere on a spectrum between person-centered care and paternalistic care.⁴³ A multi-country study in Asia found varying degrees of "concordance" between countries over the amount of involvement patients prefer (figure 1).⁴⁴ Researchers found this to be the first study to examine the associations of perceived roles in decision-making and patient outcomes among advanced cancer patients in low- and middle-income countries. Joint decision-making was associated with higher well-being and perceived quality of care.⁴⁵

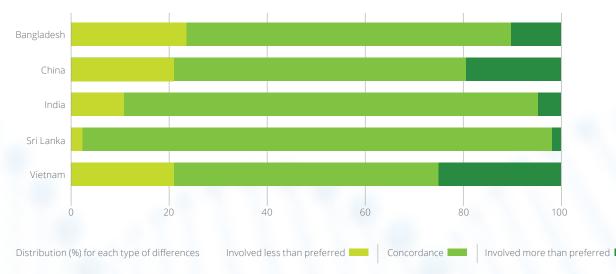


Figure 1. Distribution of discordance/concordance between perceived and preferred roles in decision-making in five Asian countries

Source: Semra Ozdemir, et al., "Patient-Reported Roles in Decision-Making Among Asian Patients With Advanced Cancer: A Multicountry Study," 18 November 2021.

Opportunity for education in a new paradigm of care

One step forward may be gaining a better understanding of various providers' perceptions of patient involvement in SDM.⁴⁶ A small study of medical residents in the Netherlands found that young doctors preferred more traditional, physicianled, decision-making.⁴⁷ Their decision-making appeared to be affected by contextual factors—their medical knowledge and knowledge about SDM and by their beliefs and convictions about their professional responsibilities as a doctor.⁴⁸ While trying to provide patients with the best possible evidence-based treatment, these residents confused SDM with acquiring informed consent for their recommendations.⁴⁹

Education can be an important part of a new paradigm of care, and the international coproduction health network (ICoHN) is an initiative supporting learning in different communities of practice with patients, practitioners, students, and researchers to explore coproduction in SDM.⁵⁰

Bigger opportunities for life sciences in SDM

Life sciences companies are increasingly focused on "informed" decision-making to support SDM.⁵¹ A wellinformed patient is more likely to actively participate in the decision-making process and better understand the potential outcomes and risks of any treatments.⁵² In addition, informed decision-making may help build trust, as even patients who ultimately opt to defer a final treatment decision to a provider are still interested in quality information.⁵³ There is an opportunity to increase awareness about the role of SDM,⁵⁴ and evidence shows that SDM can promote appropriate care, decrease overtreatment, meliorate health outcomes, and thereby, may reduce health care costs.⁵⁵

The use of patient decision aids (PDAs) can help patients participate in decisions to improve both the quality of the decision-making process and satisfaction with their choices.⁵⁶ Life sciences companies that develop PDAs with information on treatment alternatives, potential risks, and benefits might consider how a patient's preferences and values could be addressed.⁵⁷

By championing SDM and facilitating collaborative PDA development with clinicians and decision-makers, patient advocacy groups, and patients, life science companies have an opportunity to show support for strategies that further respect patient rights and responsibilities in the decision-making process.⁵⁸

Some AI tools may prove beneficial to increasing the practice of SDM—but the design and use of these tools should also incorporate patient preferences.⁵⁹ McGill University in Canada, which has been a leader in AI and machine learning (ML) research globally,⁶⁰ conducted a scoping review of AI interventions that were used to facilitate SDM across several countries.⁶¹ Researchers observed a lack of emphasis on patients' values and preferences in the studies.⁶²

McGill researchers found none of the studies on SDM included health care providers or patients in the design and development of the Al interventions. They suggest further research should be conducted to strengthen and standardize the use of Al in different steps of SDM and to evaluate its impact.⁶³

While AI in SDM is in its infancy, there are multiple advances in AI and Generative AI (GenAI) that focus on improving patient journeys across multiple disease areas—from better diagnostics and use of visualization and characterization functionality to support HCPs, faster reimbursement, and more. See the GenAI section of the Outlook for further elaboration on the power and growth of GenAI/AI.

Optimizing touchpoints in the patient experience

A patient experience touchpoint is any point at which a patient interacts with the health care ecosystem as they manage a given condition/affliction, whether through an in-person service or online, through a website, platform, or app.⁶⁴ The sum of all these touchpoints influences a patient's perception of the care they receive and the patient journey.⁶⁵

Strategies to optimize the patient journey should integrate the patients' perspective at each touchpoint.⁶⁶ Specifically and accurately mapping the patient journey can also help identify new opportunities to improve a patient's quality of life (QoL), not limiting actions to acute needs.⁶⁷

Every patient journey can have several stages that are considered inherent to a specific disease.⁶⁸ For example, cancer can present suddenly and decisions regarding treatment can be time sensitive, causing a patient's emotions to run high.⁶⁹ Chronic diseases, like diabetes, typically progress gradually and may often be preventable or mitigated with lifestyle changes.⁷⁰ Every patient's individual journey can also differ within their disease, and care should be holistic and able to adapt to needs as they change over time.⁷¹

In 2024, as person-centered care continues to be a priority, strategic leaders should be looking at possibilities for their organization to improve patient experiences⁷²—even one touchpoint improvement may make a difference in someone's life.

What can't be measured, can't be improved

The health care industry generates a tremendous amount of real-world data (RWD) that provides valuable insights on patients, their diseases, and their patient journeys and care.⁷³ But up to 80% of health outcomes can be driven by nonclinical factors, such as access to transportation, education, job opportunities, nutritious food, and safe housing.⁷⁴

This nonclinical data—referred to as social determinants of health (SDoH)—aren't typically captured in traditional RWD.⁷⁵ SDoH are the environmental conditions where people live, learn, work, play, and worship that affect a wide range of health and quality-of-life outcomes and risks.⁷⁶

These factors need to be better understood to more effectively enhance a patient's journey, which is why, for example, Deloitte has invested in combining Komodo's Healthcare Map with its HealthPrism SDoH data set—one of the largest SDoH data sets in the US—to develop a more comprehensive view of patients, their care journeys, and their outcomes.⁷⁷

For example, digital health technologies and the widespread use of mobile phones can enable, those in low- and middleincome countries, and other disadvantaged patients, to actively participate in their care, despite transportation challenges, through home monitoring devices, health care apps, wearable technology, and telehealth services.⁷⁸

Finding opportunities for digital touchpoints

Because patients have individualized needs and concerns, life science organizations should respond to patients with a personalized engagement approach that put them at the center of care and connects them digitally.⁷⁹

Digitally powered personalized health care plays a part in helping improve access to treatments.⁸⁰ Deloitte's ConvergeHEALTH ConnectTM creates enhanced digital touchpoints across patient journeys.⁸¹ In a stylized manner, you can observe the differences in patient journeys for cancer and chronic disease (figure 2)⁸²

Touchpoints in the patient journey for rare disease

In rare diseases, patients may endure challenging diagnostic journeys and often require multifaceted treatment plans.⁸³ The process typically requires a patient navigate a convoluted system of specialists, testing restrictions, and reimbursement hassles before they're even diagnosed, much less treated.⁸⁴ Some companies are working to make a difference by mitigating the burden and personalizing the experience. For example:

- PANTHERx streamlines the process associated with getting rare disease medications to patients and incorporates patient education and adherence plans. RxARECARE teams specialize in unique disease states and the select medications patients will receive. Personalized care teams work to ease a patient's burden by taking care of the billing process from start to finish and handling contingencies, like getting a damaged refrigerator replaced, and getting costs reimbursed so a patient won't miss a treatment due to improper storage.⁸⁵
- **MMIT** provides patient access data and analytics to pharmaceutical and health care companies. Carolyn Zele is a rare disease survivor that now works as a market access specialist for the company. She says that she advocates daily for manufacturers to understand the plight of patients. "When patients are at their weakest and most vulnerable, they shouldn't have to fight for a diagnosis or help coordinating their own care. They shouldn't have to file multiple appeals to a payer or manufacturer to help pay for their treatment," she says. Zele advises manufacturers to map the twists and turns of the patient journey to become deeply familiar with the existing access barriers. Pharmaceutical companies may improve access to treatments with a deeper understanding of the patient journey.86

Figure 2. Comparison of patient connect across oncology and diabetes patient journeys

Oncology



Source: ConvergeHEALTH by Deloitte

Touchpoints in the patient journey in oncology

Amidst a mounting need for care services, the cancer burden is growing globally. For 2022, the World Health Organization reports that an estimated 20 million new cancer cases were diagnosed, and it projects 35 million new cases will be diagnosed in 2050.⁸⁷

Approximately one in five people develop cancer in their lifetime, but people are living longer after cancer.⁸⁸ Data shows an estimated 53.5 million are still alive five years following a diagnosis,⁸⁹ but many aren't getting the follow-up care they need and face continued health challenges.⁹⁰ Of those that die from the disease, about one in nine are men, and one in 12 are women.⁹¹ Lung, breast, and colorectal cancer are the most prevalent cancers.⁹²

Improving early diagnosis in cancer

To improve the lived experiences of cancer patients, person-centered care should be more than a "nice to have."⁹³ Patients want to be able to navigate all stages of their cancer care easily and efficiently, and personalized patient journeys should include a needs-based approach for the patient as well as their loved ones.⁹⁴

Early symptoms and indications of cancer with prompt presentation are key to early diagnosis.⁹⁵ When cancer care is delayed or inaccessible, chances of survival are lower, more problems are associated with treatment, and costs are higher.⁹⁶

In the UK, the majority of cancers are diagnosed in an emergency room.⁹⁷ Only breast and cervical cancer, and to a lesser degree, colon cancer, are found during routine screenings.⁹⁸ Macmillan Cancer Support, a leading UK charity organization,⁹⁹ is introducing the electronic risk assessment for cancer (ERICA) trial.¹⁰⁰ ERICA is testing six tools as part of Skyline software for clinical effectiveness in improving referral rates particularly in early stages of diagnosis.¹⁰¹

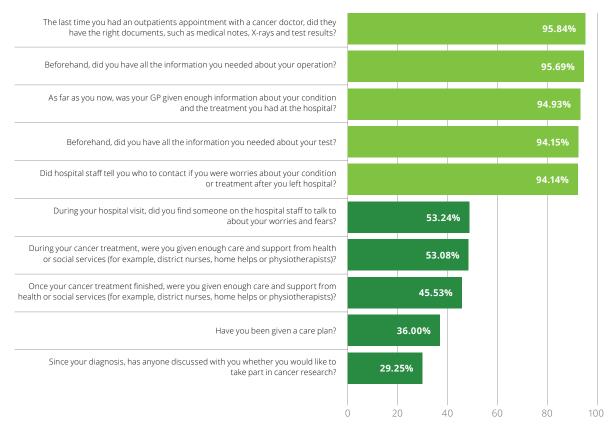
Improving the lived experience with cancer

In a national survey of cancer patient experiences in the UK (figure 3), the NHS fell below 54% in meeting patients' needs for emotional support during hospital care and subsequent treatment (figure 3).¹⁰² Less than half of the patients surveyed felt they had the care and support needed after treatment, including only one-third saying they were given a care plan. An opportunity appears to exist to discuss participation in cancer research as less than 30% say this was discussed with them at any time following diagnosis.¹⁰³

As many people are living longer with cancer, a future vision relies upon ongoing support for people living with cancer during treatment and beyond.¹⁰⁴ People with cancer should always be able to live life fully—in a way that is meaningful for them.¹⁰⁵

Deloitte UK and Macmillan Cancer Support conducted research in the UK on shaping the future health care experience for people with cancer.¹⁰⁶ One forecast of the January 2023 report was the future ambition related to the lived experience of cancer patients, including where the system is failing and where action is needed (figure 4).¹⁰⁷ Organizations may want to engage this vision for scenario planning to help make a better future of health for cancer patients a reality.¹⁰⁸

Figure 3. Patient experience survey, National Health Service (NHS) England cancer care



Source: Picker, National cancer patient experience survey, 2021. Data and tables: 2018

Figure 4. The future of health and the lived experience in cancer, strategies for action

People's understanding and awareness of cancer risks and symptoms

- More people will have a better understanding of cancer risk and their own health generally. This will likely mean more people are seeking action sooner over cancer signs and symptoms, as they have increased access to screening tests which are accepted widely.
- A customized/localized approach will be taken to increase health literacy and raise understanding, awareness, and trust, particularly in less represented communities.

(令) (令) Person-centred care (including well-being)

- People will have equitable access to a personalized care experience.
- There will be greater emphasis on the needs of the individual and measuring outcomes that matter to people living with cancer.
- The use of digital tools at scale will complement the workforce to support people and meet their holistic needs. A greater range of technologies will allow support to be tailored to each individual's needs, maximizing the impact for people living with cancer and the people that matter to them.

Living with and beyond cancer and end of life care*

- As people live longer with cancer alongside other long-term conditions, primary, community and secondary care will coordinate better to provide holistic support.
- There will be big shifts away from siloed working to a more multidisciplinary and cluster medicine way of working.
- A large part of end-of-life care will move from secondary/ tertiary centres to community/ home settings. There will be a cultural shift regarding death and dying, and people living with cancer will expect to have open conversations about end of life and their choices.



- Community diagnostics including blood tests and local diagnostics – will play a much greater role in diagnosing cancer.
- There will be an increased role for community and home-based care to support treatment for less complex cases of cancer care, including innovative solutions (e.g., chemotherapy buses, virtual wards) underpinned by increased cancer knowledge in the generalist workforce.
- This will decrease reliance on specialist centres and increase their capacity to **deliver novel therapies** to treat complex cancers.
- And there will be a reduced requirement for patients to travel long distances to specialist centres, with virtual multidisciplinary teams (MDTs) connecting specialists in tertiary centres with the wider workforce locally.

Source: Deloitte UK and Macmillan Cancer Support, "Shaping the future of cancer care," January 2023.

Navigating cancer care, including after treatment

Cancer care navigation is growing in importance and is a strategy for helping cancer patients overcome barriers across the cancer care continuum.¹⁰⁹ Emerging evidence suggests that providing patients with navigation services improves quality of life and patient satisfaction for care in the survivorship phase and reduces hospital readmission in both the active treatment and survivorship care phases.¹¹⁰ Palliative care data is limited.¹¹¹

Other programs help to address the significant racial, ethnic, and socioeconomic disparities in cancer, including access to screenings.¹¹² After treatment, survivorship programs also help improve quality of life and help patients find resources and a community.¹¹³ Examples of these programs include:

- **Patient navigation services:** In the US, the Biden Cancer Moonshot program is prioritizing supportive services for people affected by cancer, including championing the importance of expanding patient navigation services.¹¹⁴ The program is providing personalized assistance to patients, caregivers, and families to help identify and resolve barriers to high-quality and timely cancer care through care coordination and advocacy, even after treatment.¹¹⁵
- The first patient navigation program in the US was launched in 1990 by Dr. Harold Freeman to improve health outcomes in marginalized communities in New York.¹¹⁶ In late 2023, the US Centers for Medicare & Medicaid Services (CMS) finalized codes for Principal Illness Navigation (PIN) services so providers can receive payment for navigation services. In early 2024, seven large private health insurance companies also agreed to cover the cost of cancer navigators.¹¹⁷
- **Collaborating for health equity:** The American Cancer Society (ASC) and Pfizer launched a three-year initiative targeting improvement in health outcomes in medically underrepresented communities across the US. Efforts are underway to enhance awareness of and access to cancer screenings, clinical trial opportunities, patient support, and comprehensive cancer navigation.¹¹⁸

- Collaborating for health equity with non-clinical support: In late 2023, the ACS launched ACS CARES (Community Access to Resources, Education, and Support), a new multi-channel, customizable program to deliver non-clinical patient navigation support to cancer patients and caregivers. For those not as comfortable with digital tools, the program also places trained college and graduate student volunteers in oncology clinics to help patients and caregivers receive non-clinical, individualized inperson support. A US\$1 million commitment from the Deloitte Health Equity Institute (DHEI) is helping to expand the program.
- **Cancer survivorship program:** Physical activity is an important part of cancer recovery.¹¹⁹ In the US, the "LIVESTRONG at the YMCA" cancer survivorship program organizes small groups of people living with, through or beyond cancer to improve their strength and fitness, while also gaining emotional support from peers.¹²⁰ According to research from the Yale Cancer Center and Dana-Farber/Harvard Cancer Institute, participants in the specialized program experience improved fitness and quality of life, as well as significant decreases in cancer-related fatigue.¹²¹ The 12-week program is offered at over 790 YMCAs and serves 400 communities around the country.¹²²

Life sciences and medtech companies might consider creating, sponsoring, or otherwise getting involved with these types of programs to gain a better understanding of the cancer survivor's journey and ongoing needs. For example, some opportunities might include engaging wearables as part of activities in the fitness program, providing transportation to and from facilities for cancer survivors, and hosting events that raise awareness of mental health support resources or answer questions about clinical trial participation.

Growing demand in diagnostics for early detection, rehabilitation, and prevention

More younger people getting cancer

Survival rates for some cancers have improved dramatically since 1975, rising to 68% from 49%.¹²³ For example, people with non-Hodgkin lymphoma now have a 74% survival rate compared to 47%, 50 years ago.¹²⁴ Improved screening has also led to detection and diagnosis of cancers at earlier stages, when treatment has a higher chance of producing a positive outcome.¹²⁵

But cancer is starting to affect more adults younger than 50 years of age, with an 80% rise in the cancer rate from three decades ago.¹²⁶ One US oncologist started noticing the trend 10 years ago. She was asked to treat a teenager that flew in for treatment from China for a gastrointestinal disease typically found in people 65 years or older, but the cancer was too advanced to treat.¹²⁷

Oncologists around the world are seeing more younger patients with cancers uncommon for young people.¹²⁸ Worldwide, the most common cancer for young adults under 40 is breast cancer,¹²⁹ and more than 90% of women under 40 in the US are diagnosed between 30 and 39.¹³⁰ More than a dozen types of cancers are rising in multiple countries.¹³¹ In the US, colorectal cancer has become the leading cause of death for men under 50.¹³² There is a growing need for better screening, awareness, and treatments.¹³³

Patients with certain cancers, like ovarian cancer and leukemia, also often experience ongoing recurrence and remission,¹³⁴ and these diseases may be managed like a chronic illness.¹³⁵ As people live longer with various cancers, and the number of people with chronic disease increases, reevaluating the role of patient autonomy in chronic disease and cancer may prove beneficial in rebuilding trust and advancing patient-centered care.¹³⁶

New biomarker research underway for earlier diagnosis of Alzheimer's disease

China has become the country with the largest number of Alzheimer's patients with nearly 10 million cases.¹³⁷

However, more than 21% are under the age of 60 and are working age, creating a demand for earlier screening and diagnosis.¹³⁸ Currently, Alzheimer's disease (AD) affects nearly 7 million people in the US and approximately 32 million people worldwide.¹³⁹

The development of more biomarkers offers one of the most promising paths to early diagnosis for AD.¹⁴⁰ Beyond imaging and cerebrospinal fluid (CSF) tests, an urgent need exists for simple, inexpensive, noninvasive, and easily available diagnostic tools such as blood tests to diagnose the disease.¹⁴¹

"The biomarker space right now is advancing rapidly. Plasma and blood biomarkers are moving beyond what we've seen—more highly correlated with stage of disease and presence of pathology and will contribute to improved and earlier detection and the possibility of tailoring treatments for patients."

-Dan O'Connell, CEO, Acumen Pharmaceuticals¹⁴²

Acumen's sabirnetug program (ACU141193) is developing a deeper understanding of key biomarkers related to AD.¹⁴³ A humanized monoclonal antibody (mAb), sabirnetug (ACU193) was discovered and developed based on its selectivity for soluble amyloid-β oligomers (AβOs).¹⁴⁴ By selectively targeting toxic soluble AβOs, sabirnetug aims to directly address a growing body of evidence indicating that soluble ABOs are a primary underlying cause of the neurodegenerative process in Alzheimer's disease. One of its distinguishing factors is the potential for cognitive improvement, in addition to slowing the disease progression.¹⁴⁵ Acumen recently announced the first patient dosed in the company's ALTITUDE-AD study a Phase 2 trial evaluating sabirnetug in in early AD patients.146

Other emerging biomarkers include retinal imaging and skin and saliva tests. Tests with these types of biomarkers are exploratory.¹⁴⁷

Smart devices for more personalized care and rehabilitation

Smart devices are being used for quicker diagnosis and rehabilitation by enabling remote collection of user data and providing health-related feedback for faster, more personalized, and more accurate health care conclusions.¹⁴⁸

- **Smart implants:** Persona IQ "The Smart Knee" by Zimmer Biomet is being used to detect if a patient is progressing as expected through rehabilitation by remotely tracking range of motion, gait disturbance, function, pain, etc.¹⁴⁹ The goal is to reduce readmissions and revisions. The software provides personalized post-operative smart metrics that connect patients through a care management platform and automated data flow.¹⁵⁰
- **Computer vision:** Senseye's novel diagnostic platform for mental health uses digital biomarkers for mental health expressed by eye physiology.¹⁵¹ The brain-based methodology uses computer vision and a proprietary machine learning algorithm that works on any smartphone.¹⁵² The company's first target is post-traumatic stress disorder (PTSD). The device was designed to help clinicians personalize care and diagnose PTSD with a 15-minute ocular test, rather than over months using other forms of evaluation.¹⁵³

Preventative care and direct-to-consumer diagnostic services

As some patients strive for more autonomy, life sciences companies are exploring new channels and partners to engage directly with patients rather than relying solely on HCPs.¹⁵⁴ More direct-to-consumer (DTC) health services are launching to address patient concerns and preferences more expeditiously.¹⁵⁵ As these services become more prevalent, effective, safe, and cost effective, it's likely that they will grow in popularity.

There are blood tests and screening procedures that many feel are informative and preventative, but they may not be covered by insurance, or alternatively, consumers may not want to wait, or pay, for a doctor's appointment to get access.¹⁵⁶ Patients may be told that a test is not necessary, when it might prove lifesaving,¹⁵⁷ and others may be a waste of time.¹⁵⁸ DTC MRI: On Prenovu's website, consumers are called to "put their health in their own hands," so they can catch conditions before they are a crisis.¹⁵⁹ Prenovu offers Al-assisted scans, including a Whole-Body MRI scan, that screens for 500 conditions.¹⁶⁰

Actress and television host Maria Menounos is now one of the rare pancreatic cancer survivors after her cancer was detected early—at stage 2 with a Prenuvo scan.¹⁶¹ With US Food and Drug Administration (FDA)-approved scans and other screenings, most pancreatic cancer is not typically discovered until stage 4, and diseases discovered at this stage commonly have a prognosis of a 1% survival rate at five years after discovery.¹⁶² However, at USD\$2500 and up, the access to such scans are extremely limited and there's some debate about the risks of these scans, including false positives which may lead to unnecessary procedures and costs.

• DTC lab testing: Direct access testing (DAT) or DTC lab testing enables individuals to order their own medical tests directly from a clinical laboratory, which assigns their own HCP to the order.¹⁶³ DAT is subject to a fragmented regulatory landscape and may not be available in some jurisdictions.¹⁶⁴ The DTC lab testing market is projected to reach a hefty US\$1.59 billion by 2030, signifying a paradigm shift in health care dynamics due to personalized diagnostics.¹⁶⁵ Forecasts for the period, 2023 to 2030 show a Compound Annual Growth Rate (CAGR) of 10.8%.¹⁶⁶ Some drivers include the rising incidence of chronic as well as sexually transmitted diseases and the increasing penetration of pharmacogenomic testing within the DTC laboratory testing realm.¹⁶⁷ Challenges include genetic data privacy, the potential for misinterpretation of test results, and the need for professional medical counseling.¹⁶⁸ Other issues—like sample integrity, regulatory concerns, limited test portfolios compared to conventional laboratory testing, and the lack of reimbursement schemesare likely to be headwinds to growth.¹⁶⁹

Managing the chronic disease journey in Type 2 diabetes

Diabetes is a worldwide epidemic and an expensive chronic condition that continues to increase faster than many HCPs can manage.¹⁷⁰ Healthy eating and physical activity are critical to diabetes management, and while some interventions have proven effective at changing certain behaviors, there are still challenges in achieving sustainable long-term results.¹⁷¹

The patient journey in diabetes has changed over the last decade and is now part of digitally powered personalized health care. Many digital solutions include combinations of remote patient monitoring, behavior and lifestyle modification, coaching support, and nutritional ketosis.¹⁷²

The growth of the GLP-1 class of medications for the treatment of obesity and pre-diabetes will also play a disruptive role in the management of Type 2 diabetes. For further insights on the growth of GLP-1 diabetes drugs, see the Value Creation section of the Outlook.

More evidence-based research needed for diabetes digital management tools

Recent research is calling into question the effectiveness of digital management tools used to track and manage patients' Type 2 diabetes.¹⁷³ Peterson Health Technology Institute (PHTI) conducted research that asserts that the leading tools evaluated do not deliver meaningful clinical benefits and increase health care spending relative to usual care.¹⁷⁴ PHTI says users of these tools achieve only small reductions in hemoglobin A1c (HbA1c) compared to those who do not use the tools.¹⁷⁵

PHTI hopes to raise the bar on expectations and evidence, and some agree that there needs to be a more rigorous assessment of solutions.¹⁷⁶ But many, including the Digital Therapeutics Alliance, pushed back on conclusions drawn or the methodology used for the study.¹⁷⁷ Initial data in the research showed that one "promising solution," Virta Health, might be more likely to deliver clinically meaningful benefits.¹⁷⁸ The digital health care company aims to reverse Type 2 diabetes through personalized nutrition therapy and remote medical care, including telehealth, while also controlling prescription costs for patients.¹⁷⁹ PHTI affirmed that glycemic control and remission are more likely with Virta Health if patients can maintain the rigorous dietary requirements of the intervention.¹⁸⁰

In addition, Virta Health recently published its own research on its nutritional therapy in Diabetes Therapy showing it to be a potential off-ramp to GLP-1 drugs.¹⁸¹ Many face the prospect of regaining weight after stopping GLP-1 medications, and Virta Health's results potentially have major implications for employers and plans looking to improve members' health outcomes.¹⁸²

Supporting patient autonomy in chronic disease

An important part of managing a chronic disease is patient autonomy.¹⁸³ Diabetes self-management often requires personal autonomy and a supportive social environment to influence outcomes.¹⁸⁴ Researchers in China found that supporting patient autonomy in Type 2 diabetes could help patients achieve glycemic control—not only at the end of intervention but up to six months after.¹⁸⁵

Patients' personal experiences concerning everyday life with disease or disability shape their knowledge and understanding.¹⁸⁶ Respecting and supporting patient autonomy may not mean providers agree with or confirm a patient's different beliefs and perceptions, but it may be necessary to inform or develop that patient's understanding. Being respectful and seeing the patient view as an expression of their autonomy helps to build trust.¹⁸⁷

Regulators heightened interest in measuring what matters most to patients

Because patients often live with their disease or condition for long periods of time, and clearly understand the intricacies of their symptoms, the US FDA is increasingly looking to understand how patients describe their health status and assess their outcomes without interpretation from others.¹⁸⁸ Input from patient-reported outcome measures (PROs) and clinical outcome assessments (COAs) can then be used to help select or develop tools to measure what matters most to patients as well as shape future policy.¹⁸⁹

To date, health-related quality of life (HRQoL) is assessed inconsistently and there is no validated method to integrate HRQoL data into the assessment of therapeutic agents.¹⁹⁰ Including HRQoL as an endpoint may offer crucial information on functional abilities and treatment side effects from the patient's perspective.¹⁹¹

Utilizing PROs and HRQoL as standard practice in the clinical trial setting could provide a more comprehensive, patient-centered assessment of therapies under development and help guide patientprovider discussions around treatment options in clinical care.¹⁹² Leading pharma companies like Gilead, Sanofi, AstraZeneca, Biogen and Eisai are starting to include newer methods to assess HRQoL for clinical trials in HIV, COPD, diabetic neuropathy, and Alzheimer's disease.¹⁹³

Advancing the future of health with quality of life in longevity

The importance of quality of life is expected to expand as more people live longer,¹⁹⁴ and people's preferences for quality of life versus longer life as they age may influence their longevity.¹⁹⁵ Breakthroughs in the study of longevity—why humans age, how they age, and interventions to slow the aging process—suggest the possibility of some humans significantly surpassing current life expectancies.¹⁹⁶

Extending health span, not just life span

A paradigm shift is underway—from disease-focused treatments to those that address the underlying mechanisms of aging, biological systems, and wellness.¹⁹⁷ The goal is to extend health span, not just life span.¹⁹⁸

The number of aging adults is on an increasing trajectory.¹⁹⁹ Some people may be living longer, but they are doing so with less physical function and a reduced quality of life.²⁰⁰ Also, a digital life has led many to a sedentary life resulting in an increased risk of disease.²⁰¹

Can longevity-focused concepts help improve the current status quo? Deloitte US analyzed 10 therapeutic areas to uncover two extreme scenarios disease areas that are deteriorating and those that are improving (figure 5).²⁰²

In tracking life span over a period of 15 years, deteriorating therapeutic areas saw reduced health span and life span, signifying more years of life with a disability as well as premature death, driven by worsening lifestyle behavior (obesity, Type 2 diabetes) and the growing elderly population.²⁰³ Aging is the leading risk factor for neurological and musculoskeletal disorders. Treatment advances for cancer and cardiovascular disease have been the primary contributors to life span improvement.²⁰⁴

Emerging longevity ecosystem

A growing ecosystem of life sciences, health care, and health tech companies is emerging focused on solutions that address underlying drivers of disease and aging (figure 6).²⁰⁵ Globally, venture capital funding is increasing support for the immense potential of innovative solutions aimed at extending human life and improving health during aging.²⁰⁶ For example, LEAPS by Bayer, headquartered in Leverkusen, Germany, has invested about US\$1.5 billion as of 2023 in various biotech and health-related companies and is dedicated to propelling advancements in aging and age-related diseases.²⁰⁷

Figure 5. Longevity disease matrix



Analysis explained

Health and life span

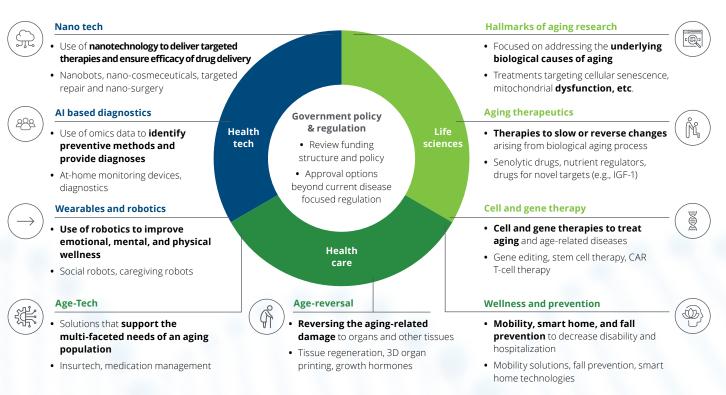
- Chart illustrates the difference of a patient with a disease in 2000 vs. 2015 and whether they experience a better health or life span in the latter.
- For example, the average cancer patient experienced a materially longer health and life span in 2015 (vs. 2000).

Drug approvals

- Number of drug approvals was used as an analogue for the life sciences industry's concentration on a given therapy area.
- No statistical correlation exists between disease area concentration and improvement in health and life spans.

Source: Deloitte US, "Living a 140-year long and healthy life," 2021.

Figure 6. The longevity ecosystem



Source: Deloitte US, "Living a 140-year long and healthy life," 2021.

Life sciences

We expect the convergence between technology, life sciences, and health care to continue supporting a growing ecosystem in pursuit of extending human longevity. Longevity research is poised to revolutionize the therapeutics market, and life sciences companies that opt to embrace a forward-thinking longevity mindset recognize that the future of health is one where therapeutics enable prevention and well-being over treatment-based reactionary care.

Health care

Health care providers should prioritize patient wellness and create hyper-personalized preventative solutions. Because personalized medicine enables a patientcentric approach to well-being and care delivery that has the potential to improve outcomes and reduce cost, personalized medicine is highly likely to continue gaining traction as a prominent feature of the future of health care.

Insurers

Public and private insurance payers should reexamine their offerings and consider adding services and products that also support populations with longer, healthier life spans.

Health Tech

Health tech is rapidly advancing as companies leverage real-world evidence and data and capitalize on the shift to well-being and personalized medicine. Emerging technologies and data-driven decisions are starting to accelerate rapid diagnosis, treatment selection, and delivery. The many benefits of these technologies on the aging population, especially, should not be underestimated.

Patient

Healthy aging varies according to social systems, education, and knowledge about lifestyle behaviors and health care.²⁰⁸ Few studies have recognized the potential of self-care behaviors among older adults to prolong independence later in life, and the role of motivation has largely been ignored with regard to longevity.²⁰⁹ Research from Cardiff University in Wales finds that choiceful behavior, self-reflection, and supported autonomy helped to predict who would live longer.²¹⁰ As companies invest in longevity research, they might also more deeply consider the role of patient autonomy in healthy aging.²¹¹

Contacts

Author

Vicky Levy Deloitte Global Life Sciences Sector Leader vlevy@deloitte.com

Value creation: M&A, partnerships, collaborations, new sources of capital, and shifting portfolios

Chris Caruso Partner Deloitte United States ccaruso@deloitte.com

Teresa Leste Principal Deloitte Monitor tleste@deloitte.com Prateep Menon Principal Deloitte United States pmenon@deloitte.com

Michael Van der boom Partner Deloitte Switzerland mvanderboom@deloitte.ch

Extracting value from Generative AI and emerging technologies

Priya Arora Director Deloitte United Kingdom tpriyaxarora@deloitte.co.uk

Debashish Banerjee Partner Deloitte India debashishb@deloitte.com

Deborshi Dutt Principal Deloitte United States debdutt@deloitte.com Adam Israel Senior Manager Deloitte United States adisrael@deloitte.com

Aditya Kudumala Principal Deloitte United States akudumala@deloitte.com

Anjan Roy Managing Director Deloitte United States anjroy@deloitte.com

Pricing pressures rising globally, threats of impacts on R&D innovation worldwide

Marc Abels Partner Deloitte Belgium maabels@deloitte.com

Brian Corvino Principal Deloitte United States bcorvino@deloitte.com Anne Phelps Principal Deloitte United States annephelps@deloitte.com

Hanno Ronte Partner Deloitte United Kingdom hronte@deloitte.co.uk

Accelerating speed of time to value in R&D

Dawn Anderson Managing Director Deloitte United States dawanderson@deloitte.com

Andrew Bolt Partner Deloitte United States anbolt@deloitte.com Kevin Dondarski Partner Deloitte United States kdondarski@deloitte.com

Colin Terry Partner Deloitte United Kingdom colterry@deloitte.co.uk

Shifting trends in openness: Globalization vs. localization and impacts for multinational companies

Jens Ewert Leader Deloitte China jensewert@deloitte.com.cn

Wataru Hamaguchi Partner Deloitte Japan whamaguchi@tohmatsu.co.jp

Alan MacCharles Partner Deloitte China amaccharles@deloitte.com.cn Shinji Nishigami Partner Deloitte Japan snishigami@tohmatsu.co.jp

Carrie Xiao Leader Deloitte China carriexiao@deloitte.com.cn

Achieving better patient outcomes with personalized experiences and shared decision-making

Patricia Gee Partner Deloitte Switzerland pgee@deloitte.ch

Elizabeth Hampson Partner Deloitte United Kingdom ehampson@deloitte.co.uk

Ryan Hoffmeister Principal Deloitte United States rhoffmeister@deloitte.com **Brad Maruca** Managing Director Deloitte United States bmaruca@deloitte.com

Mark Miller Managing Director Deloitte United States markmiller@deloitte.com

Acknowledgements

We would like to thank the following individuals for their contributions to this report: Angela Dunn, Karen Taylor, Emily May, Jake Zhao, and Zara King, Terry Koch, Tapsi Bansal, Pallavi Shirsat, Dorin Shah, and Ketaki Soman.

Learn more

Interested in learning more about Value creation: M&A, partnerships, collaborations, new sources of capital, and shifting portfolios and its impact on global life sciences? Check out these Deloitte publications:

Measuring value from digital transformation

Biopharma's digital supply chain

Life Sciences M&A Trends

Health plans' financial performance

Interested in learning more about **Extracting value from Generative AI and emerging technologies** and its impact on global life sciences? Check out these Deloitte publications:

Realizing Transformative Value from AI and Generative AI in Life Sciences

Applications of AI in healthcare

Can Life Sciences Companies Unlock the Full Value of GenAl?

Digital Transformation in Life Sciences

Can tech help keep patients safe during climate emergencies?

Interested in learning more about **Pricing pressures rising globally, threats of impacts on R&D innovation worldwide** and its impact on global life sciences? Check out these Deloitte publications:

Realising the promise of cell and gene therapies in Asia Pacific

Medtech Services: Beyond the Device with XaaS

Interested in learning more about **Accelerating speed of time to value in R&D** and its impact on global life sciences? Check out these Deloitte publications:

Unleash Al's potential - Measuring the return from pharmaceutical innovation – 14th edition

Opportunities for improvement in early clinical development trials

Drug launch success

Interested in learning more about **Shifting trends in openness: Globalization vs. localization and impacts for multinational companies** and its impact on global life sciences? Check out this Deloitte publication:

Biomedical innovation

Interested in learning more about **Achieving better patient outcomes with personalized experiences and shared decision-making** and its impact on global life sciences? Check out this Deloitte publication:

Community-based clinical trials

Endnotes

Value creation: M&A, partnerships, collaborations, new sources of capital, and shifting portfolios

- 1. Chris Dokomajilar, "Healthcare and Life Sciences Deal and Funding Review of 2023," DealForma, 25 January 2024.
- Matthew W. Abbott, "M&A at a Glance (2023 Year-End Roundup)," Paul Weiss, accessed 3, April 2024.
- 3. Deloitte, "Life sciences M&A 2023 trends", 2024.
- 4. Raveena Bhambra, "Top 20 biopharma deals of 2023," Biopharma Dealmakers, accessed 3, April 2024.
- Eric Sagonowsky, "The top 10 biopharma M&A deals of 2023," Fierce Pharma, accessed 3 April 2024.
- 6. Gwendolyn Wu, "5 questions facing emerging biotech in 2024," BioPharma Dive, accessed 3 April 2024.
- Pfizer, "Pfizer Completes Acquisition of Seagen," press release, 14 December 2023.
- Federal Trade Commission, "FTC Approves Final Order Settling Horizon Therapeutics Acquisition Challenge," press release, 14 December 2023.
- 9. Chris Dokomajilar, "Healthcare and Life Sciences Deal and Funding Review of 2023."
- 10. Ibid.
- 11. Pfizer, "Pfizer Invests \$43B to Battle Cancer," 13 March 2023.
- 12. Ibid.
- 13. Deloitte, "Life sciences M&A 2023 trends," 2024.
- Neil Versel, "Biopharma Layoff Tracker 2024: Carisma, Omega, Xilio and More Cut Staff," BioSpace, 2 April 2024.
- 15. Deloitte, "Life sciences M&A 2023 trends," 2024.
- 16. Ibid.
- 17. Gwendolyn Wu, "5 questions facing emerging biotech in 2024."
- Madeline Shi, "Meet the 5 most active PE investors in life sciences," PitchBook, 3 December 2023.
- 19. Deloitte, "Life sciences M&A 2023 trends."
- 20. Ibid.
- 21. "Medtech M&A outlook in 2024," Eversheds Sutherland, accessed 3 April 2024.
- 22. Deloitte, "Life sciences M&A 2023 trends."
- 23. Susan Kelly, "Illumina to part with Grail, ending battle with

regulators," MedTech Dive, accessed 3 April 2024.

- 24. Elise Reuter, "Medtronic scraps plans to buy insulin patch-pump maker EOFlow," MedTech Dive, 7 December 2023.
- 25. Deloitte, "Life sciences M&A 2023 trends."
- Deloitte, "Life sciences and Health Care Quarterly Update," Q4 2023.
- Vito Sperduto, "Sponsors can operate in high-rates environments. It's a very resilient asset class.," RBC Capital Markets, 29 August 2023.
- 28. Madeline Shi, "Meet the 5 most active PE investors in life sciences."
- 29. Madeline Shi, "Meet the 5 most active PE investors in life sciences."
- 30. Deloitte, "Life sciences M&A 2023 trends."
- 31. Eva Mathews, "EQT to take UK's Dechra Pharma private in about \$6 bln deal," Reuters, 2 June 2023.
- Loukia Gyftopoulou, "Private Equity's Hunt for Funds Is Pushing Firms to Middlemen," Bloomberg, 19 December 2023.
- Rich Croghan, "Life Sciences Industry Market and Transaction Trends Update," Moss Adams, 21 December 2023.
- Ben Fidler, "Arch, a prolific biotech creator, is raising \$3B for startup investing," BioPharma Dive, 2 February 2024.
- 35. Ibid.
- 36. Ben Fidler, "Biotech IPOs are the industry's lifeblood. Track how they're performing here.," BioPharma Dive, 1 April 2024.
- 37. Ibid.
- Gwendolyn Wu, "Gene editing biotech Metagenomi pulls off nearly \$94M IPO," BioPharma Dive, 8 February 2024.
- Annalee Armstrong, "Biotech bankruptcies hit 10-year peak in 2023," Fierce Biotech, 12 February 2024.
- 40. Ibid.
- 41. Ibid.
- 42. "Big Pharma Partnerships in 2023: A Comprehensive Overview," Maven Bio Research, 19 January 2024.
- 43. Deloitte, "Life sciences M&A 2023 trends."
- 44. "Verge and AZ Ink Potential \$840M Drug Discovery Deal," Inside Precision Medicine, 8 September 2023.

- 1. Ibid.
- AbbVie "AbbVie and BigHat Biosciences Announce Research Collaboration to Leverage Artificial Intelligence and Machine Learning to Discover Next-Generation Therapeutic Antibodies," press release, 5 December 2023.
- 3. Raveena Bhambra, "Top 20 biopharma deals of 2023."
- "Big Pharma Partnerships in 2023: A Comprehensive Overview," Maven Bio Research, 19 January 2024.
- 5. Raveena Bhambra, "Top 20 biopharma deals of 2023."
- 6. "Navigating Uncertainty 2023 M&A Trends Survey," Deloitte, 2023.
- Annalee Armstrong, "Biotech bankruptcies hit 10-year peak in 2023," Fierce Biotech, 12 February 2024.
- Solomon Slim, "Themes from BIO Europe," Evaluate, 17 November 2023.
- 9. Deloitte, "Regulatory realities amid M&A momentum," 2021.
- Calliditas Therapeutics, "Calliditas Therapeutics and Everest Medicines Enter into an Agreement to Develop and Commercialize Nefecon for IgA Nephropathy in Greater China and Singapore," press release, 10 June 2019.
- Nicola Moore, "Why is it so difficult for some cultures to say No?," LinkedIn, 2 January 2019.
- Margaret Anderson, "Unlocking the potential of biomedical innovation: The crucial role the government and partnerships play in accelerating progress," Deloitte, 23 May 2023.
- 13. Ibid.
- 14. Ibid.
- 15 Ibid
- 16. Ibid.
- 17. "Medtech Report," PitchBook, 28 November 2023.
- Rich Croghan, "Life Sciences Industry Market and Transaction Trends Update," Moss Adams, 21 December 2023.
- 19. "Medtech Report," PitchBook.
- Nick Paul Taylor, "Roundup: Medtech M&A slump continues but analysts predict uptick in 2024," MedTech Dive, accessed 3 April 2024.
- 21. Ibid.

- Susan Kelly, "Medtronic to chase Boston Scientific, Abbott in left atrial appendage closure market," MedTech Dive, 28 November 2023.
- 23. Susan Kelly, "Intuitive's venture capital arm launches second investment fund," MedTech Dive, 5 December 2023
- 24. "How We Invest @ JJDC," Johnson & Johnson Innovation, 2023.
- 25. "Johnson & Johnson Development Corporation," Crunchbase, 2024.
- 26. Susan Kelly, "Intuitive's venture capital arm launches second investment fund,"
- Julie Bishop, "Intuitive Ventures Closes \$150 Million Fund II to Continue Investment in Startups Reimagining Minimally Invasive Care," Business Wire, 4 December 2023.
- Iain Macmillan, "The path to thrive: M&A strategies for a brave new world," Deloitte, 2023.
- Deloitte, "New year, new opportunities: M&A life sciences trends," 2024.
- "Biden-Harris Administration Designates 31 Tech Hubs Across America," U.S. Economic Development Administration, 23 October 2023.
- 31. Jeanette Miriam Lorenz, "How quantum computing could be helpful for medical diagnostics," Fraunhofer, 7 July 2021.
- "Minister Boissonnault announces federal investment to support Alberta's health technology sector," Government of Canada, 19 December 2023.
- 33. "Multi-million-pound funding boost for medical device innovation in Scotland," Medical Plastics News, 14 December 2023.
- Michelle Moore, "NHS to receive \$26.7m to fund AI," Medical Device Network, 26 June 2023.
- 35. "Australia invests \$50 M into BioMedTech Incubator programme," BioSpectrum Asia, 23 March 2023.
- Melanie Senior, "Cancer-targeting antibody-drug conjugates drive dealmaking frenzy," Nature Biotechnology volume 42 (2024), pp. 362–66.
- Fraiser Kansteiner, "Daiichi Sankyo plots €1B expansion to beef up antibody-drug conjugate production in Germany," Fierce Pharma, 20 February 2024.
- Melanie Senior, "Cancer-targeting antibody-drug conjugates drive dealmaking frenzy."

- 1. Ibid.
- 2. Ibid.
- 3. Ibid.
- Angus Liu, "JPM24: As cancer players jump head-first into ADC field, Novartis CEO explains how he's resisted the temptation," Fierce Pharma, 8 January 2024.
- 5. Ibid.
- Berkeley Lovelace Jr., "What to know about Zepbound, Eli Lilly's new weight loss drug," NBC Health, 9 November 2023.
- "Market capitalization of Novo Nordisk (NVO)," CompaniesMarketCap, 2024.
- "Market capitalization of Eli Lilly (LLY)," CompaniesMarketCap, 2024.
- 9. "Obesity Drugs Boost Pharma's Growth Outlook," Morgan Stanley, 6 September 2023.
- 10. "The increase in appetite for obesity drugs," J.P. Morgan, 29 November 2023.
- 11. Lisa Jarvis, "Obesity medicine's foggy future is getting clearer," Medical Xpress, 12 February 2024.
- 12. "The increase in appetite for obesity drugs," JPMorgan Chase, 29 November 2023.
- Jennifer Couzin-Frankel, "2023 Breakthrough of the Year," American Association for the Advancement of Science, 14 December 2023.
- Walter Beckwith, "Science's 2023 Breakthrough: GLP-1 Agonists Show Promise Against Obesity-Associated Disease," American Association for the Advancement of Science, 15 December 2023.

- Kyle LaHucik, "Lilly partners with startup Fauna Bio to see if a squirrel's hibernation could lead to new obesity drugs," Endpoints News, 21 December 2023.
- Associated Press, "Medicare won't pay for new weight-loss drugs, putting them out of reach for older Americans," Fast Company, 28 December 2023.
- George Hampton, "Europe's lessons for the U.S. on how to cover weight loss drugs," STAT, 14 December 2023.
- Associated Press, "Medicare won't pay for new weight-loss drugs, putting them out of reach for older Americans," Fast Company, 28 December 2023.
- George Van Antwerp, "Growth of GLP-1s has implications for multiple stakeholders."
- George Hampton, "Europe's lessons for the U.S. on how to cover weight loss drugs," STAT, 14 December 2023.
- 21. Ibid.
- 22. Irena Maragkou, "Biotechs ride obesity drug wave with novel approaches that go beyond GLP-1RAs," MSN, 15 February 2024.
- Annika Kim Constantino, "The weight loss drug boom isn't over yet — here's what to expect in the year ahead," CNBC, 17 December 2023.
- 24. Reuters, "Roche joins race for obesity drugs with \$2.7 billion Carmot deal," accessed 3 April 2024.
- Irena Maragkou, "Biotechs ride obesity drug wave with novel approaches that go beyond GLP-1RAs," MSN, 15 February 2024.
- Jacob Robbins, "Weight loss startups ride the Ozempic, Wegovy wave," PitchBook, 16 October 2023.
- 27. Deloitte, "Life sciences M&A 2023 trends," 2024.

Extracting value from Generative AI and emerging technologies

- Krystal Hu, "ChatGPT sets record for fastest-growing user base analyst note," Reuters, 2 February 2023.
- "A holistic framework for evaluating foundation models," Center for Research on Foundational Models.
- 3. "A new frontier in artificial intelligence: Implications of Generative Al for businesses," Deloitte Al Institute, 2023.
- "The State of Generative Al in the Enterprise: Now decides next," Deloitte, 2024.
- 5. Ibid.
- Steven Russolillo, "Amazon CEO Touts AI Revolution While Committing to Cost Cuts," The Wall Street Journal, 11 April 2024.
- 7. Børge Brende, LinkedIn, 11 April 2024.
- 8. "Winter 2024 Fortune/Deloitte CEO Survey," Deloitte, 3 April 2023.
- 9. Ibid.
- Pete Lyons and Leena Gupta, "2024 Outlook for Life Sciences GenAl, drug prices, economy likely to influence strategy," Deloitte, 6 December 2023.
- 11. Deloitte analysis.
- 12. "Realizing Transformative Value from AI & Generative AI in Life Sciences," Deloitte, April 2024.
- 13. Ibid.
- 14. Ibid
- 15. "A new frontier in artificial intelligence: Implications of Generative AI for businesses," Deloitte AI Institute, 2023.
- Damien Garde, Allison DeAngelis and Adam Feuerstein, "Live! From JPM 2024," Stat News, 11 January 2024.
- 17. "The healthcare data explosion," RBC Capital Markets.
- Allie Nawrat, "Collaboration not competition: is big pharma and big tech a recipe for success?" Pharmaceutical Technology, 24 March 2021.
- Damien Garde, Allison DeAngelis and Adam Feuerstein, "Live! From JPM 2024," Stat News, 11 January 2024.
- Rowan Walrath, "AI takes center stage at J.P. Morgan Healthcare Conference," Chemical & Engineering News, 8 January 2024.
- 21. "Nvidia joins 1 trillion club fueled by rise in Al," The Wall Street Journal.

- Gwendolyn Wu, Delilah Alvarado, and Ben Fidler, "JPM24: Nvidia's Al dreams, Sarepta's rosy outlook and Jeff Jonas' new job," Biopharm Dive, 8 January 2024.
- 23. Rowan Walrath, "AI takes center stage at J.P. Morgan Healthcare Conference," Chemical & Engineering News, 8 January 2024.
- Rory Kelleher, "NVIDIA Collaborates With Genentech to Accelerate Drug Discovery Using Generative AI," NVIDIA, 21 November 2023.
- 25. "Artificial Intelligence," NVIDIA.
- 26. Tom Warren, "Microsoft's Copilot is getting OpenAl's latest models and a new code interpreter," The Verge, 5 December 2023.
- "Novo Nordisk partners with Microsoft for Al-driven drug discovery," Pharmaceutical Technology, 13 September 2022.
- Hadas Bitran, "Microsoft empowers health organizations with generative AI and actionable data insights," Microsoft, 10 October 2023.
- Eric Boyd, "Microsoft and Epic expand Al collaboration to accelerate generative Al's impact in healthcare, addressing the industry's most pressing needs," Microsoft, 22 August 2023.
- 30. "Siemens and Microsoft partner to drive cross-industry Al adoption," Microsoft, 31 October 2023.
- Shania Kennedy, "Duke Health, Microsoft Launch Generative Artificial Intelligence Partnership," Health IT Analytics, 2 August 2023.
- Ashley Capoot and Annika Kim Constantino, "Google Cloud launches A.I.-powered tools to accelerate drug discovery, precision medicine," CNBC, 16 May 2023.
- "Google and Ginkgo: Foundry-Scale Data Meets Al," Ginkgo Bioworks.
- "Insmed and Google Cloud enter Al drug development deal," Pharmaceutical Technology, 25 October 2023.
- 35. Ibid.
- 36. "Generative AI in Healthcare & Life Sciences," Amazon.
- 37. Fraiser Kansteiner, "Amgen expands pact with Amazon to usher drug manufacturing into the AI era," 29 November 2023.
- "EVERSANA Builds on Commitment to "Pharmatize" AI with Amazon Web Services, Introduces Transformative Medical & Regulatory Review Solution," Eversana, 27 November 2023.
- 39. "Pfizer at AWS re:Invent 2023," Amazon, 2023.

- Rahul Neel Mani, "How Gen Al Is Helping Pfizer Change Healthcare Narrative," CIO.inc, 6 December 2023.
- 2. "Unveiling Our Drug Discovery Pipeline," Recursion.
- 3. "Recursion OS: The Heart of Our Operations," Recursion.
- 4. "A Phenomics Platform Combining Imaging and Artificial Intelligence," Recursion.
- Brian Buntz, "Recursion partners with NVIDIA to unveil Phenom-Beta, democratizing access to its \$1 Billion phenomics investment," 10 January 2024.
- Ben Mabey, "Nothing Short of Phenomenal: New Deep Learning Model Available on NVIDIA's BioNeMo Platform," Recursion, 9 January 2024.
- Ben Mabey, "Recursion and NVIDIA: Shaping the Future," Recursion, 12 July 2023.
- "Recursion CEO Chris Gibson: There's real opportunity to leverage A.I. to speed up drug development," CNBC, 12 July 2023.
- Chip Huyen, "Multimodality and Large Multimodal Models (LMMs)," 10 October 2023.
- 10. Tarun Mathur, Sameer Lal, "Transform Content Development in the Life Sciences," Indegene Insight, 2023.
- 11. "The Generative AI Dossier," Deloitte AI Institute, 2023.
- Deb Gordon, "Will AI Improve Healthcare? Consumers Think So, New Survey Shows," Forbes, 22 November 2023.
- 13. "Realizing Transformative Value from AI & Generative AI in Life Sciences," Deloitte, April 2024.
- 14. Vicky Levy and Pete Lyons, "Can life sciences companies unlock the full value of GenAI?" Deloitte, 3 October 2023.
- 15. "The Generative Al Dossier," Deloitte Al Institute, 2023.
- 16. Ibid.
- 17. Daniel Truhn, Jan-Niklas Eckardt, Dyke Ferber, and Jacob Nikolas Kather, "Large language models and multimodal foundation models for precision oncology," NPJ Precision Oncology, 22 March 2024.
- 18. "Generative AI is all the rage," Deloitte AI Institute, 2023.
- Pete Lyons and Leena Gupta, "2024 Outlook for Life Sciences GenAl, drug prices, economy likely to influence strategy," Deloitte, 6 December 2023.

- Tom Davenport and Maryam Alavi, "How to Train Generative Al Using Your Company's Data," Harvard Business Review, 6 July 2023.
- 21. "A new frontier in artificial intelligence: Implications of Generative AI for businesses," Deloitte AI Institute, 2023.
- 22. Vicky Levy and Pete Lyons, "Can life sciences companies unlock the full value of GenAI?" Deloitte, 3 October 2023.
- 23. Alok Singh, "What is "string of pearls" strategy in business/ Acquisitions?" LinkedIn, 28 October 2016.
- 24. "Realizing Transformative Value from AI & Generative AI in Life Sciences," Deloitte, April 2024.
- 25. "Using Generative AI for Data Generation and Analysis," Michigan Institute for Data Science, University of Michigan.
- 26. Vicky Levy and Pete Lyons, "Can life sciences companies unlock the full value of GenAI?" Deloitte, 3 October 2023.
- 27. "Generative AI is all the rage," Deloitte AI Institute, 2023.
- 28. Deloitte analysis.
- 29. "A new frontier in artificial intelligence: Implications of Generative AI for businesses," Deloitte AI Institute, 2023.
- 30. Ibid.
- 31. Ibid.
- 32. Ibid.
- 33. Ibid.
- "Deploying LLMs in the Enterprise: Via API On-Premise," Calypso AI, 8 September 2023.
- "Large language Models (LLMs) A Backgrounder," Deloitte & Nasscom, September 2023.
- 36. Brian Fitzgerald, "The Emergence of Private Large Language Models in the Life Sciences Industry: Revolutionizing Generative AI," P360, 24 October 2023.
- 37. "A new frontier in artificial intelligence: Implications of Generative AI for businesses," Deloitte AI Institute, 2023.
- Jacob Robbins, "Why generative AI orchestration startups are poised for growth in 2024,"PitchBook, 3 January 2024.
- 39. Ibid.

- 40. "Now decides next: Insights from the leading edge of generative Al adoption," Deloitte Al Institute, January 2024.
- I. Glenn Cohen, Theodoros Evgeniou, and Martin Husovec, "Navigating the New Risks and Regulatory Challenges of GenAl," Harvard Business Review, 20 November 2023.
- 42. "AI Act," European Commission.
- "Proactive risk management in Generative AI," Deloitte AI Institute, 2023.
- I. Glenn Cohen, Theodoros Evgeniou, and Martin Husovec, "Navigating the New Risks and Regulatory Challenges of GenAl," Harvard Business Review, 20 November 2023.
- 45. "Gartner Says More Than 80% of Enterprises Will Have Used Generative AI APIs or Deployed Generative AI-Enabled Applications by 2026," Gartner, 11 October 2023.
- "Proactive risk management in Generative AI," Deloitte AI Institute, 2023.
- I. Glenn Cohen, Theodoros Evgeniou, and Martin Husovec, "Navigating the New Risks and Regulatory Challenges of GenAl," Harvard Business Review, 20 November 2023.
- 48. Mike Bechtel and Bill Briggs, "Genie out of the bottle: Generative Al as growth catalyst," Deloitte Insights, 2023.
- 49. Stuart Lauchlan, "Salesforce research finds business buyer and consumer trust levels in Al decline despite the generative hype cycle," Diginomica, 29 August 2023.
- 50. Ibid.
- 51. "Trustworthy AI: Bridging the ethics gap surrounding AI," Deloitte AI Institute, 2023.
- 52. "Proactive risk management in Generative AI," Deloitte AI Institute, 2023.
- 53. "Trustworthy AI: Bridging the ethics gap surrounding AI," Deloitte AI Institute, 2023.
- 54. Joe McKendrick, "The Case For Chief Al Officer: A Role Whose Time Has Come?," Forbes, 9 October 2023.
- 55. Mike Bechtel and Bill Briggs, "Genie out of the bottle: Generative Al as growth catalyst," Deloitte Insights, 2023.

- 56. Cameron Hashemi-Pour, Nick Barney, and Sarah Lewis, "Artificial intelligence (AI) governance, Tech Target, 2023.
- 57. Deloitte analysis.
- I. Glenn Cohen, Theodoros Evgeniou, and Martin Husovec, "Navigating the New Risks and Regulatory Challenges of GenAl," Harvard Business Review, 20 November 2023.
- 59. Ibid.
- 60. Oliver Steck and Malka Fraiman, "A global look at generative Al regulations in life sciences," Deloitte, 2024.
- 61. Ibid.
- 62. Ibid
- 63. "Now decides next: Insights from the leading edge of generative Al adoption," Deloitte Al Institute, January 2024.
- I. Glenn Cohen, Theodoros Evgeniou, and Martin Husovec, "Navigating the New Risks and Regulatory Challenges of GenAl," Harvard Business Review, 20 November 2023.
- 65. Ibid.
- 66. "Now decides next: Insights from the leading edge of generative Al adoption," Deloitte Al Institute, January 2024.
- 67. Tate Ryan-Mosley, "The inside scoop on watermarking and content authentication," MIT Technology Review, 6 November 2023.
- "FACT SHEET: President Biden Issues Executive Order on Safe, Secure, and Trustworthy Artificial Intelligence," The White House, 30 October 2023.
- Tate Ryan-Mosley and Melissa Heikkilä, "Three things to know about the White House's executive order on AI," MIT Technology Review, 30 October, 2023.
- 70. Ibid
- Tate Ryan-Mosley, Melissa Heikkilä, Zeyi Yang, "What's next for Al regulation in 2024?" MIT Technology Review, 5 January 2024.
- 72. "Artificial Intelligence Act: MEPs adopt landmark law," European Parliament, 13 March 2024.
- 73. "EU AI Act: first regulation on artificial intelligence," European Parliament, 6 August 2023.

- Andrada Fiscutean, "How the EU AI Act regulates artificial intelligence: What it means for cybersecurity," CSO, 13 December 2023.
- 2. "EU AI Act: first regulation on artificial intelligence," European Parliament, 6 August 2023.
- "Artificial Intelligence Act: MEPs adopt landmark law," European Parliament, 13 March 2024.
- 4. "EU AI Act: first regulation on artificial intelligence," European Parliament, 6 August 2023.
- 5. Ibid.
- Melissa Heikkilä, "Five things you need to know about the EU's new AI Act," MIT Technology Review, 11 December 2023.
- 7. Tate Ryan-Mosley, Melissa Heikkilä, Zeyi Yang, "What's next for Al regulation in 2024?" MIT Technology Review, 5 January 2024.

- Kelvin Chan, "Europe agreed on world-leading AI rules. How do they work and will they affect people everywhere?" AP News, 11 December 2023.
- 9. Ibid.
- 10. "Singapore's Approach to Al Governance," Personal Data Protection Commission Singapore, 2023.
- 11. Ibid.
- 12. "Proactive risk management in Generative AI," Deloitte AI Institute, 2023.
- "Benefits and Limitations of Generative AI," Deloitte AI Institute, 2023.
- 14. Mike Bechtel and Bill Briggs, "Genie out of the bottle: Generative Al as growth catalyst," Deloitte Insights, 2023.

Pricing pressures rising globally, threats of impacts on R&D innovation worldwide

- 1. "Global Use of Medicines," IQVIA, January 2024.
- 2. "The Global Health Observatory: Share of Total Pharmaceutical Expenditure in Total Health Expenditure," WHO.
- "World Health Organization Global Health Expenditure database," WHO, April 2023
- 4. "Global Use of Medicines," IQVIA, January 2024.
- 5. Ibid.
- 6. Ibid.
- 7. Ibid.
- 8. Ibid.
- 9. Deloitte analysis
- Pete Lyons and Leena Gupta, "2024 Outlook for Life Sciences GenAl, drug prices, economy likely to influence strategy," Deloitte, 6 December 2023.
- Jay Bhatt, "How might IRA's drug-pricing provisions affect stakeholders?" 28 September 2023.
- Pete Lyons and Leena Gupta, "2024 Outlook for Life Sciences GenAl, drug prices, economy likely to influence strategy," Deloitte, 6 December 2023.
- "Voluntary scheme for branded medicines pricing and access (VPAS) – media fact sheet," UK Department of Health and Social Care, March 2023.
- 14. Ibid.
- 15. Ibid.
- 16. Alex Watt and Chia Lin, "Over 2,000 drugs in Japan undergo an average price reduction of 9.4% in April," April 2023.
- Zheng Zhut, Quan Wang, Qiang Sun, Joel Lexchin and Li Yang, "Improving access to medicines and beyond: the national volume-based procurement policy in China," BMJ Global Health.
- "The global battle over high drug prices," The Economist, 21 May 2019.
- Pete Lyons and Leena Gupta, "2024 Outlook for Life Sciences GenAl, drug prices, economy likely to influence strategy," Deloitte, 6 December 2023.
- Matej Mikulic, "U.S. pharmaceutical industry statistics & facts," 18 December 2023.
- 21. "Everything you need to know about Medicare reforms," Pan Foundation,

- Jay Bhatt, "How might IRA's drug-pricing provisions affect stakeholders?" 28 September 2023.
- Juliette Cubanski, "FAQs about the Inflation Reduction Act's Medicare Drug Price Negotiation Program," 31 January 2024.
- 24. Mark Johnson, "What to know about the Biden administration's drug price negotiations," 29 August 2023.
- 25. "New HHS Actions and Research Highlight How President Biden's Administration is Lowering Prescription Drug Costs," US Department of Health and Human Services, 14 December 2023.
- 26. Ibid.
- 27. Tami Luhby, "Medicare now negotiating price of drug that costs \$7,100 in US vs. \$900 in Canada," 6 February 2024.
- Mark Johnson, "What to know about the Biden administration's drug price negotiations," 29 August 2023.
- Mackenzie Beard, "PhRMA CEO: "Medicare price negotiations are 'black box'," 31 January 2024.
- Caitlin Owens, "The challenge for Medicare drug negotiators: How to value a medicine's benefits," 1 February 2024.
- "New HHS Actions and Research Highlight How President Biden's Administration is Lowering Prescription Drug Costs," US Department of Health and Human Services, 14 December 2023.
- 32. Mark Johnson, "What to know about the Biden administration's drug price negotiations," 29 August 2023.
- Juliette Cubanski, Tricia Neuman and Meredith Freed, "Explaining the Prescription Drug Provisions in the Inflation Reduction Act," 24 January 2023.
- "Interested Parties Memo: President Biden Takes On Big Pharma and Is Lowering Prescription Drug Prices," The White House, 1 February 2024.
- 35. Tami Luhby, "Medicare now negotiating price of drug that costs \$7,100 in US vs. \$900 in Canada," 6 February 2024.
- Andrew W. Mulcahy, Daniel Schwam and Susan L. Lovejoy, "International Prescription Drug Price Comparisons Estimates Using 2022 Data," 1 February 2024.
- "Tales of the Unsurprised: U.S. Brand-Name Drug Prices Fell for an Unprecedented Sixth Consecutive Year (And Will Fall Further in 2024)," Drug Channels, 3 January 2024.
- 38. Ibid.
- Susan L. Hayes, Sara R. Collins and David C. Radley, "How Much U.S. Households with Employer Insurance Spend on Premiums and Out-of-Pocket Costs: A State-by-State Look," 23 May 2019.

- 1. "Research and Development in the Pharmaceutical Industry," Congressional Budget Office, April 2021.
- 2. "Tales of the Unsurprised: U.S. Brand-Name Drug Prices Fell for an Unprecedented Sixth Consecutive Year (And Will Fall Further in 2024)," Drug Channels, 3 January 2024.
- 3. Mackenzie Beard, "PhRMA CEO: "Medicare price negotiations are 'black box," 31 January 2024.
- 4. "Tales of the Unsurprised: U.S. Brand-Name Drug Prices Fell for an Unprecedented Sixth Consecutive Year (And Will Fall Further in 2024)," Drug Channels, 3 January 2024.
- 5. Mackenzie Beard, "PhRMA CEO: "Medicare price negotiations are 'black box'," 31 January 2024.
- Arthur Gale, "If Pharmacy Benefit Managers Raise Drug Prices, Then Why Are They Needed?" July 2023
- 7. Ibid.
- Sara Sirota, "Why We Should Ban PBM Rebates," 13 February 2024.
- 9. "Tales of the Unsurprised: U.S. Brand-Name Drug Prices Fell for an Unprecedented Sixth Consecutive Year (And Will Fall Further in 2024)," Drug Channels, 3 January 2024.
- "Comer Releases Report on PBMs' Tactics Leading to Soaring Prescription Drug Prices," Committee on Oversight and Accountability, 10 December 2021.
- 11. Arthur Gale, "If Pharmacy Benefit Managers Raise Drug Prices, Then Why Are They Needed?" July 2023
- Mark Drozdowski and Christine Kachinsky-Bye, "Effects of the Inflation Reduction Act on the Pharmaceutical Industry," 20 February 2023.
- Mari Serebrov, "Rebate rule delayed until 2032," 28 December 2023.
- 14. Ibid.
- 15. Salvatore Giorgianni, "5 principles for prescription costs reform; industry middle managers are driving prices," February 2024.
- 16. "Insurance Coverage and PBMs," PhRMA.
- 17. "Pharmacy industry middlemen are pushing out of pocket costs sky-high," Florida Times Union.
- Kevin C. Adam, Eugene Hutchinson and Constantin Nuernberger, "Where Things Stand on Drug Pricing at the Halfway Point of 2023," 29 August 2023.

- Mackenzie Beard, "PhRMA CEO: "Medicare price negotiations are 'black box'," 31 January 2024.
- Emma Wager Twitter, Matthew McGough, Shameek Rakshit, Krutika Amin, and Cynthia Cox, "How does health spending in the U.S. compare to other countries?" 23 January 2024.
- 21. Ibid.
- 22. Matej Mikulic, "Median price of blood thinning medication Eliquis in select countries in 2019," 15 August 2022.
- 23. Ibid.
- 24. "Important facts about ELIQUIS® (apixaban)," BMS.
- 25. GoodRX, accessed 16 April 2024.
- 26. Ibid.
- 27. "Patient Assistance Program for Prescriptions," Hillsborough County Florida.
- 28. Emily Gee and Topher Spiro, "Excess Administrative Costs Burden the U.S. Health Care System," 8 April 2019.
- "Transcript: Eliquis, October 30, 2023 Medicare Drug Price Negotiation Program Patient-Focused Listening Session," Medicare Drug Price Negotiation Program, 30 October 2023.
- Jennifer Lannon, "Mandatory Patient-Focused Listening Sessions with CMS: What Manufacturers Need to Know," 29 August 2023.
- "Medicare Drug Price Negotiation Program Patient-Focused Listening Sessions," CMS, October 2023.
- 32. Ibid.
- Medicare Drug Price Negotiation Program, "Transcript: Eliquis, October 30, 2023 Medicare Drug Price Negotiation Program Patient-Focused Listening Session₄" 30 October 2023.
- 34. Ibid.
- Ashley Kirzinger, Alex Montero, Grace Sparks, Isabelle Valdes, and Liz Hamel, "Public Opinion on Prescription Drugs and Their Prices," 21 August 2023.
- "This is the way ... to analyze changes in brand drug list prices," 46Brooklyn.
- 37. Ibid
- Ashley Kirzinger, Alex Montero, Grace Sparks, Isabelle Valdes, and Liz Hamel, "Public Opinion on Prescription Drugs and Their Prices," 21 August 2023.

- 1. Ibid.
- Emily Henderson, "Public opinion is unified on lowering prescription drug prices. Why are leaders settling for less?," 18 November 2021.
- 3. Ashley Kirzinger, Alex Montero, Grace Sparks, Isabelle Valdes, and Liz Hamel, "Public Opinion on Prescription Drugs and Their Prices," 21 August 2023.
- Shannon Schumacher, Lunna Lopes, Grace Sparks, Marley Presiado, Liz Hamel, and Mollyann Brodie, "KFF Health Tracking Poll December 2022: The Public's Health Care Priorities For The New Congress," 20 December 2022.
- 5. Ibid.
- 6. Ani Turner, George Miller and Elise Lowry, "High U.S. Health Care Spending: Where Is It All Going?," 4 October 2023.
- Nyah Phengsitthy and Celine Castronuovo, "All Drugmakers Enter Medicare Drug Price Talks Amid Lawsuits," 2 October 2023.
- 8. Joseph Choi, "Drug price negotiations, legal battles set to ramp up: What to expect," 2 January 224.
- 9. "Tax Implications of the Inflation Reduction Act of 2022," Deloitte.
- 10. Mackenzie Beard, "PhRMA CEO: "Medicare price negotiations are 'black box'," 31 January 2024.
- "NICA, GCCA, PhRMA Litigation Asserts Price Setting Provisions in the Inflation Reduction Act are Unconstitutional," PhRMA, 21 June 2023.
- Jay Bhatt, "How might IRA's drug-pricing provisions affect stakeholders?" 28 September 2023.
- 13. Ibid.
- 14. "Inflation Reduction Act's Unintended Consequences," PhRMA.
- 15. "Tax Implications of the Inflation Reduction Act of 2022," Deloitte.
- "Biden-DHarris Administration Takes Major Step Forward in Lowering Health Care Costs; Announces Manufacturers Participating in Drug Price Negotiation Program," The White House, 3 October 2023.
- 17. Mackenzie Beard, "PhRMA CEO: "Medicare price negotiations are 'black box'," 31 January 2024.

- "NICA, GCCA, PhRMA Litigation Asserts Price Setting Provisions in the Inflation Reduction Act are Unconstitutional," PhRMA, 21 June 2023.
- 19. Ibid.
- 20. Ibid.
- 21. Michael Rainey, "Drugmakers Push Back Against Price Negotiations,"11 March 2024.
- 22. Nate Raymond, "Pharmaceutical group's lawsuit over Medicare drug price program dismissed," 13 February 2024.
- 23. Michael Rainey, "Drugmakers Push Back Against Price Negotiations," 11 March 2024.
- "Good Progress in Litigation Against Medicare Drug Price Negotiations," Center for Medicare Advocacy, 21 March 2024.
- Nyah Phengsitthy and Celine Castronuovo, "All Drugmakers Enter Medicare Drug Price Talks Amid Lawsuits," 2 October 2023.
- Steven M. Lieberman, Paul B. Ginsburg, and Kavita Patel, "Balancing lower U.S. prescription drug prices and innovation – Part 1," 24 November 2020.
- 27. "Inflation Reduction Act Already Impacting R&D," PhRMA, December 2022.
- 28. Ibid.
- Sydney Lupkin, "Fact check: Do lower drug prices make it harder for companies to find new treatments?" 31 August 2023.
- 30. Ibid.
- 31. "Contract Summary," USA Spending, 3 May 2019.
- Acumen Pharmaceuticals, "Acumen Pharmaceuticals Wins 'Monoclonal Antibody Solution of the Year' By BioTech Breakthrough Awards Program," 8 November 2023.
- Deloitte interview with Daniel O'Connell, CEO, Acumen Pharmaceuticals, January 2024.
- 34. Adama Anozie, Jeanne-Claire Vincent and Prateet Minhas, "What are the pricing and repricing mechanisms in Japan's P&R system that pharma must understand when considering a launch in Japan?," 14 April 2023.

- Andrew Chen and Gary Cheng, "Drug Pricing in Japan: The Changing Landscape and Future Prospects," 13 June 2023.
- 2. Hiroaki Mamiya, "Update of Drug Pricing System in Japan," 2016.
- 3. Hiroaki Mamiya and Ataru Igarashi, "Determinants of market prices for drugs under Japan's national health insurance," January 2021.
- 4. "Japan's Healthcare System vs The US | Statistics & Cost Comparison," Interac, 28 June 2023.
- 5. "Health spending per capita," OCED.
- 6. "Health Insurance System," Japan Health Policy Now.
- 7. Alex Watt and Chia Lin, "Over 2,000 drugs in Japan undergo an average price reduction of 9.4% in April," April 2023.
- 8. Ibid.
- "This is the way ... to analyze changes in brand drug list prices," 46Brooklyn.
- 10. Alex Watt and Chia Lin, "Over 2,000 drugs in Japan undergo an average price reduction of 9.4% in April," April 2023.

- Takeru Shiroiwa, "Cost-effectiveness evaluation for pricing medicines and devices: A new value-based price adjustment system in Japan," Center for Outcomes Research and Economic Evaluation for Health (C2H), 18 May 2020.
- Makoto Kobayashi, "Introduction of Japanese Pricing System," ISPOR, 10 September 2018.
- 13. Ibid.
- Alex Watt and Chia Lin, "Over 2,000 drugs in Japan undergo an average price reduction of 9.4% in April," Global Data, 20 April 2023.
- 15. Joost J. Enzing, Saskia Knies, Bert Boer, and Werner B.F. Brouwer, "Broadening the application of health technology assessment in the Netherlands: a worthwhile destination but not an easy ride?" National Institute of Health, 5 August 2022.
- Eirik Joakim Tranvåg, Øystein Ariansen Haaland, Bjarne Robberstad, and Ole Frithjof Norheim, "Appraising Drugs Based on Cost-effectiveness and Severity of Disease in Norwegian Drug Coverage Decisions," National Institute of Health, 1 June 2022.
- 17. "Global Use of Medicines: Outlook to 2028," IQIVIA, January 2024.

Accelerating speed of time to value in R&D

- "S. Marjanovic, S. Parkinson, R. Romanelli, and W. Phillips, "Understanding the financial ecosystem surrounding the development of medicines," Rand.
- 2. "Global Trends in R&D 2024," IQVIA, February 2024.
- 3. Ibid.
- "Unleash Al's potential: Measuring the return from pharmaceutical innovation – 14th edition," Deloitte, April 2024.
- 5. Ibid.
- 6. Ibid.
- 7. Ibid.
- "Inflation Reduction Act Already Impacting R&D," PhRMA, December 2022.
- 9. "Unleash Al's potential: Measuring the return from pharmaceutical innovation 14th edition," Deloitte, April 2024.
- 10. Ibid.
- "Accelerating R&D to Speed Medicines to Patients," Amgen, 16 December 2021.
- D. Doleski, L. Chin, "When Speed to Market Counts," Pharmaceutical Engineering, 28 April 2023.
- "Intelligent clinical trials: Transforming through Al-enabled engagement," Deloitte UK, 2022.
- D. Doleski, L. Chin, "When Speed to Market Counts," Pharmaceutical Engineering, 28 April 2023.
- 15. "Accelerating R&D to Speed Medicines to Patients," Amgen, 16 December 2021.
- E. Grigul, "Demystifying Time-To-Value In Digital Commerce," Forbes, 27 July 2023.
- 17. P. Hudson, "Sanofi CEO: AI promises a great era of drug discovery that could fundamentally change medicine-but only if we allow it to deliver," Fortune, 19 February 2024.
- D. Doleski, L. Chin, "When Speed to Market Counts," Pharmaceutical Engineering, 28 April 2023.
- 19. A. Roland, A. Baker, "A New Look at R&D Productivity," IQVIA, 2023.
- L. Merovitz, A. Heckman, "Agile change keeps pace with digital delivery," Deloitte, 22 February 2024.
- 21. https://www.forbes.com/sites/forbestechcouncil/2023/07/27/

demystifying-time-to-value-in-digitalcommerce/?sh=1ceb12512ae9

- E. Grigul, "Demystifying Time-To-Value In Digital Commerce," Forbes, 27 July 2023.
- "Accelerating R&D to Speed Medicines to Patients," Amgen, 16 December 2021.
- 24. A. Zhavoronkov, "Can This Pharma CEO Change The Way Drugs Are Discovered, Developed, And Delivered With AI?," Forbes, 8 November, 2023.
- 25. P. Hudson, "The right way to bring Al into pharma," Stat News, 8 September, 2023.
- 26. M. Walsh, N. Mittal, "To Scale GenAl, Companies Need to Focus on 3 Factors," Harvard Business Review, 1 December 2023.
- A. Cronin, "Leveraging AI and ML in Drug R&D: Current and Future Impacts on the Life Sciences Industry," LifeSci Search, 9 October, 2023.
- 28. "Realizing Transformative Value from AI & Generative AI in Life Sciences," Deloitte, April 2024.
- G. Doron, S. Genway, M. Roberts, S. Jasti, "New Horizons: Pioneering Pharmaceutical R&D with Generative AI from lab to the clinic - an industry perspective." Arxiv, 21 December 2023.
- https://www2.deloitte.com/us/en/blog/health-care-blog/2023/ generative-ai-could-help-accelerate-clinical-development.html
- G. Doron, S. Genway, M. Roberts, S. Jasti, "New Horizons: Pioneering Pharmaceutical R&D with Generative AI from lab to the clinic - an industry perspective." Arxiv, 21 December 2023.
- 32. "Realizing Transformative Value from AI & Generative AI in Life Sciences," Deloitte, April 2024.
- 33. Ibid.
- 34. https://arxiv.org/pdf/2312.12482.pdf
- 35. "This is changing the way scientists research," Google, February 2024.
- 36. Ibid.
- G. Doron, S. Genway, M. Roberts, S. Jasti, "New Horizons: Pioneering Pharmaceutical R&D with Generative AI from lab to the clinic - an industry perspective." Arxiv, 21 December 2023.
- "Precision in practice: GenAl in clinical trials," Pharma Phorum, 3 January 2024.

- "How to improve R&D productivity: the pharmaceutical industry's grand challenge," Nature, 19 February 2010.
- V. Levy, P. Lyons, "Can life sciences companies unlock the full value of GenAl?," Deloitte, 3 October 2023.
- R. Tompa, "Generative AI develops potential new drugs for antibiotic-resistant bacteria," Stanford Medicine, 28 March, 2024.
- 4. Ibid.
- 5. "What AI-Designed Drugs Have Been FDA-Approved?" Vial.
- 6. Ibid.
- A. Bolt, A. Cheung, "Generative AI could help accelerate clinical development," Deloitte, 14 December 2023.
- G. Doron, S. Genway, M. Roberts, S. Jasti, "New Horizons: Pioneering Pharmaceutical R&D with Generative AI from lab to the clinic - an industry perspective." Arxiv, 21 December 2023.
- 9. Ibid.
- 10. Ibid.
- V. Levy, P. Lyons, "Can life sciences companies unlock the full value of GenAl?," Deloitte, 3 October 2023.
- 12. E. May, S. Nagpal, "Unleash Al's potential Measuring the return from pharmaceutical innovation," Deloitte, 26 April 2024.
- G. Doron, S. Genway, M. Roberts, S. Jasti, "New Horizons: Pioneering Pharmaceutical R&D with Generative AI from lab to the clinic - an industry perspective." Arxiv, 21 December 2023.
- 14. Ibid.
- 15. Ibid.
- 16. E. May, S. Nagpal, "Unleash Al's potential Measuring the return from pharmaceutical innovation," Deloitte, 26 April 2024.
- B. Lovelace Jr., M. Kopf, "FDA approves cure for sickle cell disease, the first treatment to use gene-editing tool CRISPR," NBC News, 8 December 2023.
- M. Aitken, "Outlook for 2024: 7 Key Indicators of Progress in the Life Sciences Sector," IQVIA, 5 January 2024.
- 19. Ibid.
- 20. Ibid.
- 21. Ibid.
- 22. B. Lovelace Jr., M. Kopf, "FDA approves cure for sickle cell disease,

the first treatment to use gene-editing tool CRISPR," NBC News, 8 December 2023.

- 23. M. Aitken, "Outlook for 2024: 7 Key Indicators of Progress in the Life Sciences Sector," IQVIA, 5 January 2024.
- "Long-term Follow-up Data From bluebird's Gene Therapy and Resolution of Vaso-Occlusive Events," bluebird bio, 9 December 2023.
- 25. "bluebird bio Announces FDA Approval of LYFGENIA™ (lovotibeglogene autotemcel) for Patients Ages 12 and Older with Sickle Cell Disease and a History of Vaso-Occlusive Events," bluebird bio, 8 December 2023.
- 26. "bluebird bio provides update on commercial launch progress program milestones and 2024 financial outlook," Morningstar.
- 27. "Unlocking Value Drivers for Cell and Gene Therapy Companies," The Wall Street Journal CFO Journal, 12 December 2023.
- 28. Ibid.
- 29. Ibid.
- 30. Ibid.
- 31. Ibid.
- "CDMO Market Size & Share Analysis Growth Trends & Forecasts (2024 - 2029)," Modor Intelligence.
- A. Buvailo, "The Increasing Role of CROs in the Pharmaceutical Industry, BioPharma Trend, 11 July 2023.
- "CDMOs Play a Critical Role in the Biopharmaceutical Ecosystem," National Institute of Health, 21 March 2022.
- M. Latey, D. Jones, "Five Predictions for the Biopharma and Biotech Industries in 2024," PPD, 30 November 2023.
- 36. "CRO Market Size & Share Analysis Growth Trends & Forecasts (2024 2029)," Modor Intelligence.
- 37. A. Kane, "CDMO 2.0: Three pharma industry trends for 2024 and beyond," Thermo Fisher, 25 January 2024.
- "CRO Market Size & Share Analysis Growth Trends & Forecasts (2024 - 2029)," Modor Intelligence.
- L. Howes, "Is this a golden age of small-molecule drug discovery?" C&EN, 30 October 2023.
- 40. "Small Molecule Drug Discovery Market Size & Share Analysis -Growth Trends & Forecasts (2024 - 2029)," Modor Intelligence.

- L. Howes, "Is this a golden age of small-molecule drug discovery?" C&EN, 30 October 2023.
- 42. A. Kane, "CDMO 2.0: Three pharma industry trends for 2024 and beyond," Thermo Fisher, 25 January 2024.
- 43. "CDMO Market Size & Share Analysis Growth Trends & Forecasts (2024 - 2029)," Modor Intelligence.
- L. Garguilo, "Is Technology The New Science Of Outsourcing?" Outsourced Pharma, 4 May 2023.
- 45. Ibid.
- 46. ""CRDMO" the new business model for future of the (Bio)Pharma Industry," Angelini Pharma, 10 April 2022.
- 47. Ibid.
- 48. "Global Trends in R&D 2024," IQVIA, February 2024.
- 49. M. Mishra, P. Jain, "US FDA approvals bounce back in 2023, sparking hopes of a biotech recovery," Reuters, 2 January 2024.
- 50. "Global Trends in R&D 2024," IQVIA, February 2024.
- 51. Ibid.
- 52. Ibid.
- 53. "Examination of Clinical Trial Costs and Barriers for Drug Development," ASPE, 24 July 2014.
- 54. "Global Trends in R&D 2024," IQVIA, February 2024.
- 55. T. Kawakami, "Chinese companies close R&D spending gap with U.S., led by Huawei," 5 February 2024.
- B. van Wyk, "China's pharma companies are spending big on R&D, but global success remains elusive," The China Project, 9 May 2022.
- S. Barbosu, "Not Again: Why the United States Can't Afford to Lose Its Biopharma Industry," Information Technology & Innovation Foundation, 29 February 2024.
- 58. Ibid.
- 59. Ibid.
- 60. https://www.rand.org/randeurope/research/projects/financialecosystem-underpinning-medicine-development.htm

- "S. Marjanovic, S. Parkinson, R. Romanelli, and W. Phillips, "Understanding the financial ecosystem surrounding the development of medicines," Rand.
- 62. Ibid.
- 63. Ibid.
- 64. Ibid.
- 65. Ibid.
- 66. Ibid.
- https://www.forbes.com/sites/alexzhavoronkov/2023/08/09/616billion-per-drug-approval-almost-half-of-big-pharma-companieshit-negative-rd-productivity/?sh=704a23765447
- P. Swagel, "A Call for New Research in the Area of New Drug Development," Congressional Budget Office, 20 December 2023.
- 69. Ibid.

Shifting trends in openness: Globalization vs. localization and impacts for multinational companies

- World Economic Forum, "The Future of Growth Report 2024," January 2024.
- Chinese Academy of Social Sciences (CASS) and the Hongqiao International Economic Forum, "World Openness Report 2023," November 2023.
- 3. United Nations UNCTAD, "Global Trade Update," December 2023.
- 4. First Factors Research, Pharmaceutical Market Size, Share Global Analysis Report, 2022 – 2028 August 2023.
- 5. S&P Global, "Top Geopolitical Risks of 2024," accessed 9 April 2024.
- The Global Trade Economy, "Japan Trade Openness," accessed 9 April 2024.
- 7. World Economic Forum, "The Future of Growth Report 2024," January 2024.
- Kristalina Georgieva, Ngozi Okonjo-Iweala, "World Trade Can Still Drive Prosperity," International Monetary Fund, June 2023.
- 9. United Nations UNCTAD, "Global Trade Update," December 2023.
- 10. S&P Global, "Top Geopolitical Risks of 2024," accessed 9 April 2024.
- 11. Ralph Ossa, "What are the prospects for global trade growth in 2023 and 2024?" World Trade Organization, 5 October 2023.
- 12. Ibid.
- World Economic Forum, "The Future of Growth Report 2024," January 2024.
- Larry Elliott, "Globalisation is not dead, but it is fading: 'glocalisation' is becoming the new mantra," The Guardian, 21 January 2024.
- Ralph Ossa, "What are the prospects for global trade growth in 2023 and 2024?" World Trade Organization, 5 October 2023.
- Alessandro Nicita and Carlos Razo, "China: The rise of a trade titan," 21 April 2021.
- The Observatory of Economic Complexity, "China," accessed 9 April 2024.
- 18. Ibid.
- CEBR, "The Chinese economy we see growing pains but not a collapse," 28 August 2023.
- 20. Statistic Times, "IMF World Economic Outlook," October 2023.

- 21. Santander, "Japanese foreign trade in figures," accessed 9 April 2024.
- 22. The World Bank, "Exports of goods and services (% of GDP) Japan," accessed 9 April 2024.
- 23. The Observatory of Economic Complexity, "Japan," accessed 9 April 2024.
- 24. United Nations UNCTAD, "Global Trade Update," December 2023.
- 25. Statista, "Pharmaceuticals Worldwide," accessed 9 April 2024.
- 26. The Observatory of Economic Complexity, "Pharmaceutical Products in Japan," accessed 9 April 2024.
- 27. International Trade Administration, "Japan Country Commercial Guide Pharmaceuticals," 11 September 2022.
- 28. Shujiro Urata, "Globalization of Japanese Economy: Reality and Impacts," World Insights, 6 May 2022.
- International Trade Administration, "Japan Country Commercial Guide – Market Overview," 11 September 2022.
- 30. The Observatory of Economic Complexity, "Pharmaceutical Products in China," accessed 9 April 2024.
- Niels Graham, "The US is relying more on China for pharmaceuticals — and vice versa," Atlantic Council, 20 April 2023.
- 32. Ibid.
- 33. International Trade Administration, "China Country Guide Trade Barriers," 7 April 2024.
- 34. Statista, "Medical Devices China," accessed 9 April 2024.
- The Observatory of Economic Complexity, "Medical Instruments," accessed 9 April 2024.
- The Observatory of Economic Complexity, "Semiconductor devices," accessed 9 April 2024.
- Citi Global Insights, "Who's Winning the US-China Chip War?" 11 October 2023.
- China Money Network, "China's Integrated Circuits Imports and Exports Decline, Reflecting Sluggish Market and Growing Domestic Capabilities," 20 January 2024.
- 39. The Nikkei Asia, "Japan to restrict chipmaking equipment exports, with eye on China," 31 March 2023.
- 40. Yuki Furukawa, "Japanese Chip Gear Sales Seen Climbing 27% in Fiscal 2024 on Al," Bloomberg News, 18 January 2024.

- 41. Ibid.
- NHK World Japan, "https://www3.nhk.or.jp/nhkworld/en/news/ backstories/3202/," 1 April 2024.
- East Area Forum, "Japan's semiconductor revival," 27 September 2024.
- 44. Citi Global Insights, "Who's Winning the US-China Chip War?" 11 October 2023.
- 45. Lucy Handley, "U.S. chip export ban is 'great news,' says partner at Chinese tech investment fund," CNBC, 23 October 2023.
- Global Times, "US chip ban to spur China's tech breakthroughs: experts," 28 January 2023.
- Alex He, "Beijing and Washington Joust Over Semiconductors," Centre for International Governance Innovation, 9 November 2022.
- 48. Alex Capri, "China decoupling versus de-risking: What's the difference?" Hinrich Foundation, 12 December 2023.
- 49. Sheila Chiang, "China could face more chip restrictions in 2024, analysts say," CNBC, 17 January 2024.
- 50. Comments obtained from a Deloitte survey of China MNC executive leaders from September-October 2023.
- Carl Valenstein and Todd Liao, "Navigating US-China relationships and CFIUS for Asian life sciences companies," Morgan Lews, 19 May 2023.
- 52. Comments from interview with Deloitte subject matter specialists, obtained 2024.
- Angus Liu, "2024 forecast: Big Pharma reworks China strategy, and job cuts are part of it," FiercePharma, 22 December 2023.
- 54. Ibid.
- 55. Jim Hammerand, "How exposed are Medtronic, Intuitive and other Medtech Big 100 device makers to China?" Medical Design & Outsourcing, 18 September 2023.
- Pete Lyons and Leena Gupta, "2024 Outlook for Life Sciences GenAl, drug prices, economy likely to influence strategy," Deloitte, December 2023.
- 57. Comments obtained from a Deloitte survey of China MNC executive leaders from September-October 2023.
- Liu Zhihua, "China irresistible market for pharma MNCs," China Daily, 11 December 2023.

- 59. Sarah Zheng and Gao Yuan, "China to Mobilize Nation as It Fights US for Tech Supremacy," Bloomberg Law, 5 March 2024.
- Jia Lui, Yue Yu, Mingkang Zhong, Chunlai Ma, Rong Shao, "Long way to go: Progress of orphan drug accessibility in China from 2017 to 2022," Frontiers, 7 March 2023.
- 61. Ibid.
- 62. Liu Zhihua, "China irresistible market for pharma MNCs," China Daily, 11 December 2023.
- Amanda Pedersen, "Medtronic CEO: China VBP Impact Is 'Largely Behind Us'," Medical Device and Diagnostic Industry, 29 November 2023.
- 64. Ibid.
- 65. Ibid.
- 66. Jim Hammerand, "How exposed are Medtronic, Intuitive and other Medtech Big 100 device makers to China?" Medical Design & Outsourcing, 18 September 2023.
- 67. Deloitte, "China Life Sciences & Health Care Industry: Recent regulatory initiatives and impact," 2023.
- 68. Amy Hawkins, "China renews crackdown on corruption in healthcare," The Guardian, 17 August 2023.
- 69. Ibid.
- Deloitte, "China Life Sciences & Health Care Industry: Recent regulatory initiatives and impact," 2023.
- 71. Ibid.
- 72. Ibid.
- 73. Deloitte, "MNC Localization 2.0," 2022.
- 2023 Financial Times Global Pharma & Biotech Summit, November 2023
- 75. Deloitte, "MNC Localization 2.0," 2022.
- International Trade Administration, "China Country Commercial Guide – Market Overview," 4 July 2023.
- 77. Ibid.
- 78. Deloitte, "MNC Localization 2.0," 2022.
- 79. Angus Liu, "2024 forecast: Big Pharma reworks China strategy, and job cuts are part of it," FiercePharma, 22 December 2023.

- 1. Ibid.
- 2. Comments obtained from a Deloitte survey of China MNC executive leaders from September-October 2023.
- 3. Tim Lee and Tianjian, "How volume-based procurement is redefining medtech go-to-market models in China," ZS, 31 March 2022.
- Ames Gross, "China's 4th Volume Based Procurement (VBP) Dramatically Reduces Some Device Prices," RAPS Regulatory Exchange, 15 January 2024.
- Tim Lee and Tianjian, "How volume-based procurement is redefining medtech go-to-market models in China," ZS, 31 March 2022.
- Ames Gross, "China's 4th Volume Based Procurement (VBP) Dramatically Reduces Some Device Prices," RAPS Regulatory Exchange, 15 January 2024.
- Grace Wang, "China's 9th Volume-based Procurement (VBP) Includes 195 Products," BaiPharm, 17 November 2023.
- Comments obtained from a Deloitte survey of China MNC executive leaders from September-October 2023.
- 9. Deloitte, "MNC Localization 2.0," 2022.
- 10. Jia Lui, Yue Yu, Mingkang Zhong, Chunlai Ma, Rong Shao, "Long way to go: Progress of orphan drug accessibility in China from 2017 to 2022," Frontiers, 7 March 2023.
- Eunice Yoon and Evelyn Cheng, "Pfizer signs agreement with China on improving health coverage in the country," CNBC, 26 March 2023
- 12. Ibid.
- 13. Deloitte, "MNC Localization 2.0," 2022.
- 14. Ibid.
- Holly Chik, "China's return incentive scheme lures young scientists – superstars not so much," SCMP, 6 January 2023.
- 16. Stanford University, "Evaluating the Success of China's "Young Thousand Talents" STEM Recruitment Program," 15 August 2023.
- Comments from interview with Deloitte subject matter specialists, obtained 2024.

- Lester Ross, Kenneth Zhou, Tingting Liu, "China Issues Policy to Further Boost Foreign Investment," WilmerHale, 15 August 2023.
- 19. Ibid.
- 20.
- 21. Ibid.
- 22. Comments obtained from a Deloitte survey of China MNC executive leaders from September-October 2023
- 23. Ibid.
- 24. Sakura Kono, "BMS Japan Has Busy Years Ahead with String of Launches towards Doubling of Sales," Pharma Japan, 22 November 2022.
- Michael O'Neill, "First non-Japanese CEO of Takeda has set out 2 objectives: to be an R&D-driven firm and to build global scale", February 2021.
- 26. London Business School, "Takeda's strategic transformation", January 2020.
- 27. Tim Hornyak, "How Japanese science is trying to reassert its research strength," Nature, 8 March 2023.
- 28. Pharma Japan, "BMS Looks to Double Japan Biz in Next 10 Years with Partnership as a Pillar," 19 October 2023.
- 29. Ibid.
- Sakura Kono, "BMS Japan Has Busy Years Ahead with String of Launches towards Doubling of Sales," Pharma Japan, 22 November 2022.
- 31. Ibid.
- 32. Ibid.
- 33. Ibid.
- 34. Pharma Japan, "BMS Looks to Double Japan Biz in Next 10 Years with Partnership as a Pillar," 19 October 2023.
- Takeda, "Takeda's Growth and Emerging Markets Business Unit Aims to Deliver Double-Digit Revenue Growth Over Next Decade," 11 March 2021.
- 36. Ibid.

- Takeda, "Takeda's Dengue Vaccine Recommended by World Health Organization Advisory Group for Introduction in High Dengue Burden and Transmission Areas in Children Ages Six to 16 Years," 4 October 2023.
- 38. Ibid.
- The Lancet, "Brazil to start widespread dengue vaccinations," 13 January 2024.
- 40. News Medical Life Sciences, "WHO experts recommend the use of Takeda's dengue vaccine QDENGA," 9 October 2023.
- 41. Martina Jaureguy, "Here's how to get the dengue vaccine in Argentina," Buenos Aires Herald, 21 March 2024.
- 42. IFPMA, "Top Pharma Leaders Meet with Japanese Officials to Discuss G7 Global Health Priorities and Strategic Dialogue for Life Science Growth in Japan," 14 April 2023.
- Japan Pharmaceutical Manufacturers Association, "JPMA Industry Vision 2025: Bringing Innovation in Drug Discovery to the World," 31 January 2016.
- 44. Ryo Okuyama, "Strengthening the Competitiveness of Japan's Pharmaceutical Industry: Analysis of Country Differences in the Origin of New Drugs and Japan's Highly Productive Firm," 2023
- 45. Ibid.
- 46. Ibid.
- 47. The Economist Intelligence Unit, "Supporting an innovative life sciences ecosystem in Japan," 2023.
- Stefan Sandström, "Japan's Biopharmaceutical Industry Revitalization: A Strategic Turnaround," Biosector, 17 November 2023.
- 49. Ibid.
- 50. Ibid.
- 51. Japan External Trade Organization, "In "Super-Aging" Japan, the Life Sciences Market is Booming," April 2024.
- 52. Tim Hornyak, "How Japanese science is trying to reassert its research strength," Nature, 8 March 2023.

- 53. Ibid.
- 54. Ibid.
- 55. The Economist Intelligence Unit, "Supporting an innovative life sciences ecosystem in Japan," 2023.
- 56. Kohei Hori and Takashi Ebisawa, "R&D Jobs Make Up 40% of Pharma New Grads Hires This Spring, Sales Reps Only 20%: Poll," Pharma Japan, 9 April 2024.
- 57. Ibid.
- 58. Ibid.
- 59. Ibid.
- 60. Ibid.
- 61. Ibid.
- 62. Ibid.
- 63. Ibid.
- 64. Ibid.
- 65. Reuters, "Microsoft to invest \$2.9 billion to boost AI business in Japan Nikkei," 9 April 2024.
- 66. Ibid.
- 67. Charlotte Edmond and Madeleine North, "More than 1 in 10 people in Japan are aged 80 or over. Here's how its ageing population is reshaping the country," World Economic Forum, 28 September 2023.
- 68. Felix Richter, "The World's Oldest Populations," Statista, 20 February 2024.
- 69. World Atlas, "Countries With The Largest Aging Population In The World," accessed 9 April 2024.
- 70. Jesse Yeung, "Japan's population crisis was years in the making and relief may be decades away," CNN, 29 February 2024.
- 71. Bloomberg News, "China's Population Shrinks for First Time Since 1960s in Seismic Shift," 16 January 2023.

- 1. AFW, "Plunging births push Japanese diaper maker to switch to adult market," accessed 9 April 2024.
- Naomi Jackson, "The Impact of Japan's Aging Population on Business: Challenges and Opportunities," MEDUSA, 7 July 2023.
- Martin Kölling, "When rooms take care of their inhabitants: How Japan is countering the aging of its population with technology," NZZ, 23 November 2022.
- 4. Naomi Jackson, "The Impact of Japan's Aging Population on Business: Challenges and Opportunities," MEDUSA, 7 July 2023.
- Martin Kölling, "When rooms take care of their inhabitants: How Japan is countering the aging of its population with technology," NZZ, 23 November 2022.
- 6. Ibid.
- Naoko Tochibayashi and Naoko Kutty, "Three Al tools revolutionising healthcare in Japan," World Economic Forum, 20 December 2023.
- 8. Ibid.
- 9. Ibid.
- 10. Ibid.
- 11. Emily Moskal, "Stomach cancer hits Asian populations harder," Stanford Medicine, 16 December 2022.
- 12. Ibid.
- 13. Ibid.
- Japan External Trade Organization, "Digital Health on the Rise as Japan's Healthcare System Gets Hi-Tech Makeover," April 2023.
- 15. Ibid.
- Naomi Jackson, "The Impact of Japan's Aging Population on Business: Challenges and Opportunities," MEDUSA, 7 July 2023.
- Japan External Trade Organization, "In "Super-Aging" Japan, the Life Sciences Market is Booming," April 2024.
- 18. Ibid.

- 19. The Japan Times, "Novartis: Reimagining medicine in Japan through innovation," 29 July 2022.
- 20. Ibid.
- 21. Hiroko Aniyama, "Japan's longevity challenge," Science, 4 December 2015.
- 22. Ibid.
- 23. Stephen Ezell, "How Japan Squandered Its Biopharmaceutical Competitiveness: A Cautionary Tale," Information Technology & Innovation Foundation, 25 July 2022.
- 24. Nikolaus Lang and Kasey Maggard, "9 forces reshaping the global business landscape and ways to stay ahead of the curve," World Economic Forum, 12 January 2024.

Achieving better patient outcomes with personalized experiences and shared decision-making

- 1. "Ensuring Better Patient Experience And Outcomes Through Artificial Intelligence," Forbes, 20 January 2023.
- 2. Deloitte, US Life Sciences survey slide 28.
- Jeannie Walters, "Revolutionizing the health insurance customer journey: Building a holistic patient experience," NICE, 21 June 2023.
- 4. Ibid.
- 5. Ibid.
- 6. "Shared decision making," NICE.
- France Légaré, Rhéda Adekpedjou, Dawn Stacey, Stéphane Turcotte, Jennifer Kryworuchko, Ian D Graham, Anne Lyddiatt, Mary C Politi, Richard Thomson, Glyn Elwyn, Norbert Donner-Banzhoff, and Cochrane Effective Practice and Organisation of Care Group, "Interventions for increasing the use of shared decision making by healthcare professionals," PMC, 19 July 2018.
- Beth Faiman and Joseph D. Tariman, "Shared Decision Making: Improving Patient Outcomes by Understanding the Benefits of and Barriers to Effective Communication," ONS, October 2019.
- Gustavo Páez, Daniel Neves Forte, and María del Pilar López Gabeiras, Exploring the Relationship between Shared Decision-Making, Patient-Centered Medicine, and Evidence-Based Medicine," NIH, 30 June 2021.
- 10. "Importance of clarifying patients' desired role in shared decision making," bmj.com, 7 December 2013.
- Ryan Myers, Margaret Anderson and Casey Korba, "Striving to become more patient-centric in life sciences: What it really takes to optimize patient trust and health outcomes," Deloitte Insights, 30 December 2020.
- Aaron Patzer, "Ensuring Better Patient Experience And Outcomes Through Artificial Intelligence," Forbes, 20 January 2023.
- "Patient journey 101: Definition, benefits, and strategies," Dovetail, 22 August 2023.
- 14. Susan Abedi, "The Role of Al in Helping Clinicians Diagnose Patients," PharmaVoice, 1 October, 2019.
- 15. Aleksej Kruminsh, "Understanding Propensity Modeling: Explained in Simple Terms."
- Steve Gardner, Sayoni Das, and Krystyna Taylor, "Al Enabled Precision Medicine: Patient Stratification, Drug Repurposing and Combination Therapies," 9 September 2020.
- "Beyond the device: Medtech's expansion into Everything-asa-Service: The impact of new business models in medtech," Deloitte ,2023.
- 18. Ibid.
- 19. Ibid.

- 20. Ibid.
- David Raths and Janette Wider, "The Evolution of the Chief Patient Experience Officer Role: C-Level role grows from focus on inpatient experience to improving the patient's entire healthcare journey," Healthcare Innovation, 13 September 2022.
- 22. Ibid.
- 23. Ibid.
- 24. Ibid.
- 25. Ibid.
- 26. Ibid.
- Julie Babione, Dilshaan Panjwani, Sydney Murphy, Jenny Kelly, Jessica van Dyke, Maria Santana, Jaime Kaufman, Peter Sargious and Doreen Rabi, "Alignment of patient-centredness definitions with real-life patient and clinician experiences: A qualitative study," NIH, 3 December 2022.
- 28. Shared decision making," NICE.
- Michael Tringale, Anne-Marie Boylan and Carl Heneghan, "Integrating patient values and preferences in healthcare: A systematic review of qualitative evidence," BMJ Journals, Volume 12, Issue 11.
- Whitney C. Sewell, Patricia Solleveld, Dominika Seidman, Christine Dehlendorf, Julia L. Marcus and Douglas S. Krakower, "Patient-led decision-making for HIV preexposure prophylaxis," NIH, 8 January 2021.
- 31. France Légaré, Rhéda Adekpedjou, Dawn Stacey, Stéphane Turcotte, Jennifer Kryworuchko, Ian D Graham, Anne Lyddiatt, Mary C Politi, Richard Thomson, Glyn Elwyn, Norbert Donner Banzhoff, and Cochrane Effective Practice and Organisation of Care Group, "Interventions for increasing the use of shared decision making by healthcare professionals," PMC, 19 July 2018.
- Whitney C. Sewell, Patricia Solleveld, Dominika Seidman, Christine Dehlendorf, Julia L. Marcus and Douglas S. Krakower, "Patient-led decision-making for HIV preexposure prophylaxis," NIH, 8 January 2021.
- Michael Tringale, Anne-Marie Boylan and Carl Heneghan, "Integrating patient values and preferences in healthcare: A systematic review of qualitative evidence," BMJ Journals, Volume 12, Issue 11.
- 34. James F. Childress and Marcia Day Childress, "What Does the Evolution From Informed Consent to Shared Decision Making Teach Us About Authority in Health Care?," AMA Journal of Ethics, May 2020.
- Ellen M. Driever, Ivo M. Tolhuizen, Robbert J. Duvivier, Anne M. Stiggelbout and Paul L.P. Brand, "Why do medical residents prefer paternalistic decision making? An interview study," NIH, 9 March 2022.
- Mary C. Politi, Don S. Dizon, Dominick L. Frosch and Alto Marie D. Kuzemchak, "Importance of clarifying patients' desired role in shared decision making," BMJ, Volume 347, 7 December 2013.

- 1. Ibid.
- 2. Ibid.
- Whitney C. Sewell, Patricia Solleveld, Dominika Seidman, Christine Dehlendorf, Julia L. Marcus and Douglas S. Krakower, "Patient-led decision-making for HIV preexposure prophylaxis," NIH, 8 January 2021.
- Robert Vining, "Offering a Choice: A Double Benefit? Paternalism vs. Person Centered Care," ACA, 6 August 2023.
- 5. Ibid.
- Yonas Gurmu, "Patient Preferences in Shared Decision Making During Healthcare and Associated Factors Among Adult Admitted Patients at Public Hospitals of West Shoa Oromia, Ethiopia," NIH, 26 July 2022.
- Robert Vining, "Offering a Choice: A Double Benefit? Paternalism vs. Person Centered Care," ACA, 6 August 2023.
- Semra Ozdemir, Chetna Malhotra, Irene Teo, Si Ning Germaine Tan, Wei Han Melvin Wong, Anjum S. Khan Joad, Thushari Hapuarachchi, Gayatri Palat, Pham Nguyen Tuong, Sushma Bhatnagar, Rubayat Rahman, Lubna Mariam, Xiaohong Ning, and Eric Andrew Finkelstein, "Patient-Reported Roles in Decision-Making Among Asian Patients With Advanced Cancer: A Multicountry Study," NIH, 18 November 2021.
- 9. Ibid.
- Eleni Siouta, Ulf Olsson and Nana Waldreus, "Nurses' perceptions of patient involvement in shared decision-making in cardiovascular care," ScienceDirect, December 2023, Volume 9, Issue 12.
- Ellen M. Driever, Ivo M. Tolhuizen, Robbert J. Duvivier, Anne M. Stiggelbout and Paul L.P. Brand, "Why do medical residents prefer paternalistic decision making? An interview study," NIH, 9 March 2022.
- 12. Ibid.
- 13. Ibid.
- Berith Hedberg, Helle Wijk, Boel Andersson Gare and Christina Petersson, "Shared decision-making and personcentred care in Sweden: Exploring coproduction of health and social care services," ScienceDirect, 21 May 2022.
- "Empowering Health Choices: The Business Case for Life-Sciences Companies to Champion Shared Decision-Making," LinkedIn, 21 August 2023.
- "Guide to Informed Decision-making in Health Care," Queensland Health, 2023 Interim update Version 2.2.
- 17. Ibid.
- "Empowering Health Choices: The Business Case for Life-Sciences Companies to Champion Shared Decision-Making," LinkedIn, 21 August 2023.
- Rachel A. Johnson, Alyson Huntley, Rachael A. Hughes, Helen Cramer, Katrina M. Turner, Ben Perkins and Gene Feder, "Interventions to support shared decision making for hypertension: A systematic review of controlled studies," NIH, 17 September 2018.

- 20. Valle Coronado-Vázquez, Carlota Canet-Fajas, Maria Teresa Delgado-Marroquín, Rosa Magallón-Botaya, Macarena Romero-Martín and Juan Gómez-Salgado, "Interventions to facilitate shared decision-making using decision aids with patients in Primary Health Care," NIH, 7 August 2020.
- "Empowering Health Choices: The Business Case for Life-Sciences Companies to Champion Shared Decision-Making," LinkedIn, 21 August 2023.
- 22. Ibid.
- 23. Aurelia Sauerbrei, Angeliki Kerasidou, Federica Lucivero and Nina Hallowell, "The impact of artificial intelligence on the person-centred, doctor-patient relationship: some problems and solutions," BMC, 23, Article 73, 20 April 2023.
- 24. "International lab dedicated to artificial intelligence kicks off in Montreal," McGill, 26 April 2022.
- 25. Samira Abbasgholizadeh Rahimi, Michelle Cwintal, Yuhui Huang, Pooria Ghadiri, Roland Grad, Dan Poenaru, Genevieve Gore, Hervé Tchala Vignon Zomahoun, France Légaré and Pierre Pluye, "Application of Artificial Intelligence in Shared Decision Making: Scoping Review," NIH, 9 August 2022.
- 26. Ibid.
- 27. Ibid.
- 28. David Polet, "How to Enhance the Patient Experience at Every Touchpoint," Wellbe, 4 April 2022.
- 29. "About Us," The Beryl Institute.
- Ratna Devi, Komal Kanitkar, R. Narendhar, Kawaldip Sehmi and Kannan Subramaniam, "A Narrative Review of the Patient Journey Through the Lens of Non-communicable Diseases in Low- and Middle-Income Countries," NIH, 14 October 2020.
- Monika Benson, Alberto Albanese, Kailash P. Bhatia, Pascale Cavillon, Lorraine Cuffe, Kathrin Konig, Carola Reinhard and Holm Graessner, "Development of a patient journey map for people living with cervical dystonia," NIH, 21 March 2022.
- Matt Bolz-Johnson, Jelena Meek and Nicoline Hoogerbrugge, "Patient Journeys': improving care by patient involvement," NIH, 4 December 2019.
- 33. "Texas Oncology Care Guide," Texas Oncology.
- Bill Fera, Casey Korba and Maulesh Shukla, "Understanding human behavior in designing a future of health," Deloitte, 26 October 2020.
- "Person-centred care made simple | What everyone should know about person-centred care," The Health Foundation, January 2016.
- 36. Bill Fera, Casey Korba and Maulesh Shukla, "Understanding human behavior in designing a future of health," Deloitte, 26 October 2020.
- "Linking data to improve health equity and diversity in clinical trials | Understand the whole patient for better outcomes," Deloitte.

- Manatt, Phelps & Philips, LLP, "Medicaid's role in addressing social determinants of health," Robert Wood Johnson Foundation, February 1, 2019.
- "Social determinants of health," Healthy People 2030, US Department of Health and Human Services, Office of Disease Prevention and Health Promotion, accessed February 26, 2024.
- "Linking data to improve health equity and diversity in clinical trials | Understand the whole patient for better outcomes," Deloitte.
- 4. Ibid.
- Ratna Devi, Komal Kanitkar, R. Narendhar, Kawaldip Sehmi and Kannan Subramaniam, "A Narrative Review of the Patient Journey Through the Lens of Non-communicable Diseases in Low- and Middle-Income Countries," NIH, 14 October 2020.
- "Innovative approaches to keep patients connected to the ever-changing healthcare ecosystem," Deloitte Digital.
- 7. "The Digital Future of Diabetes Care," Sanofi, 26 April 2023.
- 8. "Innovative approaches to keep patients connected to the ever-changing healthcare ecosystem," Deloitte Digital.
- 9. Ibid.
- 10. "What We Do," Pantherxrare.
- Carolyn Zele, "Why pharma should prioritize the patient journey: A survivor's story," PharmaVoice, 11 March 2024.
- 12. "What We Do," Pantherxrare.
- Carolyn Zele, "Why pharma should prioritize the patient journey: A survivor's story," PharmaVoice, 11 March 2024.
- "Global cancer burden growing, amidst mounting need for services," World Health Organization, 1 February 2024.
- Kim Painter, "Life after cancer: More survivors live longer, face new health challenges," USA Today, 15 December 2019.
- "Global cancer burden growing, amidst mounting need for services," International Agency for Research on Cancer, 1 February 2024.
- 17. Kim Painter, "Life after cancer: More survivors live longer, face new health challenges," USA Today, 15 December 2019.
- An estimated 53.5 million people were still alive 5 years following a diagnosis,
- "Global cancer burden growing, amidst mounting need for services," International Agency for Research on Cancer, 1 February 2024.
- 20. "Shaping the future healthcare experience for people with cancer," Macmillan Cancer Support, January 2023.
- 21. Ibid.
- 22. "Promoting cancer early diagnosis," World Health Organization.
- 23. Ibid.

- 24. "Shaping the future healthcare experience for people with cancer," Macmillan Cancer Support, January 2023.
- 25. Ibid.
- 26. "Macmillan Cancer Support," Macmillan Cancer Support.
- 27. "Macmillan Cancer Decision Support Tool: supporting GPs in earlier detection of cancer," All.Can.
- 28. "ERICA, Electronic Risk Assessment for Cancer."
- 29. "Shaping the future healthcare experience for people with cancer," Macmillan Cancer Support, January 2023.
- 30. Ibid.
- 31 Ibid
- 32. Ibid.
- 33. Ibid.
- 34. Ibid.
- 35. Ibid.
- 36. Raymond J. Chan, Vivienne E. Milch, Fiona Crawford-Williams, Oluwaseyifunmi Andi Agbejule, Ria Joesph, Jolyn Johal, Narayanee Dick, Matthew P. Wallen, Julie Ratcliffe, Anupriya Agarwal, Larissa Nekhlyudov, Matthew Tieu, Manaf Al-Momani, Scott Turnbull, Rahul Sathiaraj, Doroth Keefe and Nicolas H. Hart, "Patient navigation across the cancer care continuum: An overview of systematic reviews and emerging literature," American Cancer Society Journals, 26 June 2023.
- 37. Ibid.
- 38. Ibid.
- 39. Ibid.
- 40. "National Cancer Survivorship Resource Center," American Cancer Society.
- Anabella Aspiras, "Cancer Navigation Improves Equity & Outcomes – Paying for It Matters, Too," The White House, 27 November 2023.
- 42. Ibid.
- 43. Ibid
- 44. "Highlighting a Year of Progress: The Biden-IlHarris Cancer Cabinet Takes Action to End Cancer as We Know It," The White House, 8 March 2024.
- 45. "Our Partners," American Cancer Society.
- 46. "LIVESTRONG® at the YMCA," The YMCA.
- 47. Ibid.
- Vicky Agnew, "Exercise offers cancer survivors significant improvements in quality of life," Yale News, 28 May 2015.
- 49. "LIVESTRONG® at the YMCA," The YMCA.
- "What's driving the improvement in U.S. cancer survival rates?," City of Hope, 26 January 2023.
- 51. Ibid.

- 1. Ibid.
- "Cancer cases in under-50s worldwide up nearly 80% in three decades, study finds," The Guardian, 5 September, 2023.
- 3. Ibid.
- 4. Ibid
- "Table 1: Worldwide incidence and rates by sex for the 29 cancer types in 2019 among 15-39-year-olds and the change in the trends from 1990 to 2019," PMC, 1 September 2021.
- 6. "What's the breast cancer rate for women under 40?," USA Facts, 24 October 2023.
- 7. Heidi Ledford, "Why are so many young people getting cancer? What the data say," Nature, 13 March 2024.
- 8. Ibid
- 9. Ibid.
- 10. "Medical Encyclopedia," NIH.
- 11. "Managing Cancer as a Chronic Illness," American Cancer Society.
- 12. Mason Walker, "Rebuilding Trust in Healthcare: A Focus on Patients with Chronic Illness," Medriva, 4 January 2024.
- Parmita Uniyal, "China becomes country with highest Alzheimer patients: Report," Hindustan Times, 25 September 2023.
- 14. Ibid.
- 15. "Our Science," Acumen.
- 16. "Biomarkers and Alzheimer's disease," Alzheimer's Association, June 2023.
- 17. Ibid.
- Deloitte interview with Dan O'Connell, CEO, Acumen, January 2024.
- 19. "Our Science," Acumen.
- "Acumen Pharmaceuticals to Present Deeper Insights, Including Fluid Biomarker Data for Sabirnetug (ACU193), During Emerging Science Session at the American Academy of Neurology Annual Meeting," BioSpace, 21 March 2024.
- 21. "Our Science," Acumen.
- 22. "Investor Relations," Acumen.
- 23. "Biomarkers and Alzheimer's disease," Alzheimer's Association, June 2023.
- Youn Sun Son and Ki Han Kwon, "Utilization of smart devices and the evolution of customized healthcare services focusing on big data: a systematic review," NIH, 12 December 2023.
- 25. "The Smart Knee®," Zimmer Biomet.
- 26. Ibid.
- 27. "How It Works," Senseye.

- 28. Ibid.
- 29. Ibid.
- 30. "The Advent of the Autonomous Patient," epam, 11 May 2023.
- Brandon M. Welch, Jillian Harvey, Nathaniel S. O'Connell and James T. McElligott, "Patient preferences for direct-toconsumer telemedicine services: a nationwide survey," NIH, 28 November 2017.
- "Preventive vs. diagnostic care: What to know and why it matters," UCLA Health, 7 December 2022.
- 33. "See today what could happen tomorrow," Prenuvo.
- Teresa Carr, "Medical Screening Tests You Do and Don't Need," Consumer Reports, 29 November 2018.
- 35. Ibid.
- 36. "See today what could happen tomorrow," Prenuvo.
- Morgan Hines, "Maria Menounos reveals she beat pancreatic cancer after early detection: 'So lucky'", USA Today, 8 May 2023.
- 38. "Pancreatic Cancer Prognosis," Johns Hopkins Medicine.
- L. Kalokairinou, H. C. Howard, S. Slokenberga, E. Fisher, M. Flatscher-Thöni, M. Hartlev, R. van Hellemondt, J. Juškevičius, J. Kapelenska-Pregowska, P. Kováč, L. Lovrečić, H. Nys, A. de Paor, A. Phillips, L. Prudil, E. Rial-Sebbag, C. M. Romeo Casabona, J. Sándor, A. Schuster, S. Soini, K. H. Søvig, D. Stoffel, T. Titma, T. Trokanas and P. Borry, "Legislation of direct-to-consumer genetic testing in Europe a fragmented regulatory landscape," NIH, 18 November 2017.
- 40. Ibid.
- "Transforming Healthcare: The Europe DTC Laboratory Testing Market," LinkedIn, 24 October 2023.
- 42. Ibid.
- 43. Ibid.
- 44. Katherine E. Donohue, Catherine Gooch, Alexander Katz, Jessica Wakelee, Anne Slavotinek and Bruce R. Korf, "Pitfalls and challenges in genetic test interpretation: An exploration of genetic professionals experience with interpretation of results," NIH, 4 October 2021.
- 45. Ibid.
- 46. "Life Sciences & Health Care," Deloitte.
- 47. Ibid.
- 48. "Digital Diabetes Management Solutions," Peterson Health Technology Institute, 19 April 2024.
- 49. Heather Landi, "Diabetes management tools not worth the cost, study finds. But digital health companies push back on 'flawed' analysis," Fierce Healthcare, 25 March 2024.
- 50. Ibid.
- 51. Ibid.
- 52. Ibid.

- 1. Ibid.
- 2. Ibid.
- 3. Ibid.
- 4. Ibid.
- Noah Tong, "Virta Health champions its nutrition therapy as an effective GLP-1 off-ramp. Here's why," Fierce Healthcare, 29 February 2024.
- 6. Ibid.
- Aanand D. Naik, Carmel B. Dyer, Mark E. Kunik and Laurence B. McCullough, "Patient Autonomy for the Management of Chronic Conditions: A Two-Component Re-Conceptualization," NIH, 9 February 2009.
- Qingping Yun, Ying Ji, Shenglan Liu, Yang Shen, Xuewen Jiang, Xinyi Fan, Jingnan Liu and Chun Chang, "Can autonomy support have an effect on type 2 diabetes glycemic control? Results of a cluster randomized controlled trial," BMJ Journals, Volume 8, Issue 1.
- 9. Ibid.
- 10. Øystein Ringstad, "Being an autonomous person with chronic disease," NIH, December 2016.
- 11. Ibid.
- "Focus Area: Patient-Reported Outcomes and other Clinical Outcome Assessments," FDA U.S. Food & Drug Administration, 6 September 2022.
- 13. Ibid.
- A. Basu, E. J. Philip, B. Dewitt, J. Hanmer, A. Chattopadhyay, C. Yau, M. E. Melisko and L. J. Esserman, "The quality of life index: a pilot study integrating treatment efficacy and quality of life in oncology," Nature, npj Breast Cancer, Volume 6, Article number: 52, 14 October 2020.
- 15. Ibid.
- 16. Ibid.
- 17. Deloitte analysis.

- Maria Palombini, "How Science, Technology, and Data are Contributing to a Longer and Better Quality Life," IEEE Standards Association, 9 February 2023.
- 19. Ibid.
- 20. "Cracking longevity science: Strategies to remain competitive in an aging world," Deloitte.
- 21. Ibid.
- 22. Ibid.
- Maria Palombini, "How Science, Technology, and Data are Contributing to a Longer and Better Quality Life," IEEE Standards Association, 9 February 2023.
- Mary N. Woessner, Alexander Tacey, Ariella Levinger-Limor, Alexandra G. Parker, Pazit Levinger and Itamar Levinger, "The Evolution of Technology and Physical Inactivity: The Good, the Bad, and the Way Forward," NIH, 29 May 2021.
- 25. Ibid.
- 26. "Cracking longevity science: Strategies to remain competitive in an aging world," Deloitte.
- 27. Ibid.
- 28. Ibid.
- 29. Ibid.
- Josipa Majic Predin, "Venture Capital Giants In The Billion-Dollar Quest For Longevity Breakthroughs," Forbes, 9 November 2023.
- 31. Ibid.
- Luiz Roberto Ramos, Eleonora d'Orsi and Eduardo Jardim Simões, "Editorial: Longevity with functionality and quality of life," NIH, 15 November 2023.
- Netta Weinstein, Nicole Legate, William S. Ryan and Laura Hemmy, "Autonomous orientation predicts longevity: New findings from the Nun Study," NIH, 22 April 2018.
- 34. Ibid.
- 35. Ibid.



About Deloitte's Global Life Sciences Sector Group

Together, advancing the business of science

Creating a health care ecosystem that provides quality, accessible care for all takes innovative leaders. Challenging the status quo requires guidance from a trusted team equally committed to health equity and transformation. Deloitte Health Care stands alongside those who stand for better, improving individual lives and the health of society. We help redefine the care journey by engineering digital strategies based on our deep experience and insights. We help accelerate action and create connections that empower a digitally enabled, equitable future of health.

About Deloitte

Deloitte refers to one or more of Deloitte Touche Tohmatsu Limited ("DTTL"), its global network of member firms, and their related entities (collectively, the "Deloitte organization"). DTTL (also referred to as "Deloitte Global") and each of its member firms and related entities are legally separate and independent entities, which cannot obligate or bind each other in respect of third parties. DTTL and each DTTL member firm and related entity is liable only for its own acts and omissions, and not those of each other. DTTL does not provide services to clients. Please see www.deloitte.com/about to learn more.

Deloitte provides industry-leading audit and assurance, tax and legal, consulting, financial advisory, and risk advisory services to nearly 90% of the Fortune Global 500® and thousands of private companies. Our professionals deliver measurable and lasting results that help reinforce public trust in capital markets, enable clients to transform and thrive, and lead the way toward a stronger economy, a more equitable society, and a sustainable world. Building on its 175-plus year history, Deloitte spans more than 150 countries and territories. Learn how Deloitte's approximately 415,000 people worldwide make an impact that matters at www.deloitte.com.

This communication contains general information only, and none of Deloitte Touche Tohmatsu Limited ("DTTL"), its global network of member firms or their related entities (collectively, the "Deloitte organization") is, by means of this communication, rendering professional advice or services. Before making any decision or taking any action that may affect your finances or your business, you should consult a qualified professional adviser.

No representations, warranties or undertakings (express or implied) are given as to the accuracy or completeness of the information in this communication, and none of DTTL, its member firms, related entities, employees or agents shall be liable or responsible for any loss or damage whatsoever arising directly or indirectly in connection with any person relying on this communication. DTTL and each of its member firms, and the irrelated entities, are legally separate and independent entities.