# Deloitte.

## The Deloitte CFO Survey

### Brexit hits confidence

Sentiment among Chief Financial Officers of the UK's largest corporates has fallen sharply in the wake of the EU referendum. The second quarter survey took place between 28<sup>th</sup> June and 11<sup>th</sup> July, and provides a detailed picture of thinking among large UK-based businesses in the light of the vote.

Perceptions of uncertainty have soared in the wake of the vote to levels associated with the euro crisis five years ago. The spike in uncertainty has had a toxic effect on business sentiment with optimism dropping to the lowest level since the survey started in 2007. Corporate willingness to take risk has seen its largest ever decline.

This quarter we asked CFOs what effect they expected an exit from the EU to have on their own spending plans over the next three years. 58% expected capital spending to be somewhat or significantly lower and 66% expected hiring to be lower over this period.

CFOs do not seem to be waiting for growth to slow before adjusting direction.

There has been a marked shift to more defensive balance sheet strategies in the wake of the referendum. For the first time in more than a year the top two balance sheet priorities for major UK corporates are defensive – reducing costs and increasing cash flow.

Expectations for growth in capital spending, hiring and discretionary spending are at levels that were last seen just before the so-called "double dip" slowdown of 2012.

More than two-thirds of our CFO panel believe that leaving the EU will lead to a deterioration in the UK business environment in the long term. About 20% expect little change and 12% expect an improvement.

When asked what the authorities can do to support economic activity in the wake of Brexit an overwhelming majority – 91% of CFOs – said that giving a strong signal about the government's aims in the negotiations with the EU should be a strong priority.

Progress on this front could yet see corporate sentiment head higher.

### Authors

Ian Stewart Chief Economist 020 7007 9386 istewart@deloitte.co.uk

Debapratim De

Senior Economic Analyst 020 7303 0888 dde@deloitte.co.uk

#### Alex Cole

Economic Analyst 020 7007 2947 alecole@deloitte.co.uk

#### Key contacts

lan Stewart Chief Economist 020 7007 9386 istewart@deloitte.co.uk

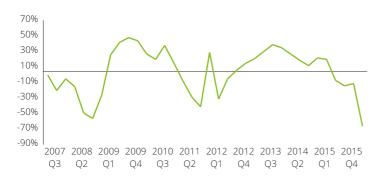
Richard Muschamp CFO Programme Leader 020 7007 0724 rmuschamp@deloitte.co.uk

For current and past copies of the survey, historical data and coverage of the survey in the media and elsewhere, please visit:

www.deloitte.co.uk/ cfosurvey

#### Chart 1. Business optimism

Net % of CFOs who are more optimistic about the financial prospects of their company than three months ago



## Policy uncertainty hits risk appetite

Corporate risk appetite has now fallen for the fourth consecutive quarter.

Following the EU referendum, just 8% of CFOs say that now is a good time to take greater risk onto their balance sheets, the lowest level in more than six years.

The UK's vote to leave the EU came as a surprise to financial markets.

However, the shock seen in the immediate aftermath of the result has not been as large as that which followed the collapse of Lehman Brothers in September 2008. While sterling has fallen faster, UK equities have proved more resilient. Consumer confidence recorded its sharpest monthly fall in almost 22 years in July but remains much stronger than in the aftermath of Lehman Brothers' collapse.

Markets have not interpreted Brexit as a financial crisis, but the vote has had a profound effect on perceptions of uncertainty.

CFO perceptions of uncertainty are now at levels last seen during the euro crisis in 2012, while indicators of European economic policy uncertainty are at their highest levels on record.

#### Chart 2. Corporate risk appetite

% of CFOs who think this is a good time to take greater risk onto their balance sheets



#### Chart 3. Brexit compared to Lehman Brothers' bankruptcy

Immediate post-Brexit market and economic indicators compared to that following Lehman Brothers' bankruptcy

	15 days after EU referendum	15 days after Lehman collapse	Now vs post- Lehman trough	_
FTSE100 (change)	+4.8%	-13.4%	+47%	Better than previous
FTSE250 (change)	+3.2%	-16.5%	+67%	
Consumer confidence (level)	-9	-36	+27 points	
CFO risk appetite (level)	-84	-98	+14 points	
GDP growth %YoY (forecast for next full year*)	0.4%	-4.3%	+4.7%	J
₤/\$ exchange rate (change)	-11.1%	-3.4%	-3.8%	previous
CFO optimism (level)	-70	-60	-10 points	ous
European Economic Policy Uncertainty Index (level)	394	217	+177*	j
*2009 vs 2017			*peak reached post-euro crisis	

Sources: Thomson Reuters Datastream, Deloitte CFO Survey, GfK Consumer Confidence Index, www.PolicyUncertainty.com and Consensus Economics

#### Chart 4. Uncertainty

% CFOs who rate the level of external financial and economic uncertainty facing their business as above normal, high or very high and European Economic Policy Uncertainty Index\*



\* The Economic Policy Uncertainty Index measures policy-related economic uncertainty based on newspaper coverage of policy uncertainty, and covers France, Germany, Italy, the Netherlands, Spain and the UK.

Source: "Measuring Economic Policy Uncertainty" by Scott R. Baker, Nicholas Bloom and Steven J. Davis at www.PolicyUncertainty.com

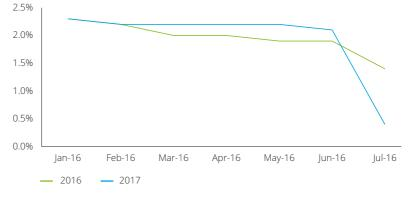
### Weaker growth outlook

Growth expectations for the UK have fallen throughout the year.

#### Chart 5. Evolution of 2016 and 2017 GDP growth forecasts

economy, for both 2016 and 2017, Evolution of consensus GDP growth forecasts for the UK economy in 2016 and 2017 (% YoY)

Following the Brexit vote, economists now expect growth of 0.4% in 2017, down from 2.1% forecast on the eve of the referendum in June.



Expectations for revenue and margin growth have been cooling since late 2015 and fell sharply in the second quarter.

CFO expectations for both revenue and margin growth are now at their lowest levels since this question was first asked in 2010.

On balance, our panel of large corporates continues to view credit as being available and cheap.

However, credit conditions are perceived as being tighter than they have been in recent years with credit availability now at its lowest since Q4 2012.

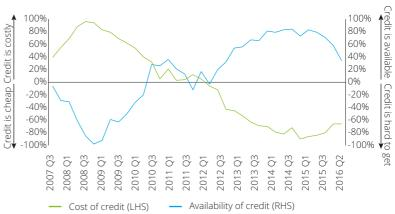
#### Chart 6. Outlook for corporate revenues and margins

Net % of CFOs who expect UK corporates' revenues and margins to increase over the next 12 months



#### Chart 7. Cost and availability of credit

Net % of CFOs reporting credit is costly and credit is easily available



### Sharper focus on defensive strategies

next 12 months

Chart 8. Corporate priorities in the next 12 months

Defensive strategies – reducing costs and increasing cash flow – are the top two balance sheet priorities for major UK corporates. 47% of CFOs rate cost reduction as a strong priority, the highest reading in three and a half years.

Conversely, expansionary strategies, such as introducing new products or services or raising capital expenditure, have dropped sharply down the list of priorities.



% of CFOs who rated each of the following as a strong priority for their business in the

CFO strategies have turned markedly more defensive. The mix of balance sheet strategies is at its most defensive in four years and least expansionary in six.

Chart 9. CFO priorities: Expansionary vs defensive strategies



Arithmetic average of the % of CFOs who rated expansionary and defensive strategies as a strong priority for their business in the next 12 months.

Expansionary strategies are introducing new products/services or expanding into new markets, expanding by acquisition and increasing capital expenditure.

Defensive strategies are reducing costs, reducing leverage and increasing cash flow.

### Factors affecting investment

In keeping with the move towards defensive strategies, CFO expectations for growth in capital spending, hiring and discretionary spending by UK corporates have fallen sharply in the second quarter. They are now at levels last seen just before the so-called "double dip" slowdown of 2012.

#### Chart 10. Outlook for capital expenditure, hiring and discretionary spending

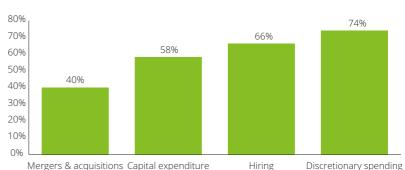
Net % of CFOs who expect UK corporates' capital expenditure, hiring and discretionary spending to increase over the next 12 months



This quarter we asked CFOs what effect they expected an exit from the EU to have on their own spending plans over the next three years. 58% expect capital spending to be lower and 66% expect hiring to be lower over this period.

In addition, more than twothirds of our CFO panel believe that leaving the EU will lead to a deterioration in the UK business environment in the long term. About 20% expect little change and 12% expect an improvement.

#### Chart 11. Effect of Brexit on investment plans decisions



% of CFOs who expect M&A activity, capital expenditure, hiring and discretionary spending by their business to decrease over the next three years as a consequence of Brexit

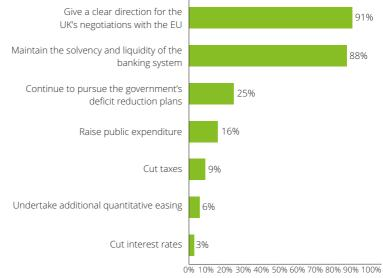
### Policy response to Brexit

On what the authorities could do to support economic activity, an overwhelming majority – 91% of CFOs – say that setting a clear direction for the government's aims in the negotiations with the EU should be a strong priority.

Maintaining the solvency and liquidity of the banking system was ranked second, with 88% rating it as a strong priority. In third place came pursuing the government's budget deficit reduction plan, with 25% saying it should be a strong priority.

#### Chart 12. Policy response to Brexit

% of CFOs who think the following strategies should be a strong priority for policymakers as they respond to the outcome of the EU membership referendum



#### Chart 13. Interest rate expectations % of CFOs who expect the Bank of England's base rate to be at the following levels in a

12%

2%

1%

2%

1.25%

CFOs have reduced their expectations for interest rates. A majority – 54% – now expect the Bank of England's base rate to be below its current all-time low of 0.5% in a year's time.

Enthusiasm for cutting interest

rates, restarting quantitative

than 10% of CFOs rated these

strategies as strong priorities.

easing or cutting taxes was muted – in each case fewer

The substantial postreferendum depreciation in sterling probably lies behind a sharp rise in CFOs' expectations for inflation.

30% of CFOs expect inflation to be above 2.5% in two years' time, up from just 2% in the first quarter.

#### Chart 14. Inflation expectations

0%

2016 Q1

Below 0.5%

10%

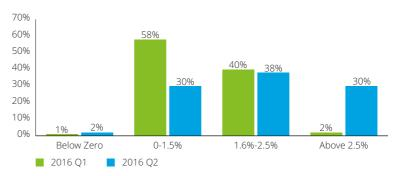
0%

% of CFOs who expect consumer price inflation in the UK to lie between the following ranges in two years' time

0.75%

0.50%

2016 Q2



6

### CFO Survey: Economic and financial context

#### The macroeconomic backdrop to the Deloitte CFO Survey Q2 2016

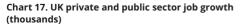
The outlook for global growth softened in the second quarter with the International Monetary Fund making its fourth consecutive reduction to global growth forecasts. China's slowdown and weak commodity prices are taking a deeper toll on emerging markets than expected and advanced economies are still struggling to escape the legacies of the financial crisis. The UK's vote to leave the EU triggered sharp reductions in average UK growth forecasts and euro area growth forecasts edged lower. Early indicators suggest the vote has had a dampening effect on UK activity; construction activity fell at its fastest pace in seven years in June and consumer confidence saw its sharpest fall in almost 22 years, following the referendum. The Bank of England surprised markets by keeping UK rates on hold in July but hinted that it will ease policy in August. S&P and Fitch downgraded the UK's credit rating. Concerns about the health of the Italian banking system re-surfaced. Yields on government bonds declined across the world with markets assuming that slower global growth and the Brexit vote would keep interest rates lower for longer. Sterling fell almost 15% against the dollar in the weeks after the vote. After sharp immediate losses, the UK FTSE 100 and FTSE 250 rallied strongly as part of a global rise in risk appetite driven by expectations of easier monetary policy and better US economic data.

#### Chart 15. UK GDP growth: Actual and forecast (%)



2007 2008 2009 2010 2011 2012 2013 2014 2015 2016 2017

Source: ONS, consensus forecasts from The Economist and Deloitte calculations



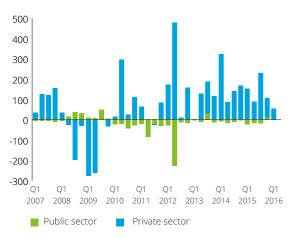
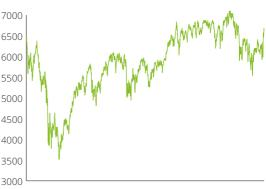
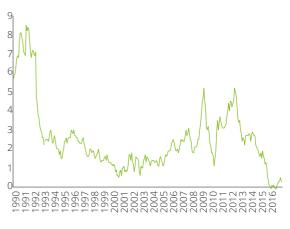


Chart 16. FTSE 100 price index



2008 2009 2010 2011 2012 2013 2014 2015 2016 Source: Thomson Reuters Datastream

#### Chart 18. UK annual CPI inflation (%)



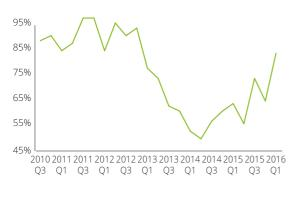
Source: Thomson Reuters Datastream

Source: Thomson Reuters Datastream

### Two-chart summary of key survey messages

#### Uncertainty

% of CFOs who rate the level of external financial and economic uncertainty facing their business as above normal, high or very high



### Outlook for capital expenditure, hiring and discretionary spending

Net % of CFOs who expect UK corporates' capital expenditure, hiring and discretionary spending to increase over the next 12 months



#### About the survey

This is the 36th quarterly survey of Chief Financial Officers and Group Finance Directors of major companies in the UK. The 2016 second quarter survey took place between 28<sup>th</sup> June and 11<sup>th</sup> July. 132 CFOs participated, including the CFOs of 25 FTSE 100 and 57 FTSE 250 companies. The rest were CFOs of other UK-listed companies, large private companies and UK subsidiaries of major companies listed overseas. The combined market value of the 94 UK-listed companies surveyed is £365 billion, or approximately 16% of the UK quoted equity market.

The Deloitte CFO Survey is the only survey of major corporate users of capital that gauges attitudes to valuations, risk and financing. To join our panel of CFO respondents and for additional copies of this report, please contact Anthea Neagle on 020 7303 0116 or email **aneagle@deloitte.co.uk**.

# Deloitte.

Deloitte refers to one or more of Deloitte Touche Tohmatsu Limited ("DTTL"), a UK private company limited by guarantee, and its network of member firms, each of which is a legally separate and independent entity. Please see www.deloitte.co.uk/about for a detailed description of the legal structure of DTTL and its member firms.

Deloitte LLP is the United Kingdom member firm of DTTL.

This publication has been written in general terms and therefore cannot be relied on to cover specific situations; application of the principles set out will depend upon the particular circumstances involved and we recommend that you obtain professional advice before acting or refraining from acting on any of the contents of this publication. Deloitte LLP would be pleased to advise readers on how to apply the principles set out in this publication to their specific circumstances. Deloitte LLP accepts no duty of care or liability for any loss occasioned to any person acting or refraining from action as a result of any material in this publication.

© 2016 Deloitte LLP. All rights reserved.

Deloitte LLP is a limited liability partnership registered in England and Wales with registered number OC303675 and its registered office at 2 New Street Square, London EC4A 3BZ, United Kingdom. Tel: +44 (0) 20 7936 3000 Fax: +44 (0) 20 7583 1198.

Designed and produced by The Creative Studio at Deloitte, London. J8081