
Deloitte.



The race for GDP growth: Europe closes in on US Deloitte Alternative Lender Deal Tracker Q1 2017

For future copies of this publication, please sign-up via our link at www.deloitte.co.uk/dealtracker

Financial Advisory



This issue covers data for the first quarter of 2017 and includes 79 Alternative Lender deals, representing an increase of 7% in deal flow on a last 12 months basis in comparison with the <u>previous year</u>.

Contents

Deloitte Alternative Lender Deal Tracker	4	ŀ
Leveraged loan mid-market trends for Direct Lenders	6	>
Direct Lenders facilitate the expansion of Ansett Aviation Training	8	\$
Alternative Lender Deal Tracker Q1 2017	10)
Alternative Lending in action: Spotlight on the Italian market	16	>
Direct Lending fundraising	20)
Recent Direct Lending moves	26	>
Deloitte's CFO survey	28	3
Insights into the European Alternative Lending Market	32)
Deloitte Debt and Capital Advisory	45)

Deloitte Alternative Lender Deal Tracker

Welcome to the fifteenth issue of the Deloitte Alternative Lender Deal Tracker which now covers 59 leading Alternative Lenders, with whom Deloitte is tracking primary mid-market deals across Europe. The number of deals reported on has increased to 1011 transactions over the past 18 quarters. This issue covers data for the first quarter of 2017 and includes 79 Alternative Lender deals, representing an increase of 7% in deal flow on a last 12 months (LTM) basis compared with prior year.

Business confidence remains volatile. The first quarter results from the Deloitte Chief Financial Officers' survey showed that sentiment had rebounded strongly since the Brexit shock that hit corporate spirits in the immediate aftermath of the UK's EU membership referendum in June last year. However, following the recent UK general election results, we anticipate a short term period of renewed UK market uncertainty.

Internationally, equity markets are at an all-time high, with the MSCI All-Country World Index, an index of 46 stock markets up 11.4% YTD and reaching its highest ever level in June this year. The global economy is accelerating on the back of stronger than forecast first-quarter earnings results and a reduction in unemployment. In the race for growth, Europe is gaining strength and is closing in on the US, with GDP across the Eurozone increasing by 0.6% quarter-on-quarter during the first three months of 2017, and 1.9% on prior year versus 2.0% for the US (according to Eurostat and the U.S. Bureau of Economic Analysis respectively).

European loan-markets are similarly positive, with record levels of dry powder and high levels of "cov-lite" issuance. In May, the ECB revised a number of its prior guidelines on leveraged transactions expected to be implemented from November, allowing leverage multiples to be based on adjusted, rather than unadjusted, EBITDA; whilst these changes softened the proposals contained in prior guidance, we anticipate that their implementation will benefit Alternative Lenders.



Whilst the prevalence of funds in the market is not new, their penetration across the rest of Europe of late has increased significantly. Of 79 deals we observed in Q1 2017, over 60% were completed outside of the UK.

In this issue we focus on Alternative Lending in Italy, which historically has been a jurisdiction reserved for banks, predominantly due to regulation. Post crisis however, with local banks impacted by capital constraints and a reduction in the valuation of assets on their balance sheets, Alternative Lenders stepped in to fill the void. Since its inception in 2012, the Italian Alternative Lending market has been mainly characterised by bonds or similar securities issued by unlisted companies; however, there has also been a proliferation of debt funds, and with an increasing interest shown by non-Italian managers.

In terms of fundraising, 2017 has been a bumper start for Europe where in Q1 2017 we saw US\$9.1bn of closings, nearly twice the value of all of 2016 European fundraising. This is very positive for private equity investors who themselves are enjoying a strong fundraising environment which hit an 8-year high in Europe of \notin 74.5bn in 2016.

Despite short term uncertainty, the market fundamentals remain strong for continued growth in the Direct Lending markets.

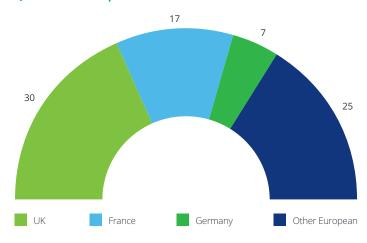


Fenton Burgin Partner – Head of UK Debt Advisory Tel: +44 (0) 20 7303 3986 E-mail: fburgin@deloitte.co.uk





Floris Hovingh Partner – Head of Alternative Capital Solutions Tel: +44 (0) 20 7007 4754 E-mail: fhovingh@deloitte.co.uk



Q1 2017 deals completed

Q1 headline figures (last 12 months)

Q1 2016	UK deal count	98		
(LTM)	Rest of Europe deal count		171	
Q1 2017	UK deal count	110		
(LTM)	Rest of Europe deal count		178	

Leveraged loan mid-market trends for Direct Lenders



Global equity markets at are at an all-time high, with the MSCI All-Country World Index, an index of 46 stock markets, up 11.4% YTD and reaching its highest ever level in June. In search for yield, investors are increasingly venturing into riskier assets as confidence grows. This year emerging market and euro area equities have easily outperformed last year's stars, US and UK equities. The value of previously unloved assets, such as Greek equities and euro area banks, have risen by as much as 20% since January.



Why are investors so assured? Part of the story is that on the whole, the global economy is accelerating at rather a faster pace than expected, with world trade flows exhibiting growth of 1.4% in Q1.

First-quarter earnings results show that this recovery is feeding through to profits. More than 70% of US and European companies which have so far reported have announced stronger-than-expected earnings. Unemployment in the US and Europe is now at its lowest level in 16 and 8 years respectively.



A recent study by UBS showed that after six years of disappointing earnings in Europe, estimates in the region had been revised up for only the second time in a decade.

Growth in Europe is gaining momentum, with GDP increasing by 0.6% quarter-on-quarter during the first three months of 2017, and by 1.9% on prior year versus 2.0% for the US according to the U.S. Bureau of Economic Analysis and Eurostat. Some commentators now expect that Europe will grow as fast as the US if not faster this year, which is a big surprise.

Despite this improvement in economic activity, and with increasing prompts from some European politicians to pull the plug on monetary stimulus, the ECB has signalled that it is not yet ready to do so. For now, deposit rates at the ECB remain negative and asset purchases will continue at a monthly rate of €60bn. This highlights increasing divergence between the US and European interest rate environment, where rates increased by 25bps in March to 100bps and market commentators anticipate further rises this year.



As a result, loan markets remain highly competitive, with supply still massively underserved by demand. Covenant lite loans are now the norm, accounting for 72% of issuance in Europe in the YTD period as per LCD. Furthermore, portability features which started life in the investment grade bond market, and subsequently filtered through into the high yield market have now firmly landed in the Direct Lending mid-market.



With strong liquidity, it is also no surprise that the average pro forma first lien leverage multiple for LBO's tracked by LCD in Europe has increased to 4.9x. This is reflected in the rolling 3 month average purchase price multiple, which at the end of March stood at 10.5x, up by over a quarter of a turn versus prior year. In addition, LCD reports that yields for single B credits fell c.60bps to 5.64% in Q1, and defaults remain at a low point of 2.1% in May, down from 2.8% in the 12-month period ended April.



.<u>≧</u>

Against these strong market dynamics, the ECB issued its final guidelines on leveraged lending in Europe prior to a November implementation. The new guidelines restrict banks completing deals at over 6x adjusted leverage and broadly align European and US regulation. Whilst these guidelines have been relaxed somewhat versus draft guidance issued late last year, they do not apply to other non-bank and Alternative Lending institutions, which is likely to add further weight towards an increasingly fund led environment.

As a result, participants have looked to do more deals off market or have sought to increase their exposure in continental Europe, similar to that of the Direct Lenders.

J

Indeed many European countries are exploring options to increase their attractiveness to private equity managers; more recently Italy, for example, has introduced a series of reforms which will see tax on carried interest reduce from 43% to 26%.



Notwithstanding the above, the providers of leveraged loans and those requiring them are going through a period of adjustment. A number of private equity and credit platforms have in recent months reduced their exposure to the UK in one form or another. This is more a reaction to an increasingly competitive market than a reaction to Brexit. On the private equity side, a number of participants view the UK

reaction to Brexit. On the private equity side, a number of participants view the UK as overserved with too much dry powder competing for too few deals, leading to high valuation multiples. In 2017 we have seen more multi-billion Euro funds being raised such as Alcentra with €2.2bn and Hayfin with over €3.5bn. On the other hand some managers are retreating from the Direct Lending market entirely. Avenue Capital is the first established European Direct Lender to decide against raising a second fund with the firm opting to concentrate on its larger distressed debt and special situations business in Europe. As a sign of confidence in the Direct Lending market and evidence that fundraising is lumpy there has been an exponential rebound in Q1 2017 European fundraising (US\$9.1bn) which is nearly twice the amount raised in all of 2016 (US\$5.4bn).

$\mathbf{\nabla}$

Across continental Europe we have seen an uptick in Q1 2017 of sponsor-less companies using Direct Lending (31% of total transactions). Deloitte has also experienced in 2017 an increased interest from family and founder owned businesses looking for growth capital with the objective to minimise the need for equity funding. These corporates are waking up to the new world sitting in between bank debt and private equity money and start to see the advantages of using alternative capital as a tool for transformational growth, which was not within reach previously.

Broadly speaking, whilst some nuances are evident, the market in Europe remains very favourable for borrowers, driven by a continually buoyant fundraising environment, as experienced in Q1 2017.

Direct Lenders facilitate the expansion of Ansett Aviation Training

Ansett Aviation Training, headquartered in Australia, is one of the world's leading independent providers of aviation training services. In May 2016 the company opened its second facility in Taiwan and is currently developing the third facility in Italy using funds provided by Direct Lenders. The CEO of Ansett Aviation Training, David Garside, discusses the attractions of this financing source.



Deloitte Debt Advisory advised Ansett Aviation Training ("AAT"), the world's leading independent provider of flight simulation services, on raising growth debt capital to enable further expansion for the business by entering into the European market.

The company is backed by CHAMP Ventures, a leading Australian private equity investor, who are focused on expanding the business globally. In May 2016 the company opened its second facility in Taiwan and is currently developing the third facility at the Milan Malpensa Airport in Italy for which Deloitte was approached to source the debt financing required. The centre will include a CL-415 simulator, the first of its kind and key driver of the business case, providing the company with the only available simulator for this type of firefighting aircraft in the world, developed by Bombardier.



Currently 82 aircraft of this specific type are in-service worldwide of which 49 are in Europe. To date all the required training for flying the CL-415 has been done in the aircraft itself due to the absence of a simulator which led to a number of training related accidents. The simulator will be certified by the European Aviation Safety Agency (EASA) and will secure a captive market for AAT as each operator will be required to use the CL-415 simulator.



As David Garside, CEO of AAT explains, "Securing financing for the facility in Italy was only the first phase of a much larger growth strategy. We were looking for 'smart money' – people who have the ability and appetite to understand and support our longer-term growth plans, as well as what we want to achieve today".

The transaction was complex given the start-up nature of the Italian business and the requirement to ring-fence the facilities within the Italian entity. Being headquartered in Australia added another level of logistical difficulty, and David stresses the need to carefully orchestrate the timezones of all involved parties in order to keep momentum going and get the timing of investment decisions right. David continues, "Alternative Lending was a route we weren't hugely familiar with, and the Deloitte team introduced us to a much broader network that could potentially work with us, as well as helping us to think creatively about the solutions which would suit. To others considering this route, I would say keep yourselves open to any scenario, and don't shut it down just because you don't initially understand it".

"We were looking for 'smart money' – people who have the ability and appetite to understand and support our longer-term growth plans, as well as what we want to achieve today."

Deloitte Debt Advisory's Alternative Capital Solutions team advised the Company on raising €10 million of committed debt finance and a €10 million uncommitted accordion from a club of 2 Direct Lenders. Due to the local financing environment in Italy the facilities were structured as a listed senior secured bond at the Vienna Stock Exchange. The new finance will enable the company to construct the facility in Italy, which will initially have 4 flight simulators with additional capacity for further growth.

Summarising the outcome, David says, "We have a funding arrangement in place now that we simply wouldn't have been able to come up with ourselves – and with partners that want to come on the journey with us".

Ansett Aviation Training

AAT, headquartered in Australia, provides full-flight simulation services to pilots and operators of aircraft fleets and especially focuses on niche aircrafts. As it is completely independent from any party the company has established a strong position in the global market for amongst others the RJ-Avro/Bae-146, King-Air 200, Embraer 120 and A320 aircraft.



David Garside CEO – Ansett Aviation Training

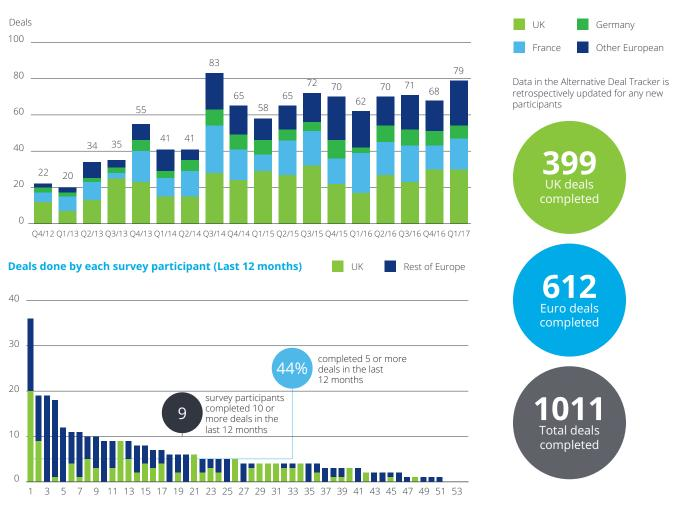
Alternative Lender Deal Tracker Q1 2017 | Alternative Lender Deal Tracker Q1 2017

Alternative Lender Deal Tracker 2017

Alternative Lenders continue to increase their deal flow...

Alternative Lender Deal Tracker

Currently covers 59 leading Alternative Lenders. Only primary mid-market UK and European deals are included in the survey.

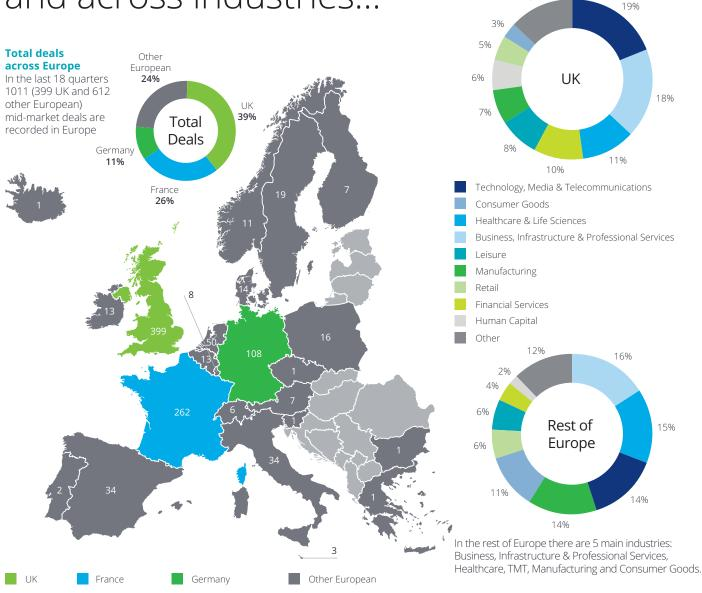


...across Europe and across industries...

Total deals across industries (Last 12 months)

13%

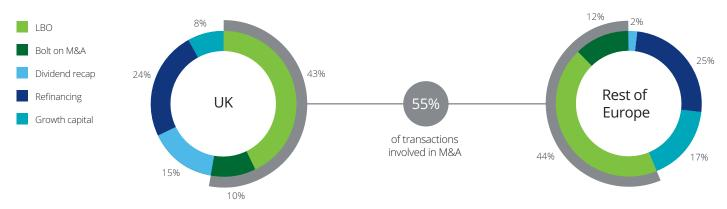
Within the UK the TMT industry has been the dominant user of Alternative Lending with 19% followed by Business, Infrastructure & Professional Services with 18%.



...providing bespoke structures for mainly "event financing" situations

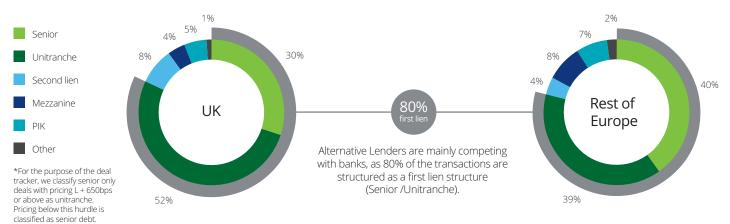
Deal purpose (Last 12 months)

The majority of the deals are M&A related, with 43% of the UK and Euro deals being used to fund a buy out. Of the 288 deals in the last 12 months, 65 deals did not involve a private equity sponsor.



Structures (Last 12 months)

Unitranche is the dominant structure, with 52% of UK transactions whilst senior structure is more dominant in Europe with 40%. Subordinate structures represent only 20% of the transactions.

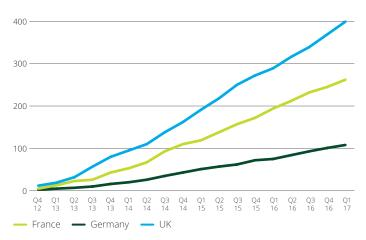


They become more prominent in all European countries...

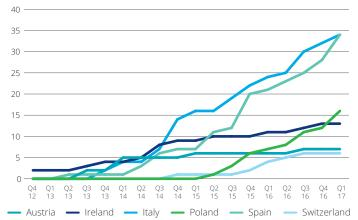
Cumulative number of deals per country

The number of deals is increasing at different rates in various European countries. The graphs below show countries which as of Q1 2017 have completed 5 or more deals.

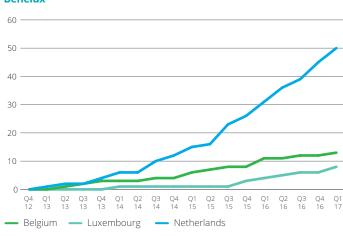
Largest geographic markets for Alternative Lenders



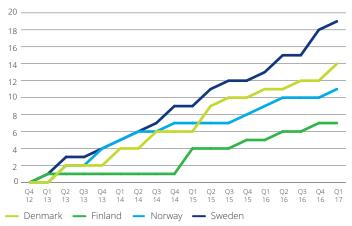
Other European countries







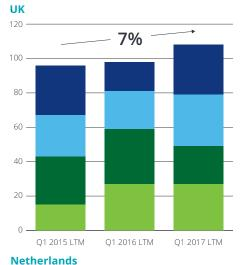


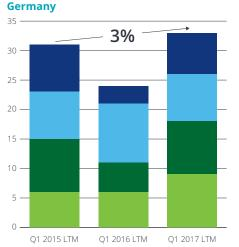


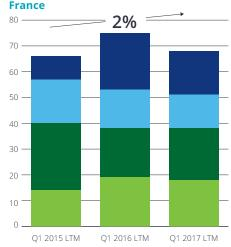
...with a steady growth in number of completed deals

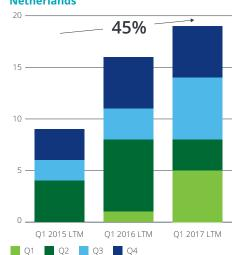
Comparison of deals for the last three years on a LTM basis for selected European countries

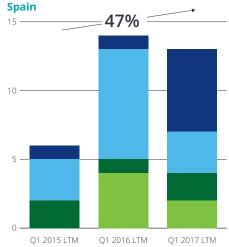
In all countries shown below, except Italy which completed a record number of deals in Q4 2014, the compound annual growth rate (CAGR) presented in the graphs over the two years has increased.















Alternative Lending in action: Spotlight on the Italian market

Andrea Giovanelli, Head of Debt Advisory Services Italy, shares his view on developments and opportunities in the Italian market.

Unlike other European countries, such as UK and France, where Alternative Lenders have assumed a more prominent role in the lending market year after year, lending activity in Italy has been historically reserved to banks.

There are a number of reasons for this including the inability of non-Italian lenders to lend directly to Italian borrowers due to Bank of Italy regulation. However, in the post-crisis period, the capacity of many banks to lend to relatively high-risk sectors, such as SMEs, has been seriously impaired by capital constraints and a strong deterioration of the quality of their assets on their balance sheets. As a consequence, Italian companies experienced a sharp contraction in bank lending. With this backdrop, over the past five years, the Italian Government has introduced measures aimed at increasing liquidity into the market.

These measures have included providing state guarantees in respect of newly issued liabilities of Italian banks; amending the Bank of Italy regulation to enable non-Italian lenders to lend directly to Italian borrowers; and reducing complexity around bond issuance procedures for non-listed SMEs.

Since its inception in 2012, The Italian Alternative Lending market has been mainly characterised by bonds or similar securities issued by unlisted companies, however, there has also been a proliferation of debt funds, with an increasing interest shown by foreign operators.

Alternative Lenders

To date, 17 Italian based investment funds have been operating in the private debt market in Italy. 10 of them purely invest in private debt, while the others finance private companies both through equity and debt.

A strong boost to the market is attributable to the decision of Fondo Italiano di Investimento (FII), the investment arm of the Italian Government, to set up a specific private debt Fund of Funds (FoF) aimed at investing in private debt investment funds. On June 2016 the fund had collected €380m.

Despite the low margin environment, which can lead companies to prefer banks, it seems that Alternative Lenders have started to coexist with banks in the same financial

Cumulated amounts raised from Nov. 2012 to Dec. 2015: approx. €7.9bn

Jun 2012

L.D. 83/2012 ("Decreto Sviluppo") Settlement of new rules for the issuance of "mini-bond" for unlisted SMEs

Nov 2012

First "mini-bond" on the Italian market issued by Guala Closures (€275 mln)

Feb 2013

ExtraMOT PRO Settlement of a trading platform dedicate to "mini-bond" in the Milan Stock Exchange



Alternative lenders invested and collected amount, €m

Source: Mercato italiano del private equity, venture capital e private debt 2016, AIFI

system, offering long term and tailor made lending solutions for more complex situations.

Barbara Ellero, Investment Director at Anthilia Capital Partners, feels the role of private debt funds is not challenging banks: "We are not competing with banks, I would rather say our two roles are different and complementary. We intervene in particular moments, in which companies need mediumlong term funds, in a both flexible and stable way that banks can no longer provide". Philippe Minard, Founding Partner at Emisys Capital agrees: "Our financing solutions are tailored on the specific needs of the company in order to complement the products offered by banks".

Bonds

Until a recent change in legislation in 2016, Direct Lending was not allowed. As such, the development of the Alternative Lending market in Italy is mainly characterised by bonds or similar securities issued by unlisted companies. Since 2012 there have been 292 issues, of which 245 were smaller than €50m, while the cumulated number of issuers counts 104 SMEs and 118 medium and large companies for a total of 222 firms that issued bonds.

Cumulated issuance volumes have reached €11.5bn, including €3.6bn in 2016.

Jun 2014

L.D. 91/2014

("Decreto Competitività") Subject to certain restriction, insurance companies and securitisation vehicles can lend directly to companies

Feb 2016

L.D. 18/2016 Sets out the Direct Le

Sets out the Direct Lending regime by EU alternative investment funds ("AIFs") to Italian borrowers

2016: approx. €3.6bn

Dec 2016

L. 232/2016 Introduction of Piani Individuali di Risparmio (P.I.R.) dedicated to

individual retail investors



The Issues

Bonds issued with a face value lower than €50m represent the majority of total issues of the Italian market. Although one third of the market comprises greater than €100m turnover businesses.

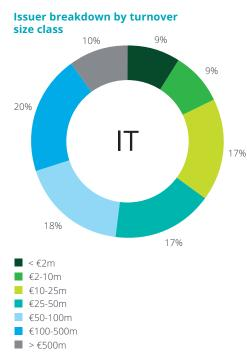
The average maturity observed is 5.7y, but in 2016 the market has shown a growing use of so-called short term bond with a maturity of 12 months or below, issued to meet working capital needs.

The average coupon began to decrease two years ago and the same trend has continued also in 2016, when it has reached 5.36%.

Despite a number of disclosure requirements, most companies were attracted by listing. "Despite a number of disclosure requirement to be complied with to list the bonds on a regulated or a nonregulated market, most companies were attracted by listing. The recent introduction of the Market Abuse Regulation poses to the issuers of listed bonds additional obligations aimed at ensuring the integrity and a smooth functioning of the markets. The issuers of listed securities shall therefore adopt / amend their internal procedure to comply with MAR". says Antonio Siciliano, Counsel at Legance. Usually, there is no need to provide guarantees like pledge on assets to borrow money from Alternative Lenders. *"In some cases we may ask for channelling cash flows or guarantees provided by holding companies. Our investment vehicle has also the possibility to benefit from European Investment Fund (EIF) guarantee which covers 50% of the nominal value up to €5m".* says Ellero.

Usually, in the terms and conditions of the bond, Alternative Lenders require to include some binding clause known as covenants which are periodically monitored by lenders. Covenants must be complied with during the life time of the bond, otherwise it could either be withdrawn or renegotiated at less favorable terms.

Siciliano adds: "The set of covenants may vary also depending on the rating; if any, assigned to the issuer. However, the most common covenants are negative pledge, financial covenants such as Net debt/ EBITDA – Net Debt/Equity and limitation on dividends. (In addition, certain investors may require a specific use of proceeds by the issuer)".



Source: 3° Report Italiano Mini-bond, PoliMi

"We are not competing with banks, I would rather say our two roles are different and complementary. We intervene in particular moments, in which companies need medium-long term funds, in a both flexible and stable way that banks can no longer provide."

Italian issuers have been guite heterogeneous. This is confirmed by Ellero: "Our portfolio, based on 20 issuers, shows a substantial industry diversification because our investment policies do not provide specific focus on certain industries although non-ethical sectors are excluded".

Minard adds: "Regardless of the industry, we are looking for skilled and quality managers with credible and sustainable growth plans for their companies."

Market data show that the manufacturing industry represents the largest part of the group (41%) followed by ICT (22%). Daniele Colantonio, Head of Business Development at Anthilia Capital Partners, comments: "We prefer to focus on companies with stable and predictable cash flows such as manufacturing and utilities firms rather than industries where turnover is based on contract basis like construction".

The Alternative Lending market in Italy is already a reality and it offers another option in the toolkit for financing Italian corporates.

In 2017, the market is expected to be able to exceed the 2016 figures, with an increasing interest from foreign operators. The collaboration between debt funds and Italian banks will continue with the former providing term debt and the latter funding working capital facilities.



Andrea Giovanelli Partner – Financial Advisory Italy

Direct Lending fundraising

Global Direct Lending fundraising by quarter 1



Largest funds with final closings in Q1 2017¹

- Hayfin Direct Lending Fund II €3,600m (Europe)
- Alcentra European Direct Lending Fund II €2,807m (Europe)
- Cerberus Levered Loan Opportunities Fund III **\$2,050m** (*North America*)
- Bedrijfsleningenfonds €960m (Europe)
- Golub Capital Partners International X **\$1,012m** (North America)

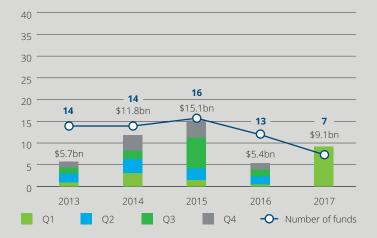


¹ Preqin, 2017.

Currency amounts are in millions.

Largest funds with final closing in H2 2016¹

- Pemberton European Mid-Market Debt Fund **€1,200m** (*Europe*)
- AEA Middle Market Debt Fund III \$1,025m (North America)
- NXT Capital Senior Loan Fund IV **\$900m** (North America)
- TPG Specialty Lending Europe €812m (Europe)
- Monroe Capital Private Credit Fund II **\$800m** (North America)



38 37 40 35 33 35 30 25 \$20.5bn \$19.8bn \$18.9bn 20 \$15.8bn 15 4 10 \$3.8bn Ъ 5 \cap 2013 2014 2017 Q2 04 -O- Number of funds

US Direct Lending fundraising by quarter ¹

Europe Direct Lending fundraising by quarter ¹

Key takeaways

- While 2016 was disappointing for Direct Lending fundraising, primarily driven by weakness in the European market, 2017 saw a strong recovery in Q1 (with over half of 2016 volumes already raised), driven by a robust recovery in European volumes¹
 - Europe saw the strongest quarter of fundraising ever, driven by large funds that reached their final closings, with Hayfin Direct Lending Fund II the largest of these (€3.6 billion)
 - The US saw an average Q1 for Direct Lending fundraising, slightly up on Q1 2016 but down on Q1 2015
- Europe's recovery in Q1 reiterates the lumpy nature of the fundraising market¹
- Q1 2017 saw approximately the same volume of closings as the previous five quarters combined
- Strong investor interest in separately managed accounts continues, meaning that not all capital committed to the Direct Lending space is easily captured²
- c. 135 Direct Lending funds seeking aggregate commitments of c.
 \$55 billion remain in the market as of May 2017, a c. 10% increase on earlier in the year¹
 - North American funds represent the majority of that market
 (c. 75 funds targeting c. \$35 billion) with c. 40 European funds
 making up c. \$17 billion. The North American figures have crept
 up while European figures have remained relatively constant,
 potentially reflecting recent European closing activity.

¹ Preqin, 2017.

² Credit Suisse Private Fund Group market knowledge.

How much funding has been raised by which Direct Lending managers?

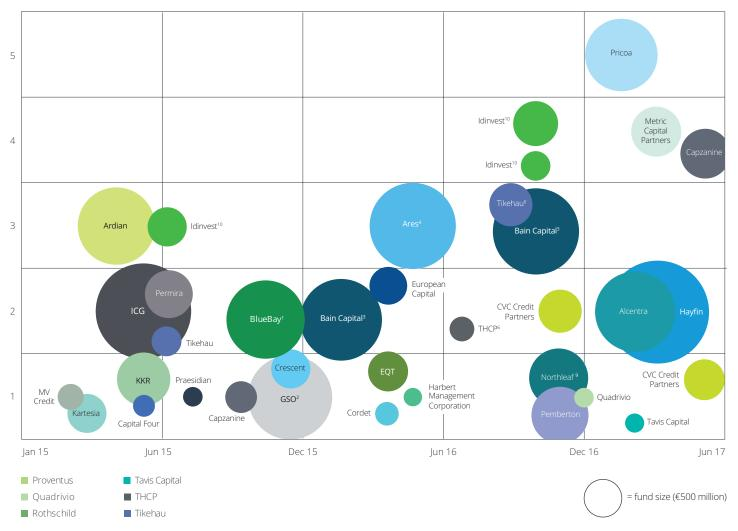
Direct Lending fund raising focused on the European market

Fundraise



22 © Deloitte Alternative Capital Solutions

- 1 Excluding €700m of managed accounts/overflow vehicles
- 2 Excluding €2.5bn of leverage, total fund capacity of €5bn
- Global investment focus with significant allocation to the European market. 3 The amount includes leverage and managed accounts
- 4 Excluding credit facilities and European Direct Lending separately managed accounts
- 5 \$5.6bn in current total commingled fund commitments net of repayments and without including managed accounts; including which they have global funds with equity commitments of \$12.9bn
- 6 Fund focussed on junior debt structures
- 7 Excluding €145m of managed accounts/overflow vehicles
 8 Excluding €100m of managed accounts/overflow vehicles
- 9 Global investment focus with significant allocation to the European market
- 10 Subsequent fundraise of the funds with the same investment focus



How much funding has been raised by which Direct Lending managers?

An overview of some of the largest funds raised in the market¹

AlternativeLenders	Date	Size (EURm) w/o leverage	Investment Strategy	Geography	
Alcentra					
Direct Lending Fund		Q1 17 2,200 Direct Lending		Europe	
Direct Lending Fund	Q4 14	850	Direct Lending	Europe	
Direct Lending Fund	Q4 12	278	Direct Lending	Europe	
Ardian					
Ardian Private Debt Fund III	Q3 15	2,026	Direct Lending	Europe	
Axa Private Debt Fund II	Q2 10	1,529	Direct Lending	Europe	
Ares					
ACE III	Q1 16	2,536	Direct Lending senior and junior	Europe	
ACE II	Q1 13	911	Direct Lending senior and junior	Europe	
ACEI	Q4 07	311	Direct Lending senior and junior	Europe	
Bain Capital					
Bain Capital Specialty Finance ²	Q4 16	1,406	Senior Direct Lending	Global	
Bain Capital Direct Lending 2015 (Levered) ²	Q1 15	433	Senior Direct Lending	Global	
Bain Capital Direct Lending 2015 (Unlevered) ²	Q3 15	56	Senior Direct Lending	Global	
Bain Capital Middle Market Credit 2010 ²	Q2 10	1,017	Junior Direct Lending	Global	
Bain Capital Middle Market Credit 2014 ²	Q4 13	1,554	Junior Direct Lending	Global	
BlueBay					
BlueBay Direct Lending Fund II SLP	Q4 15	2,100	Direct Lending senior and junior	Europe	
BlueBay Direct Lending Fund I SLP	Q2 13	810	Direct Lending senior and junior	Europe	

¹ Based on data provided to Deloitte.

² Invested capital and committed capital converted at an exchange rate of 1.1245 EUR/USD as of May 31, 2017.

How much funding has been raised by which Direct Lending managers?

An overview of some of the largest funds raised in the market¹

AlternativeLenders	Date	Size (EURm) w/o leverage	Investment Strategy	Geography	
GSO					
Capital Opportunities Fund III	Q4 16	\$6,500	Junior	Global	
Capital Opportunities Fund II	Q1 12	\$4,000	Junior	Global	
European Senior Debt Fund	Q4 15	\$1,964	Senior	Europe	
Hayfin Capital Management					
Direct Lending Fund II	Q1 17	3,500	Direct Lending senior	Europe	
Direct Lending Fund I	Q1 14	2,000	Direct Lending senior	Europe	
ICG					
ICG Europe Fund V	Q1 13	2,500	Mezzanine	Europe	
ICG Europe Fund VI	Q3 15	3,000	Mezzanine	Europe	
Senior Debt Partners I	Q2 13	1,700	Direct Lending senior	Europe	
Senior Debt Partners II	Q3 15	3,000	Direct Lending senior	Europe	
KKR					
Fund I	Q2 15	1,000	Direct Lending	Europe	
Northleaf					
Northleaf Private Credit	Q4 16	\$1,400	Direct Lending senior and junior	Global	
Pricoa					
Pricoa Capital Partners V	Q1 17	1,692	Junior capital	Global	
Proventus					
Proventus Capital Partners III	Q1 14	1,500	Direct Lending senior and junior	Europe	
Proventus Capital Partners II/IIB	Q2 11	835	Direct Lending senior and junior	Europe	
Proventus Capital Partners I	Q3 09	216	Direct Lending senior and junior	Europe	

¹ Based on data provided to Deloitte.

Recent Direct Lending moves

The analysis by Paragon Search Partners

Ares	Amit Chachlani joins as an Associate from Partners Group	ICG	Peter Lockhead joins as a Managing Director from Avenue		
Barings	Sebastian Lorenz joins as a Director from Ares Matt Carty joins as a Director from RBS Axel Wikner joins as an Executive from Citi Leveraged Finance	Kartesia	Guillermo Ferre Ibanez joins as an Associate from JP Morgan Leveraged Finance		
Beechbrook	Matt Kenny joins as a Director from Ibex Capital	KKR	Paul Atefi joins as a Director from JP Morgan Leveraged Finance		
Cordet	Henrik Wikerman joins as an Analyst from Deutsche Bank	Muzinich	Jan Henrik Reichenbach joins as a Head of DACH Private Debt from EY		
European Capital	Jonathan Wheeler left his position as a Vice President	Muzinich	Axel Wehtje joins as a Senior Associate from Goldman Sachs Leveraged Finance Sven Bozuwa joins as a Director from Permira		
EQT	Constance D'Avout left his position as an Associate to go to Silverfleet	Pemberton	Eric Capp joins as a Partner from RBS Capital Markets		
GIC	Srijan Thakur joins as an Associate from Houlihan Lokey	Permira	Laura Berguig joins as an Associate from Citi Leveraged Finance		
HIG Whitehorse	Arturo Melero left his position as a Principal	Praesidian	Christian Heidl left his position as a Partner		

Recent Direct Lending moves



Bruce Lock Managing Director of Paragon Search Partners



Andrew Perry Managing Director of Paragon Search Partners

Paragon Search Partners

Bruce and Andrew are co-Managing Partners of Paragon Search Partners, a London based search firm focused on the global credit markets, leveraged and acquisition finance, IB and private equity.

To contact Bruce Lock at Paragon by email, use **lockb@paragonsearchpartners.com**

To contact Andrew Perry at Paragon by email, use aperry@paragonsearchpartners.com

To contact by phone the office telephone number is +44 (0) 20 7717 5000.

Alternative Lender Deal Tracker Q1 2017 | Deloitte's CFO Survey

Deloitte's CFO Survey

Results from Deloitte's European CFO Survey Q1 2017

The survey presents the insights from CFOs across Europe on market and business sentiment. The findings discussed here are representative of the opinions of 1,580 CFOs based in 19 European countries and were collected between February and March 2017.

Financial prospects (%)

Compared to three/six months ago, how do you feel about the financial prospects for your company?

J					Net	Absolute changes
CDD	13%	49%		38%	balaInce	to Q3 2016 (pp)
GDP	12%	51%		37%	25%	+23
€	3%	41%		55%	25%	+21
AT	8%	47%		45%	52%	+41
BE	15%	53%		32%	38%	+27
СН	11%	58%		30%	18%	+9
DE	7%	58%		35%	19%	+12
DK	8%	43%		49%	28%	— N/A
ES	4%	45%		52%	42%	+22
FI	16%	47%		37%	48%	+33
FR	34%	39%		27%	21%	+29
GR	13%	46%		42%	-6%	— N/A
IE	15%	59%			29%	+29
IT	10%	38%		27%	12%	+12
NL				52%	43%	+38
NO	6%	48%		46%	40%	+20
PL	22%	39%		39%	18%	-1
PT	13%	35%		52%	39%	+39
RU	4%	44%		51%	47%	+23
SE	8%	24%		68%	60%	+29
TR	40%	30%		30%	-10%	+16
UK	17%	52%		31%	14%	+45
_						-
	ess optimistic	Broadly unchang	ged More optimistic	-		

Source: Deloitte publication "European CFO Survey Q1 2017: Recovery continues"

Optimism among European CFOs rebounded strongly between the third quarter of 2016 and the first quarter of 2017. For the first time since we began the European CFO survey, we have seen a broad improvement in sentiment across almost all participating countries, and a net balance of +25% of CFOs are now more optimistic about the financial prospects of their firms than they were three/six months ago. This represents a 23 percentage point rise since our last survey six months ago.

Improved optimism has come on the back of strengthening growth in Europe. Europe's recovery gained traction in the final guarter of 2016 and was then further boosted at the start of 2017 when a number of economic indicators suggested resilience in the face of political uncertainty.

The overall improvement in sentiment is also likely to reflect the fact that some risks (mainly geopolitical) have not yet materialised or created the negative shock that some had feared.

Capital expenditure

Overall, CFOs in our cohort are more optimistic about the outlook for capex over the next 12 months (+24% net balance). Significantly, compared to Q3 2016, CFOs have become even more optimistic about capex (+16pp). 40% of European CFOs expect capex to rise; 16% expect it to decrease and 43% expect it to remain the same.

In the UK there has been a turnaround in investment sentiment. Compared to the Q3 2016 results, where a net balance of -50% planned to decrease capex, a net balance of -22% now plan to decrease capex. However, while the outlook has clearly improved in Europe's second largest economy, CFOs in the UK still have the lowest risk appetite among the close to 1,600 CFOs surveyed.

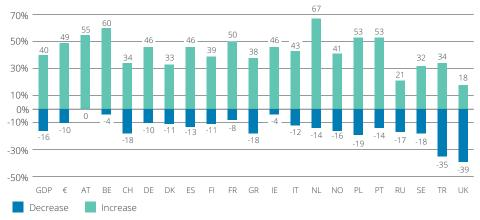
Operating margin

The outlook for operating margins is positive and has improved. A net balance of +25% of CFOs expect operating margins to rise over the next 12 months.

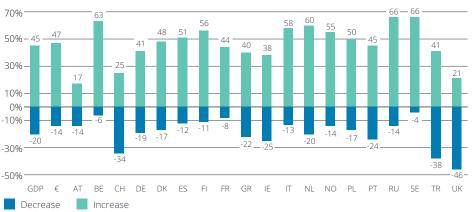
CFOs in Sweden are the most optimistic (+62%), followed by those in Belgium (+57%) and Russia (+51%). CFOs in the UK retain a negative outlook for opening margins (-26%), and are the most pessimistic in the cohort, followed by CFOs in Switzerland (-9%).

Capital expenditure (%)

In your view, how are capital expenditure for your company likely to change over the next 12 months?



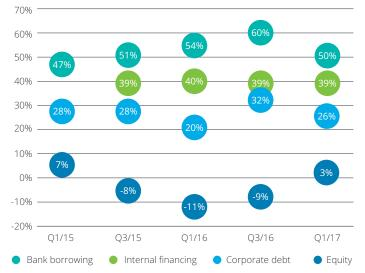
Operating margin (%)



In your view, how are operating margins for your company likely to change over the next 12 months?

Source of funding – GDP weighted net balance (%)

How do you currently rate various sources of funding for corporates in your country?

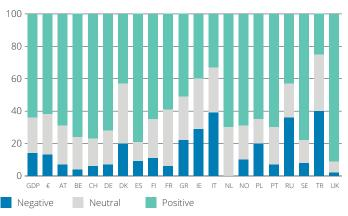


Bank borrowing continues to be the preferred sources of funding across Europe, followed by internal financing, corporate debt and equity.

CFO's views on equity funding have improved (+13pp) in line with the continued strength in European and global equity markets. Credit conditions remain accommodative in most markets – especially the euro area and UK – and bank borrowing remains the most attractive form of financing among CFOs as a result. The fact that there has been a dip in the popularity of bank borrowing (-10pp) this quarter may reflect the fact that deflation is much less of a concern for policymakes now and markets have brought forward their expectations for interest rate rises.

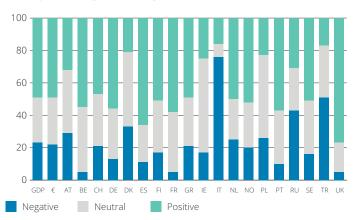
Bank borrowing (%)

How do you currently rate bank borrowing as a source of funding for corporates in your country?



Corporate debt (%)

How do you currently rate corporate debt as a source of funding for corporates in your country?



Source: Deloitte publication "European CFO Survey Q1 2017: Recovery continues"

Insights into the European Alternative Lending market

Alternative Lender '101' guide

Who are the Alternative Lenders and why are they becoming more relevant? Alternative Lenders consist of a wide range of non-bank institutions with different strategies including private debt, mezzanine, opportunity and distressed debt.

These institutions range from larger asset managers diversifying into alternative debt to smaller funds newly set up by ex-investment professionals. Most of the funds have structures comparable to those seen in the private equity industry with a 3-5 year investment period and a 10 year life with extensions options. The limited partners in the debt funds are typically insurance, pension, private wealth, banks or sovereign wealth funds.

Over the last three years a significant number of new funds has been raised in Europe. Increased supply of Alternative Lender capital has helped to increase the flexibility and optionality for borrowers.

Key differences to bank lenders?

- Access to non amortising, bullet structures.
- Ability to provide more structural flexibility (covenants, headroom, cash sweep, dividends, portability, etc.).
- Access to debt across the capital structure via senior, second lien, unitranche, mezzanine and quasi equity.
- Increased speed of execution, short credit processes and access to decision makers.
- Potentially larger hold sizes for leveraged loans (€30m up to €300m).
- Deal teams of funds will continue to monitor the asset over the life of the loan.

However

- Funds are not able to provide clearing facilities and ancillaries.
- Funds will target a higher yield for the increased flexibility provided.



Euro Private Placement '101' guide

Euro PP for mid-cap corporates at a glance

Since its inception in July 2012, the Euro Private Placement (Euro PP) volumes picked up significantly. After the amendment in the insurance legislation in July 2013, the majority of Euro PPs are currently unlisted. The introduction of a standardised documentation template by the Loan Market Association (LMA) in early 2015 is supportive of a Pan-European roll-out of this alternative source of financing.

Key characteristics of the credit investor base

- Mainly French insurers, pension funds and asset managers
- Buy and Hold strategy
- Target lending: European mid-cap size, international business exposure, good credit profile (net leverage max. 3.5x), usually sponsor-less

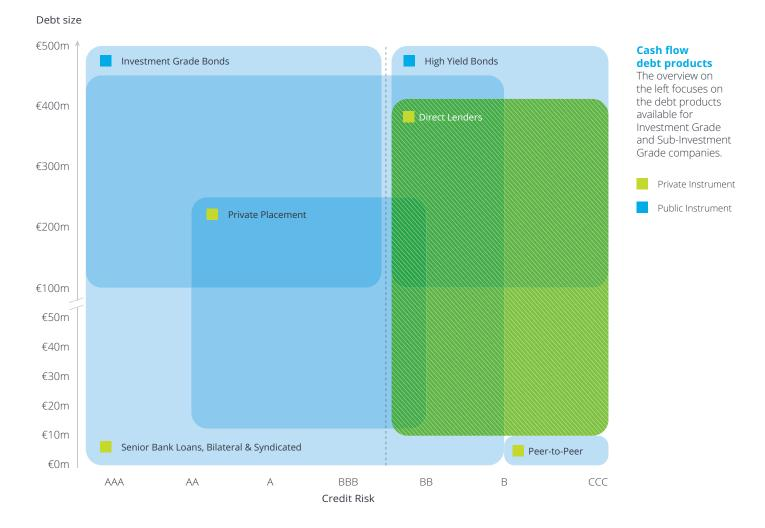
Main features of Euro PP

- Loan or bond (listed or non-listed) If listed: technical listing, no trading and no bond liquidity
- Usually Senior, unsecured (possibility to include guarantees if banks are secured)
- No rating
- Minimum issue amount: €10m
- Pari passu with other banking facilities
- Fixed coupon on average between 3% and 4.5% No upfront fees
- Maturity > 7 years
- Bullet repayment profile
- Limited number of lenders for each transaction and confidentiality (no financial disclosure)
- Local jurisdiction, local language
- Euro PPs take on average 8 weeks to issue

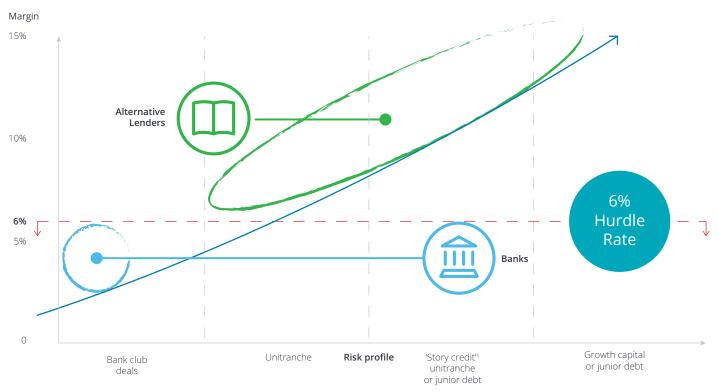
Pros and Cons of Euro PP

- Long maturity
- Bullet repayment (free-up cash flow)
- Diversification of sources of funding (bank disintermediation)
- Very limited number of lenders for each transaction
- Confidentiality (no public financial disclosure)
- Covenant flexibility and adapted to the business
- 🥥 General corporate purpose
- Make-whole clause in case of early repayment
- Minimum amount €10m
- Minimum credit profile; leverage
 < 3.5x

How do Direct Lenders compare to other cash flow debt products?



How do Alternative Lenders compete with bank lenders?



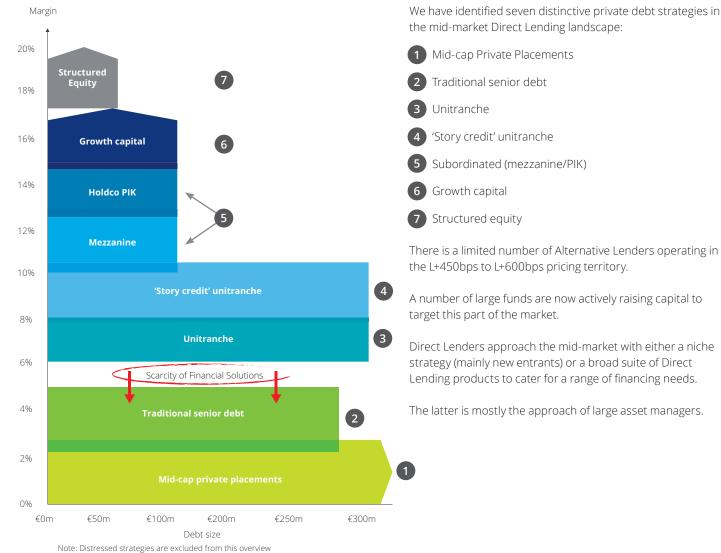
Leveraged loan banks operate in the 350bps to 600bps margin range providing senior debt structures to mainly companies owned by private equity.

Majority of the Direct Lenders have hurdle rates which are above L+600bps margin and are mostly involved in the most popular strategy of 'plain vanilla' unitranche, which is the deepest part of the private debt market. However, Direct Lenders are increasingly raising senior risk strategy funds with lower hurdle rates. Other Direct Lending funds focus on higher yielding private debt strategies, including: 'Story credit'¹ unitranche and subordinated debt or growth capital.

Similar to any other asset class the risk return curve has come down over the last 3 years as a result of improvements in the European economies and high liquidity in the system.

¹/Story Credit' – unitranche facility for a company that historically was subject to a financial restructuring or another financial difficulty and as a result there is a higher (real or perceived) risk associated with this investment.

What are the private debt strategies?



There is a limited number of Alternative Lenders operating in

A number of large funds are now actively raising capital to

Direct Lenders approach the mid-market with either a niche strategy (mainly new entrants) or a broad suite of Direct Lending products to cater for a range of financing needs.

The latter is mostly the approach of large asset managers.

How does the Direct Lending investment strategy compare to other strategies?

Fund strategy	Description	Target return (Gross IRR)	Investment period	Fund term	Management fee	Preferred return	Carried interest
Direct senior lending	Invest directly into corporate credit at senior levels of the capital structure	5-10%	1-3 years	5-7 years (plus 1-2 optional one year extensions)	Typically around 1% on invested capital	5-6%	10%
Specialty lending/credit opportunities	Opportunistic investments across the capital structure and/or in complex situations Typically focused on senior levels of the capital structure	12-20%	3-5 years	8-10 years (plus 2-3 optional one year extensions)	Typically 1.25 – 1.50% on invested capital or less than 1% on commitments	6-8%	15%- 20%
Mezzanine	Primarily invest in mezzanine loans and other subordinated debt instruments	12-18%	5 years	10 years (plus 2-3 optional one year extensions)	1.50 – 1.75% on commitments during investment period, on a reduced basis on invested capital thereafter	8%	20%
Distressed	Invest in distressed, stressed and undervalued securities Includes distressed debt-for-control	15-25%	3-5 years	7-10 years (plus 2-3 optional one year extensions)	Various pending target return and strategy: 1.50 – 1.75% on commitments or 1.50% on invested capital	8%	20%

Management fee – an annual payment made by the limited partners in the fund to the fund's manager to cover the operational expenses Preferred return (also hurdle rate) – a minimum annual return that the limited partners are entitled to before the fund manager starts receiving carried interest Carried interest – a share of profits above the preferred return rate that the fund manager receives as compensation which is based on the performance of the investment

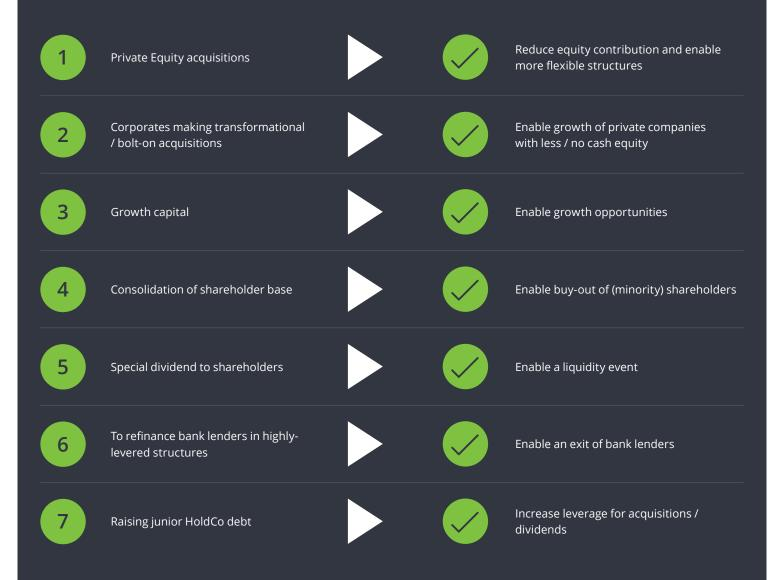
Who are the Direct Lenders?



Note: offices included with at least one dedicated Direct Lending professional. The graph does not necessarily provide an overview of the geographical coverage.

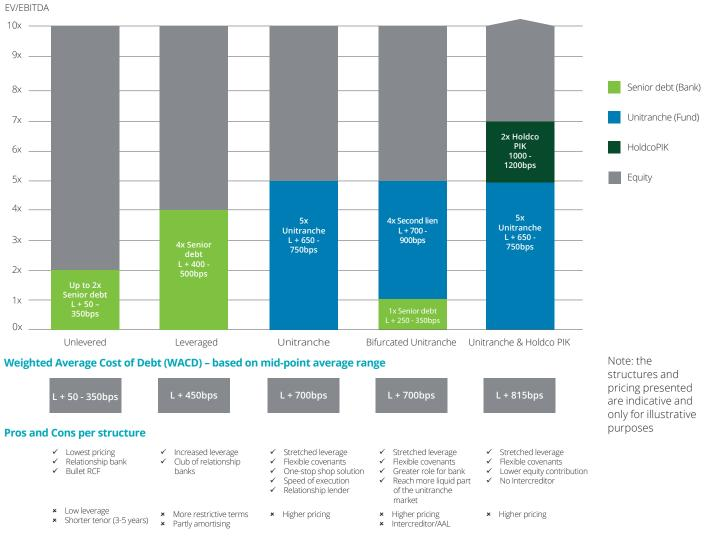


When to use Alternative Debt?



What debt structures are available in the market?

Structures



Which landmark unitranche deals have been completed?

Selected Landmark Unitranche Deals (>€90m)

Borrower	Country	Unitranche in €m	Lenders	Sponsor	Date
Schuelerhilfe	Germany		Alcentra	~	May - 17
JVH Gaming	Netherlands		Ares	✓	May - 17
Duomed	Netherlands		Permira	✓	May - 17
Fintyre	Italy		GSO Capital Partners	✓	Apr - 17
Zenith	UK		Goldman Sachs	✓	Mar - 17
Dentix	Spain		KKR	-	Dec - 16
Paymentsense	UK		CVC, EQT	-	Nov - 16
Roompot	Netherlands		KKR	✓	Nov - 16
HCS Group	Germany		GSO	-	Nov - 16
Lifetime Training	UK		Alcentra	✓	Oct - 16
Lumenis	Netherlands		Alcentra	√	Oct - 16
Mallinckrodt	UK		GSO	✓	Aug - 16
Mater Private Hospital	Ireland		Macquarie, Goldman Sachs, KKR	✓	Aug - 16
Laureate Education	Switzerland		ICG, Credit Suisse	✓	Jun - 16
Marlink	Norway		Ares, Tikehau	√	Jun - 16
Groupe Bertrand	France		BlueBay Asset Management	-	Jun - 16
Dobbies Garden Centres	UK		Ares	✓	Jun - 16
InfoVista	France		Ares	✓	May - 16
Marle	France		Capzanine, Barings	✓	May - 16
Polynt and Reichhold	Italy		GSO	✓	May - 16
OpenBet	UK		Ares	-	Apr - 16
Petainer	UK		KKR	✓	Apr - 16
Citation	UK		Alcentra	✓	Apr - 16
Delsey	France		Avenue, Pemberton, Permira	✓	Nov - 15
Verastar	UK		Ares	✓	Nov - 15
Fintrax	Ireland		Ares	✓	Nov - 15
Oberscharrer	Germany		BlueBay	✓	Nov - 15
ESE	Netherlands		Avenue, BlueBay	✓	Nov - 15
Bibliotheca	Switzerland		BlueBay	✓	Oct - 15
Gala Bingo	UK		ICG	✓	Oct - 15
Chiltern / Theorem	UK/USA		Hayfin, ICG, HPS Investment Partners, Bain Cap	ital -	Sep - 15
Currencies Direct	UK		Alcentra, CVC, HPS Investment Partners	√	Sep - 15
Tracscare Group	UK		BlueBay	√	Jul - 15
Ezentis	Spain		HPS Investment Partners	-	Jun - 15
MH Group	Denmark		Alcentra	1	Jun - 15
Shimtech Industries	UK		Ares	✓	May - 15

0 100 200 300 400 500 600 700

Source: LCD, an offering of S&P Global Market Intelligence, Deloitte research and other publicly available sources

More sponsor-less companies are turning to Direct Lenders to finance growth

Background

- Traditionally private companies without access to further shareholder funding lacked the ability to make transformational acquisitions
- Bank lenders are typically not able to fund junior debt/quasi equity risk and would require a sizable equity contribution from the shareholders to fund acquisitions
- Cost savings, revenue synergies and ability to purchase bolt on acquisitions at lower EBITDA multiples makes a buy and build strategy highly accretive for shareholder's equity

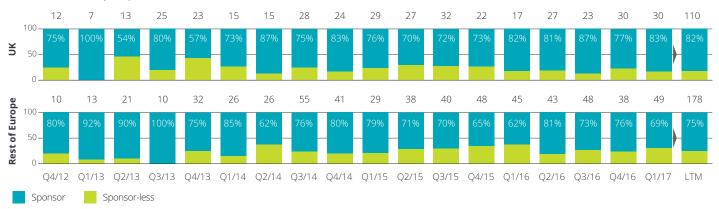
Opportunity

- Alternative Lenders are actively looking to form longer term partnerships with performing private companies to fund expansion
- Recent market transactions have been structured on Debt/EBITDA multiples as high as 4.5-5.5x including identifiable hard synergies. Typically, this is subject to c.30 – 40% implied equity in the structure, based on conservative enterprise valuations
- A number of Alternative Lenders are able to fund across the capital structure from senior debt through minority equity

Key advantages

Key advantages of using Alternative Lenders to fund a buy and build strategy may include:

- Accelerate the growth of the company and exponentially grow the shareholder value in a shorter time period.
- No separate equity raising required as Alternative Lenders can act as a one stop solution providing debt and minority equity.
- Significant capital that Alternative Lenders can lend to a single company (€150-300m) making Alternative Lenders ideal for long term partnership relationships and follow on capital for multiple acquisitions.



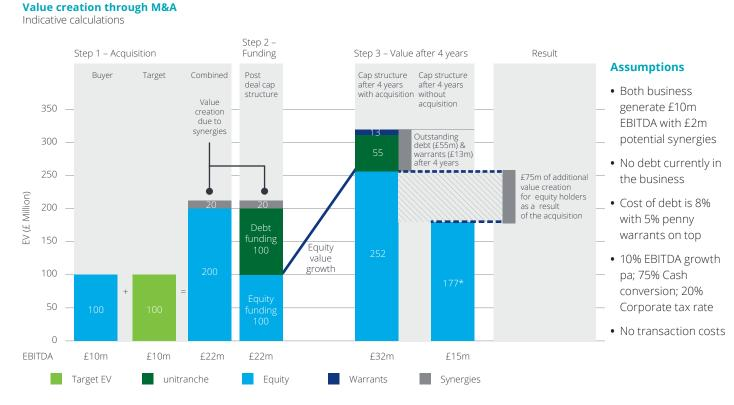
Sponsor backed versus private Direct Lending deals

As % of total deals per quarter

Unlocking transformational acquisitions for privately owned companies

Indicative calculations

- The calculations on this page illustrate the theoretical effect of value creation through acquisitions financed using Alternative Lenders.
- In this example equity value grows from £100m to £252m in 4 years time. Without the acquisition, the equity value would have been only £177m, using the same assumptions and disregarding any value creation as a result of multiple arbitrage.



* EV is c.£147m and with c.£30m cash on balance sheet brings the equity value to c.£177m

Deloitte Debt and Capital Advisory

What do we do for our clients?

Debt and Capital Advisory



- We provide independent advice to borrowers across the full spectrum of debt markets through our global network
- Completely independent from providers of finance – our objectives are fully aligned with those of our clients

Debt and Capital Services provided



- A leading team of 180 debt professionals based in 30 countries including Europe, North America, Africa and Asia, giving true global reach
- Our expertise ranges from the provision of strategic advice on the optimum capital structure and available sources of finance through to the execution of raising debt

Market leading team

- Widely recognised as a Global leader with one of the largest Debt Advisory teams
- We pride ourselves on our innovative approach to challenging transactions and the quality of client outcomes we achieve, using our hands on approach

Demonstrable track record

- In the last 12 months, we have advised on over 100 transactions with combined debt facilities in excess of €10bn
- Our target market is debt transactions ranging from €25m up to €750m

Refinancing



- Maturing debt facilities
- Rapid growth and expansion
- Accessing new debt markets
- Recapitalisations facilitating payments to shareholders
- Asset based finance to release value from balance sheet
- Off balance sheet finance
- Assessing multiple proposals from lenders

Acquisitions, disposals, mergers

- Strategic acquisitions, involving new lenders and greater complexity
- Staple debt packages to maximise sale proceeds
- Additional finance required as a result of a change in strategic objectives
- FX impacts that need to be reflected in the covenant definitions
- Foreign currency denominated debt or operations in multiple currencies

Restructuring or negotiating

- New money requirement
- Real or potential breach of covenants
- Short term liquidity pressure
- Credit rating downgrade
- Existing lenders transfer debt to an Alternative Lender group
- Derivatives in place and/or banks hedging requirements to be met

Treasury

- Operations in multiple jurisdictions and currencies creating FX exposures
- Develop FX, interest rate and commodity risk management strategies
- Cash in multiple companies, accounts, countries and currencies
- Hedging implementation or banks hedging requirements to be met

How complex is your credit?



UK Deloitte Debt and Capital Advisory One of the most successful Debt and Capital Advisory teams

Partners Debt Advisory UK

Chris Skinner

+44 (0) 20 7303 7937

Robert Connold

David Fleming

Alex Baker

+44 (0) 161 455 5770

Manager

Assistant Director

+44 (0) 20 7007 3629

dafleming@deloitte.co.u

+44 (0) 20 7007 0479

chskinner@deloitte.co.uk

Partner



Fenton Burgin

+44 (0) 20 7303 3986

fburgin@deloitte.co.uk

UK Team

James Blastland

jblastland@dele

Alex Dugay

Adam Sookia

Assistant Directo

+44 (0) 113 292 1927

Stephanie Richards

+44(0)2073033052

steprichards@deloitte.co.uk

Manager

48

Accistant

aduga

Director

+44 (0) 20 7007 9593

+44 (0) 20 7303 7502

Directo

Partner



nbirket

gfield



Karlien Porre Partne +44 (0) 20 7303 5153 kporre@ deloitte.co.uk Nick Soper Partn +44 (0) 20 7007 7509 nsoper@deloitte.co.uk

Partne +44 (0) 20 7007 1545 jogregs







Adam Worraker +44 (0) 20 7303 8347



Henry Pearson Assistant Director +44 (0) 20 7303 2596





Manage +44 (0) 20 7303 6266 apennev@deloitte.co.uk



Senior Associate +44 (0) 20 7007 8062 alsantis@deloitte.co.uk

Jon Petty Assistant Director +44 (0) 161 455 6186





Alexis Santis



Magda Tylus stant Manager +44(0)2070079318 mtvlus@deloitte.co.uk









Sabina Kerr Manager



Assistant Manager +44(0)2070077009 grodd@deloitte.co.uk













oitte.co.ul

Lili Jones Manager +44 (0) 20 7007 2365





Lucy Fall tant Manager +44 (0) 20 7007 2472

lfall@deloitte.co.uk



Dave Grassby

Assistant Director

+44 (0) 161 455 6309

deloitte.co.uk



Alex Skeaping



© Deloitte Alternative Capital Solutions



+44(0)2070071224 sawhite@deloitte.co.uk





Assistant Director +44 (0) 20 7303 2467

Michael Keetley

Charlie Millar

Assistant Manage

+44(0)2070077625

+44 (0) 131 535 0384





Phil McManus Manage





Alex Penney







Tom Birkett Assistant Directo +44 (0) 20 7007 9758 thirkett





44 (0) 161 455 8491

deloitte.co.uk



Anil Gupta +44 (0) 113 292 1174 eloitte co uk

Louise Harvey

Assistant Director

+44 (0) 20 7303 3476

rola

+44 (0) 20 7007 7731

Roger Lamont

Carl Sharmar













Andrew Cruickshank +44 (0) 20 7007 0522 te co uk

Deloitte Debt and Capital Advisory credentials

Our UK team has completed over 60 transactions in the last 24 months

CFC Capital Limited Staple	Ullink Refinancing	A-Plan Refinancing	CVL Staple	Euromoney Institutional Investors Acquisition Financing	BCA Refinancing	Zenith Staple	Intelliflo Refinancing
Underwriting	Ullink	a-plan Bricing insurer rang	CVL	Euromoney Institutional Investor plc	BCA	Zenith	Intelliflo
April 2017	April 2017	April 2017	February 2017	February 2017	February 2017	January 2017	January 2017
Undisclosed	Undisclosed	Undisclosed	Undisclosed	\$201m + £162m	£500m	Undisclosed	£24.5m
Champ Ventures	FL Partners	Global Garden Products	Chase Templeton	Cogital Group	Five Arrows	Bridgepoint	Renewi
Growth Finance	Acquisition Financing	Refinancing	Acquisition financing	Acquisition Financing	Dividend Recap	Acquisition Financing	Acquisition Finance
	Potensis	GLOBAL GARDEN PRODUCTS	chasetempleton	Cooital	Kisimal	Inspiring Learning	rejewi
January 2017	January 2017	November 2016	November 2016	October 2016	October 2016	October 2016	September 2016
€20m	£15m	€80m	Undisclosed	NOK 3,675m	£115m	Undisclosed	€600m
P&I	Ullink	Trace One	Waterland Private Equity	Agilitas Private Equity	Apex Fund Services	Baxters Food Group	Domino's Pizza Group
Staple financing	Refinancing	Acquisition financing	Amendment & Restatement	Acquisition financing	Refinancing	Refinancing	Refinancing
P &	Ullink	TRACEONE drive consumer trust	FAGRON	exemplar	APEX	Baxters	
September 2016	August 2016	August 2016	July 2016	July 2016	July 2016	July 2016	July 2016
Undisclosed	Undisclosed	Undisclosed	€600m	Undisclosed	\$40m	\$115m + £48m	£175m
HgCapital	Working Links	Augusta Ventures	Cape	Livingbridge	Alternative Networks	HgCapital	Adey
Refinancing	Refinancing	Growth Capital	Amend & Extend	Acquisition financing	Amend & Extend	Refinancing	Staple Financing
THE FOUNDRY <mark>-</mark>	Changing lives Creating futures working links	AUGUSTA	cape	SOUTHERN COMMUNICATIONS Connectivity for the future	alternative	Allocate A	
June 2016	June 2016	June 2016	June 2016	June 2016	June 2016	June 2016	May 2016
\$32m	Undisclosed	£30m	£300m	£36m	£40m	£75m	£70m
IWG	HgCapital	CBPE	St. Austell Brewery	HgCapital	Speed Medical	HgCapital	HgCapital
Amend & Extend	Refinancing	Refinancing	Amend & Extend	Acquisition financing	Refinancing	Acquisition financing	Refinancing
	ZITCOM	xafinity	STAUSTELL	Citation	Speedmedical	SOVOS Compliance	THE FOUNDRY <mark>.</mark>
May 2016	May 2016	March 2016	March 2016	February 2016	February 2016	January 2016	December 2015
£550m	DKK300m	£86m	£45m	£85m	£22m	\$270m	£47m
Mears	North Edge	HgCapital	HgCapital	Findel	Impellam Group	Vitruvian	HgCapital
Amend & Extend	Acquisition financing	Refinancing	Refinancing	Refinancing & Securitisation	RCF / Acquisition financing	Refinancing	Refinancing
MEARS	TKC	P 8	sequel	FINDEL PLC	IMPELLAM GROUP.	Unicom	JLA
December 2015	December 2015	December 2015	November 2015	November 2015	November 2015	October 2015	October 2015
£140m	£9m	€365m	£41m	£120m + £145m	£250m	Undisclosed	Undisclosed

Austria

Global Deloitte Debt and Capital Advisory One of the most successful Debt and Capital Advisory teams

Brazil

Global senior team

Co-heads

EMEA



Fenton Burgin 03 3986 fburgin@deloitte.co.uk

Americas



Andrew Luetchford +1 41 6601 5277 aluetchford@deloitte.ca

Asia Pacific



Richmond Ang +65 6216 3303 rang@deloitte.com



Ben Trask +43 15 3700 2950 bentrask@deloitte.at

Czech Republic





Belgium



France





Axel Rink 49 (69) 75695 6443

Carlos Rebelatto

crebelatto@deloitte.com

Netherlands



Alexander Olgers Andreas Enger +47 23 279 5 aolgers@deloitte.nl aenger@deloitte.no

Switzerland



John Feigl +41 582 796 633 jfeigl@deloitte.ch



UAE









Fenton Burgin +44 (0) 20 7303 3986 fburgin@deloitte.co.uk



Israel

China



Ioseph Bismuth 972 3 608 555 ibismuth@deloitte.co.il

Portugal



Jose Gabriel Chimeno jchimeno@deloitte.pt

USA



1 70 4333 0





Chile



robolsen@deloitte.ca jaretamal@deloitte.com

Ireland

Michael Flynn +353 1417 25 miflvnn@deloitte.ie

Poland



Michal Lubieniecki +48 22 5110 010 mlubieniecki@deloittece.con







Australia





Andrea Giovanelli

agiovanelli@deloitte.i

+39 335 1406765

Singapore

Richmond Ang

rang@deloitte.com

+65 6216 3303

Italy





Haruhiko Yoshie

+81 80 443 51 383

South Africa

Fredre Meiring

fmeiring@deloitte.co.za

+27 1 1209 672

haruhiko.yoshie@tohmatsu.co.jp

+33 1 4088 2885 omagnin@deloitte.fr

Mexico

Jorge Schaar

Spain

Jordi Llido

34 932 533 702

jllido@deloitte.es

52 55 5080 6392

jschaar@deloittemx.com

Olivier Magnin

vvsingh@deloitte.com Norway

Vishal Singh

+91 22 6185 5203

India

Canada













Deloitte Debt and Capital Advisory credentials

Selected Global transactions

HgCapital Acquisition Financing	Foreman Capital / Standard Investment Acquisition Financing	Monjasa A/S Refinancing	Habock Aviation Group Build up financing	EUROFIMA Financial Advisor	Koncenton Mortgage Finance	Sovereign Capital Debt Advisory	Koncenton Mortgage Finance
MITRATECH	Standard Investment	MºNJASA	habock	EUROFIMR'	KONCENT®N	SOVEREIGN CAPITAL	KONCENT
April 2017 \$315m	March 2017 Undisclosed	March 2017 \$67.5m	March 2017 €25m	March 2017 Undisclosed	March 2017 €25m	February 2017 €26m	February 2017 €50m
USA	Denmark	Denmark	Spain	Switzerland	Denmark	Ireland	Denmark
ATP Recapitalisation	Acta Marine Capex Financing	TUHF Limited Pvte Placement Bond	LionHorn Pte Ltd Acquisition Financing	Northern Irish Home Builder Debt Raising	Oceanwide Refinancing	Royal Boom Refinancing	Project Roma Refinancing
atp=	P Acta Marine	TUHF	M	Undisclosed		Boomuitgevers [™] 175 ^{°°°}	Project Roma
January 2017 Undisclosed	January 2017 Undisclosed	January 2017 ZAR280m	December 2016 Undisclosed	December 2016 €6m	December 2016 Undisclosed	December 2016 Undisclosed	December 2016 Undisclosed
Denmark	Netherlands	South Africa	Singapore/Malaysia	Ireland	Netherlands	Netherlands	USA
Project Homeland II Growth Financing	Project Grey Financing	WinSystems Limited Acquisition Finance	Every Angle EIB Financing	Refresh Financial Debt financing	University College Zealand Refinancing	Real Estate Debt Raising	Koncenton Acquisition Finance
Project Homeland II	Project Grey	Winsystems	🗣 Every Angle		University College	Real Estate	KONCENT®N
December 2016 Undisclosed	December 2016 Undisclosed	December 2016 Undisclosed	November 2016 €7.5m	November 2016 CAD \$75m	November 2016 €32m	November 2016 €6.3m	November 2016 €60m
USA	USA	USA/UK	Netherlands	Canada	Denmark	Ireland	Denmark
Hotel Industry Debt Raising	Naviair Recapitalisation	Pension Fund Recapitalisation	CTR A/S Construction Finance	Bain Capital Credit Debt Advisory	Fund Manager Debt Raising	BOG-ART Additional financing	Property Developer Capital Raise
Hotel Industry	NAVIAIR	Pension Fund	CTR - Centralkommunernes Transmissionssetskab I/5	BainCapital	Fund Manager	BDGART defining excellence	lrish Property Developer / Hotelier
November 2016 €39.2m	November 2016 €15m	November 2016 €80m	October 2016 €400m	September 2016 Undisclosed	September 2016 €7.6m	August 2016 €10m	August 2016 €87m
Ireland	Denmark	Denmark	Denmark	Ireland	Ireland	Romania	Ireland
District M. Inc Refinancing	Furlani's Food Corporation Buy-Side/Capital Raise	Hg Capital Acquisition Financing	Benchmark Hospitality Acquisition Financing	Berlin Acoustics Group Refinancing & Debt Advisory	Hans Anders Refinancing	Karle Homes Pvt Ltd Mezzanine Debt	Desch Refinancing
	FURLANI		BENCHMARK HOSPITALITY INTERNITIONAL	BERLIN ACOUSTICS GROUP Lifestyle Performance Audio	D HANS ANDERS	KARLE GROUF	DESCH
August 2016 CAD\$30m	August 2016 Undisclosed	July 2016 \$120m	July 2016 Undisclosed	July 2016 Undisclosed	July 2016 Undisclosed	July 2016 \$60m	July 2016 Undisclosed
Canada	Canada	USA	Ireland	Germany	Netherlands	India	Netherlands

Notes

Notes

Notes

Important Notice in relation to page 20-21

Disclaimer

This material has been prepared by the Private Fund Group of the International Wealth Management division of Credit Suisse ("Credit Suisse"). It is not investment research or a research recommendation for regulatory purposes as it does not constitute substantive research or analysis. This material is provided for informational and illustrative purposes and is intended for your use only. It does not constitute an invitation or offer to the public to subscribe for or purchase any of the products or services mentioned. The information contained in this document has been provided as a general market commentary only and does not constitute any form of regulated financial advice, legal, tax or other regulated financial service. It is intended only to provide observations and views of the said individual Credit Suisse personnel (to the exclusion of any other Credit Suisse personnel or the proprietary positions of Credit Suisse) as of the date of writing without regard to the date on which the reader may receive or access the information and opinions presented in this material have been obtained or derived from external sources believed by Credit Suisse to be reliable, but Credit Suisse makes no representation as to their accuracy or completeness. Credit Suisse accepts no liability for losses that might arise from making use of the information.

This material is not directed at, or intended for distribution to or use by, any person or entity who is a citizen or resident of or located in any jurisdiction where such distribution, publication, availability or use would be contrary to applicable law or regulation or which would subject Credit Suisse and/or its subsidiaries or affiliates to any registration or licensing requirement within such jurisdiction. Materials have been furnished to the recipient solely for inclusion in the Deloitte Alternative Lender Deal Tracker by the Private Fund Group of the International Wealth Management division of Credit Suisse.

Deloitte.

Deloitte refers to one or more of Deloitte Touche Tohmatsu Limited ("DTTL"), a UK private company limited by guarantee, and its network of member firms, each of which is a legally separate and independent entity. Please see www.deloitte.co.uk/about for a detailed description of the legal structure of DTTL and its member firms.

Deloitte LLP is the United Kingdom member firm of DTTL.

This publication has been written in general terms and therefore cannot be relied on to cover specific situations; application of the principles set out will depend upon the particular circumstances involved and we recommend that you obtain professional advice before acting or refraining from acting on any of the contents of this publication. Deloitte LLP would be pleased to advise readers on how to apply the principles set out in this publication to their specific circumstances. Deloitte LLP accepts no duty of care or liability for any loss occasioned to any person acting or refraining from action as a result of any material in this publication.

© 2017 Deloitte LLP. All rights reserved.

Deloitte LLP is a limited liability partnership registered in England and Wales with registered number OC303675 and its registered office at 2 New Street Square, London EC4A 3BZ, United Kingdom. Tel: +44 (0) 20 7936 3000 Fax: +44 (0) 20 7583 1198.

Designed and produced by The Creative Studio at Deloitte, London. J12035