Deloitte.



Business Services Quarterly update

Q1 2019

Deloitte Corporate Finance LLC | www.investmentbanking.deloitte.com

Deloitte Corporate Finance LLC (DCF) US Business Services leadership



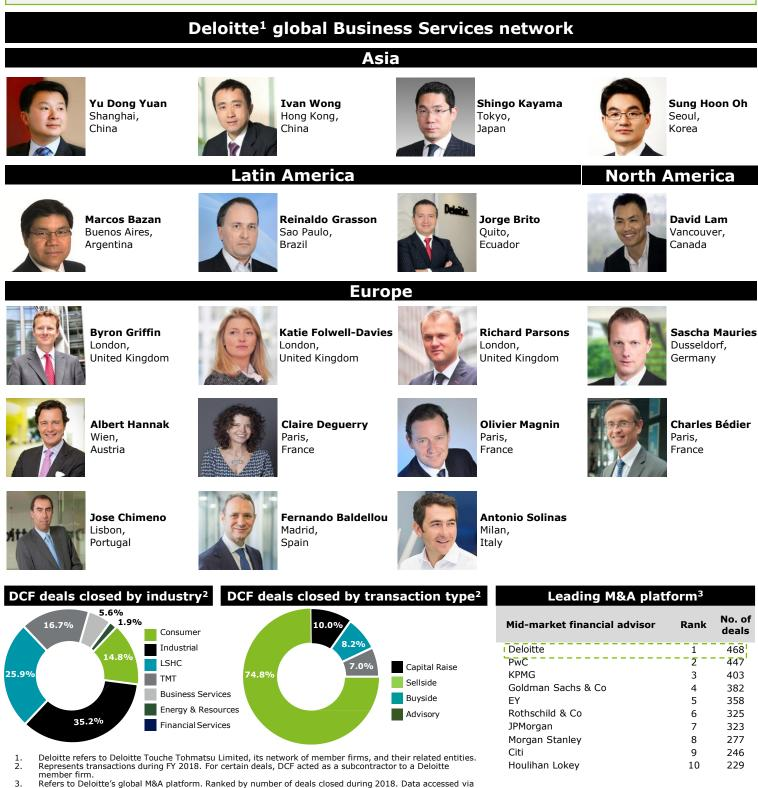
Phil Colaco Chief Executive Officer Charlotte, NC philcolaco@deloitte.com



James Miller Managing Director Head of Business Services Charlotte, NC jamesmiller5@deloitte.com



Chris Parides Senior Vice President Charlotte, NC cparides@deloitte.com



Deloitte

MergerMarket. Accessed January 20, 2019.

Refers to Deloitte's global M&A platform. Ranked by number of deals closed during 2018. Data accessed via

Business Services M&A sector coverage

Table of contents



In this update:

- Business Services trends
- Economic outlook
- Industry analysis
- Select M&A transactions

Who we are:

Deloitte Corporate Finance LLC is a leading global middle market M&A adviser. The firm's professionals have extensive knowledge in the Business Services space and use their experience to help clients maximize value.

Contacts:

Phil Colaco CEO philcolaco@deloitte.com +1 704 333 0533

James Miller Managing Director jamesmiller5@deloitte.com +1 704 731 8230

Chris Parides Senior Vice President cparides@deloitte.com +1 704 697 5972

SLEGAL UPPORT The Power of Commitment' U.S. Legal Support, Inc. has been recapitalized The undersigned acted as exclusive financial advisor to U.S. Legal Support, Inc. **Deloitte.** Deloitte Corporate Finance LLC Orion ICS LLC a portfolio company of **Centre Partners Management, LLC** has completed a recapitalization with CAPITAL & L2 Capital, Partners L.P. Lakewood Capital, LLC The undersigned acted as exclusive financial advisor to Orion ICS, LLC

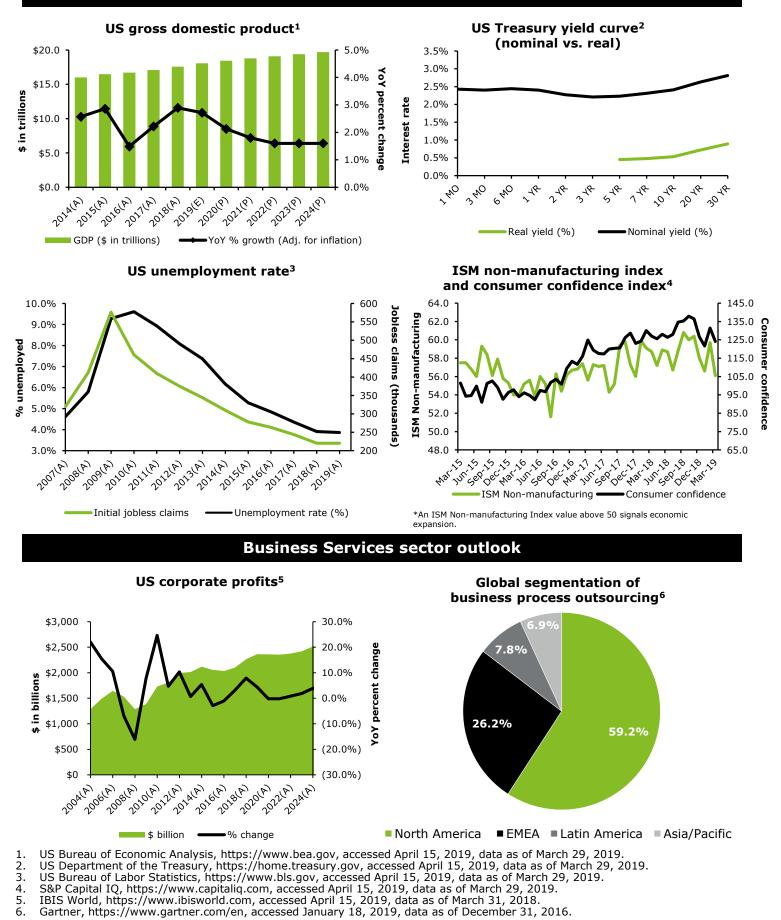
Deloitte. Deloitte Corporate Finance LLC

Deloitte

Demonstrated transaction experience

- Founded in 1996 and headquartered in Houston, Texas, U.S. Legal Support, Inc. (U.S. Legal or the Company) is one of the largest providers of litigation support services in the United States.
- DCF ran a highly-competitive marketing process, yielding numerous indications of interest and letters of intent at attractive valuations from potential acquirors. DCF assisted U.S. Legal's shareholders with selecting the financial partner that would be able to add significant value both financially and operationally, while preserving core values of the business.
- Orion ICS LLC (Orion or the Company) is a recruitment process outsourcing (RPO), military recruitment, and skilled professional talent services company providing solutions to U.S. businesses, including many Fortune 100 companies.
- DCF advised Orion through its negotiations with L2 Capital and Lakewood Capital to form a mutually beneficial partnership that the Company can leverage for its next phase of growth.

Macroeconomic outlook

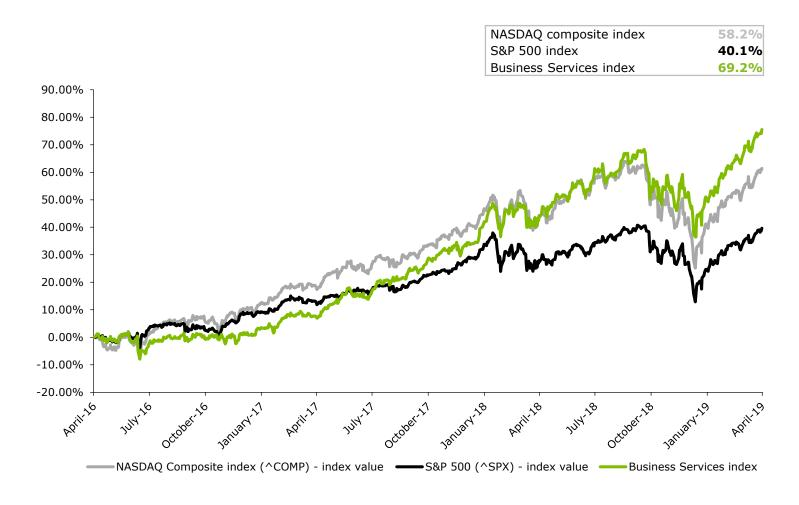


Deloitte.

Business Services sector breakdown and trading statistics¹

							Last twelve	months	NTM
Sector	Number of companies	% of 52 week high	Median revenue CAGR (3 Yr)	Median LTM EBITDA	Median EBITDA margin	Median enterprise value (\$)	EV/ Revenue	EV/ EBITDA	EV/ EBITDA
(\$ in millions)									
Advertising and Marketing	7	85.9 %	4.2 %	\$1,792.1	13.6 %	\$12,974.8	1.1 x	8.5 x	8.0 x
Business Process Outsourcing	11	89.8	8.1	450.0	17.0	7,753.9	2.4	13.4	11.5
Consulting	10	91.0	6.7	107.0	10.8	1,456.3	1.4	12.2	11.7
Education & Training	11	82.6	1.0	71.6	17.1	1,005.5	1.8	11.5	8.8
Staffing and Human Resources	14	80.1	7.8	201.5	4.6	2,532.2	0.4	9.7	8.4
Transaction Processing	14	98.0	10.1	967.5	29.3	12,468.9	6.2	19.0	15.2
Comparable Public Companies	67	88.8 %	7.2 %	\$371.7	12.6 %	\$4,591.2	1.4 x	12.4 x	11.2 x

Public comparables three-year stock market performance²



S&P Capital IQ, https://www.capitaliq.com, accessed April 14, 2019, data as of April 14, 2019. S&P Capital IQ, https://www.capitaliq.com, accessed April 14, 2019, data as of April 14, 2019. 1.

2.

Deloitte. Advertising and Marketing Sector update | Q1 2019



Advertising and Marketing trend

Increased popularity of streaming services drives growth in the audio advertising sector¹

In recent years, heightened consumer demand for alternatives to traditional TV and radio has contributed to the unprecedented growth of subscription music and video streaming platforms. Advertising agencies are increasingly capitalizing on the widespread adoption of streaming services by developing and launching audio ad campaigns that aim to ingratiate their clients' products with intent listeners. Audio advertisers have also been able to enhance their ability to target specific groups of users based on age, gender and listening or watching preferences by leveraging subscriber data collected by these streaming platforms.





Transaction in focus²

April 14, 2019 – French ad holding company Publicis Groupe S.A. (Publicis) announced it would pay about \$4.4 billion for marketing services company, Epsilon Data Management (Epsilon), to give it a leg up in digital marketing and to assist clients in tailoring advertising to specific consumers. Many major ad holding companies have grappled with whether to own data or to insource the data from providers. Publicis intends to leverage Epsilon's collection of consumer data frm loyalty programs and email campaigns to help it shift away from traditional TV commercials and billboards, where sales are falling as consumer product companies increasingly spend more on digital advertising.

Close date	Target/acquiror	Target business description	Enterprise value (EV)	EV/ Revenue	EV/ EBITDA
Pending	Epsilon Data Management, LLC Publicis Groupe Holdings B.V.; MMS USA	Provides marketing solutions that integrate data, creativity, and technologies for advertisers.	\$4,400.0	2.3 x	8.2
Pending	Dynamic Yield Ltd. McDonald's Corporation	Develops a machine learning engine that enables marketers to increase revenue through personalization, recommendations, and automatic optimization across web, mobile, and email.	300.0	N/A	N/A
December-18	Digital Evolution Group Dentsu Inc.	Offers email marketing, social media marketing, data management, web content management, portals and collaboration, customer relationship management, and demand generation.	150.0	3.3	N/A
December-18	495 Communications, LLC Lighthouse Digital Inc.	Provides cross-platforms advertising and content marketing services.	15.0	1.0	7.9
December-18	MightyHive, Inc. S4 Capital plc	Provides online advertising and marketing services.	150.0	3.7	13.5
October-18	Navience Healthcare Solutions LLC Huntsworth plc	Operates as a payer advisory and marketing agency that offers market research and analytics services.	70.0	10.9	18.4

Select Advertising and Marketing M&A transactions³

1. Emma Mulcahy, "From podcast advertising to radio sponsorship, 2019 audio marketing trends,"

https://www.thedrum.com/news/2019/03/29/podcast-advertising-radio-sponsorship-2019-audio-marketing-trends, accessed April 17, 2019.

2. Megan Graham, "Publicis announces \$4.4 billion deal to acquire data marketing company Epsilon,"

https://www.cnbc.com/2019/04/14/publicis-to-buy-epsilon-for-4point4-billion.html, accessed April 17, 2019.

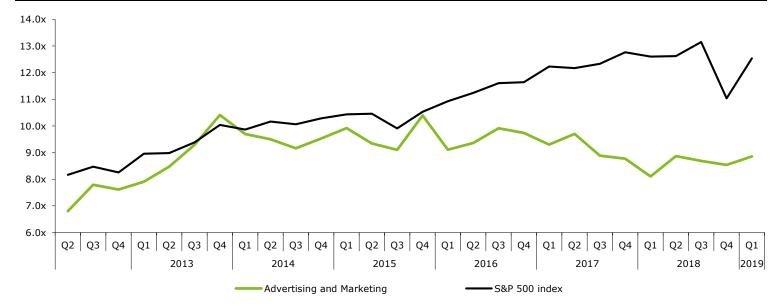
3. S&P Capital IQ, https://www.capitaliq.com, accessed April 15, 2019. Data as of April 15, 2019.



Advertising and Marketing public comparables¹

							11	M	NTM
	% of 52	LTM	Revenue	LTM	EBITDA	Enterprise	EV/	EV/	EV/
Company (ticker)	Week high	revenue	CAGR (3 Yr)	EBITDA	margin	value	Revenue	EBITDA	EBITDA
(\$ in Millions)									
Cello Health plc (AIM:CLL)	92.9 %	\$211.0	1.8 %	\$15.5	7.3 %	\$172.1	0.8 x	11.1 x	8.7 x
Cheil Worldwide Inc. (KOSE:A030000)	99.6	3,124.1	7.4	196.1	6.3	1,882.9	0.6	9.6	8.9
Dentsu Inc. (TSE:4324)	79.4	9,283.3	2.6	1,558.2	16.8	13,115.2	1.4	8.4	8.0
Hakuhodo DY Holdings Inc (TSE:2433)	91.5	13,042.6	6.7	695.4	5.3	6,185.5	0.5	8.9	9.6
Huntsworth plc (LSE:HNT)	64.2	286.7	10.1	47.9	16.7	542.5	1.9	11.3	9.0
Omnicom Group Inc. (NYSE:OMC)	95.0	15,129.5	(0.1)	2,341.4	15.5	22,118.2	1.5	9.4	9.1
Publicis Groupe S.A. (ENXTPA:PUB)	83.5	10,269.1	(2.2)	1,989.9	19.4	15,668.6	1.5	7.9	6.4
The Interpublic Group of Companies, Inc. (NYSE: IPG)	92.2	8,262.4	2.5	1,308.2	15.8	13,930.1	1.7	10.6	9.4
WPP plc (LSE:WPP)	71.1	19,885.5	8.4	2,346.0	11.8	22,067.9	1.1	9.4	7.5
Median	91.5 %	\$9,283.3	2.6 %	\$1,308.2	15.5 %	\$13,115.2	1.4 x	9.4 x	8.9 x
Mean	85.5 %		4.1 %		12.8 %		1.2 x	9.6 x	8.5 x

Advertising and Marketing historical EV/EBITDA multiples²



Return to table of contents

- S&P Capital IQ, https://www.capitaliq.com, accessed April 14, 2019, data as of April 14, 2019. S&P Capital IQ, https://www.capitaliq.com, accessed April 14, 2019, data as of April 14, 2019. 1.
- 2.



Deloitte. Business Process Outsourcing Sector update | Q1 2019



Business Process Outsourcing

Business Process Outsourcing trend

Business process outsourcing prevails on the backdrop of industry headwinds¹

The global proliferation of innovative technologies such as social media, cloud computing, artificial intelligence, and automation is expected to continue driving steady growth in the business process outsourcing (BPO) sector regardless of political, commercial, and social trends. Increased corporate transparency in the industry and heightened protectionist political sentiments in western economies have not substantially impacted the growth and success of BPO firms in established and emerging markets that have focused their business development initiatives on technological training and integration. Increased pressure on BPO companies to offer a more comprehensive and cost-effective suite of services has driven healthy competition as customers seek to capture incremental value from labor and digital arbitrage propositions.





Transaction in focus²

February 21, 2019 – Genstar Capital (Genstar), a private equity firm focused on targeted segments of the software, industrial technology, healthcare, and financial services industries, announced that its portfolio company, Drilling Info Holdings, Inc. (Drillinginfo), has closed on the acquisition of Cortex Business Solutions Inc. (Cortex), its fifth add-on acquisition since Genstar invested in Drillinginfo in July 2018. The acquisition of Cortex, a network-as-a-service company that enables automation of accounts payable and receivable processes for the oil and gas industry, comes five months after the acquisition Oildex, one of the largest oil & gas business automation software firms in North America, transforming the way the industry connects, collaborates, and automates data exchanges in energy.

(\$ in millions)			Enterprise		
Close date	Target/Acquiror	Target business description	value (EV)	EV/ Revenue	EV/ EBITDA
Pending	Cortex Business Solutions Inc. TransZap P2P Canada, Inc.	Supplies e-commerce products and services in Canada and the United States.	\$30.3	3.3 x	21.4 x
December-18	Communisis plc Output Services Group, Inc.	Provides integrated business services in the United Kingdom and internationally.	225.0	0.4	6.8
October-18	Convergys Corporation Concentrix Corporation	Provides customer management services to communications and media, technology, financial services, retail, healthcare, government, travel and hospitality, and other vertical markets worldwide.	2,544.7	0.9	7.4
October-18	CSRA Inc. General Dynamics Corporation	Delivers a range of information technology solutions and professional services to government customers to modernize legacy systems, protect networks and assets, and enhance the mission-critical functions for war fighters.	9,871.1	1.9	11.7

Select Business Process Outsourcing M&A transactions³

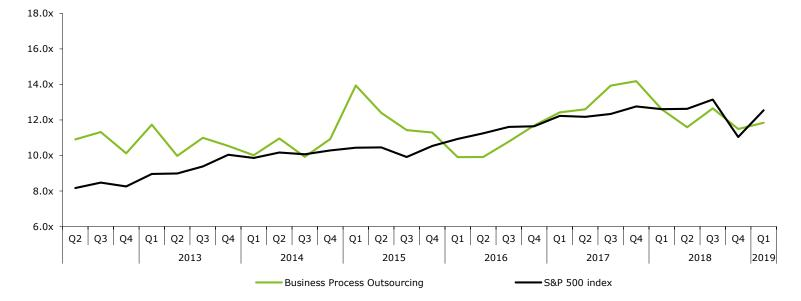
- 1. Octopus Tech, "Business Process Outsourcing: What to expect in 2019," https://www.theoctopustech.com/business-processoutsourcing-what-to-expect-in-2019, accessed April 17, 2019.
- Genstar Capital, "Drillinginfo Completes Cortex Acquisition, Fifth under Genstar Ownership," https://www.prnewswire.com/news-releases/drillinginfo-completes-cortex-acquisition-fifth-under-genstar-ownership-300799340.html, accessed April 18, 2019.
 S&P Capital IQ, https://www.capitalig.com, accessed April 15, 2019. Data as of April 15, 2019.



Business Process Outsourcing public comparables¹

								ГМ	NTM
Company (ticker)	% of 52 Week high	LTM revenue	Revenue CAGR (3 Yr)	LTM EBITDA	EBITDA margin	Enterprise value	EV/ Revenue	EV/ EBITDA	EV/ EBITDA
(\$ in Millions)	Week nigh	Tevenue	CAGR (3 11)	EBITDA	marym	value	Kevenue	EBITDA	EBITDA
Cognizant Technology Solutions Corporation (NasdaqGS:CTSH)	89.1 %	\$16,125.0	9.1 %	\$3,320.0	20.6 %	\$38,958.1	2.4 x	11.7 x	10.4 x
Computershare Limited (ASX:CPU)	84.1	2,301.1	5.7	619.3	26.9	8,301.8	3.6	13.4	11.3
DXC Technology Company (NYSE:DXC)	61.5	23,880.0	49.1	5,507.0	23.1	2,281.1	0.1	0.4	N/A
ExlService Holdings, Inc. (NasdaqGS:EXLS)	89.9	883.1	12.0	118.3	13.4	2,074.1	2.3	17.5	12.3
Genpact Limited (NYSE:G)	99.6	3,000.8	6.8	450.0	15.0	7,759.6	2.6	17.2	13.3
Sykes Enterprises, Incorporated (NasdaqGS:SYKE)	87.9	1,625.7	8.1	165.8	10.2	1,151.3	0.7	6.9	6.2
SYNNEX Corporation (NYSE:SNX)	92.1	20,809.9	16.2	943.3	4.5	8,806.7	0.4	9.3	8.1
Tata Consultancy Services Limited (NSEI:TCS)	88.5	21,139.2	10.5	5,697.5	27.0	107,389.8	5.1	18.8	17.0
TTEC Holdings, Inc. (NasdaqGS:TTEC)	94.3	1,509.2	5.5	168.8	11.2	1,847.3	1.2	10.9	9.0
Wipro Limited (BSE:507685)	95.5	8,239.5	4.8	1,500.5	18.2	20,990.5	2.5	14.0	11.7
WNS (Holdings) Limited (NYSE:WNS)	99.7	801.3	13.2	136.3	17.0	2,661.8	3.3	19.5	15.4
Median	89.9 %	\$3,000.8	9.1 %	\$619.3	17.0 %	\$7,759.6	2.4 x	13.4 x	11.5 x
Mean	89.3 %		12.8 %		17.0 %		2.2 x	12.7 x	11.5 x

Business Process Outsourcing historical EV/EBITDA multiples²



Return to table of contents

- S&P Capital IQ, https://www.capitaliq.com, accessed April 14, 2019, data as of April 14, 2019. S&P Capital IQ, https://www.capitaliq.com, accessed April 14, 2019, data as of April 14, 2019. 1.
- 2.



Deloitte. Consulting Sector update | Q1 2019



Consulting

Consulting trend



Consultancies compelled to look inwards to improve internal efficiencies¹

Similar to other professional services businesses, consultancies remain highly vulnerable to change, and face a multitude of risks that need to be mitigated in order to stay successful in the competitive market. The heightened complexity of clients' demands, an industry-wide shift to a freelancing employment model, and time-intensive internal reporting procedures can pose significant threats to consultancies. Industry operators remain optimistic that the adoption of automation technologies will enable consultancies to retain top talent and stay ahead of the aforementioned trends.

Transaction in focus²

January 7, 2019 - IT and consulting services provider, DXC Technology Co. DXC), announced it would buy software development company, Luxoft Holding Inc. (Luxoft), for about \$2 billion to expand its digital offerings to the financial and automotive sectors. The acquisition will expand DXC's digital offerings portfolio, broaden its presence in high-growth verticals, enhance access to engineering talent globally and strengthen DXC's digital value proposition overall. The combined company is expected to benefit from Luxoft's differentiated solutions, platforms, delivery model and IP, as well as industry-leading partnerships that complement DXC's own. Revenue synergies are expected to come from cross-selling Luxoft offerings across the DXC portfolio, while bringing DXC's expertise in IT modernization and digital integration to Luxoft clients.

(\$ in millions)			Enterprise		
Close date	Target/ acquiror	Target business description	value (EV)	EV/ Revenue	EV/ EBITDA
Pending	Luxoft Holding, Inc. DXC Technology Company	Provides software development services and IT solutions to multinational corporations.	\$1,964.8	2.2 x	20.6
Pending	Project Management Partners Pty Ltd OUTSOURCING Inc.	Offers advice and support to organizations to run projects and programs.	29.6	0.5	N/A
January-19	Imperva, Inc. Thoma Bravo, LLC	Engages in the development, market, sale, and support of cyber security solutions that protect business critical data and applications in the cloud or on premises worldwide.	1,814.7	5.2	N/A
December-18	Enaxis Consulting LP Accenture plc	Offers management consulting services to oil and gas and airline industry.	N/A	N/A	N/A
September-18	FusionStorm, Inc. Computacenter plc	Provides information technology (IT) consulting, technology solutions, and cloud/managed services to enterprises.	90.0	0.2	N/A
August-18	Thoreau Holdco, LLC and Navigant Consulting Ankura Consulting Group, LLC	Provides professional and advisory services to clients primarily in the financial services sector.	470.0	1.5	11.9

Select Consulting M&A transactions³

- 1. Consultancy.uk, "Trends impacting the internal operations of consulting firms," https://www.consultancy.uk/news/20429/trendsimpacting-the-internal-operations-of-consulting-firms, accessed April 18, 2019.
- Luxoft, "DXC Technology to Acquire Leading Digital Innovator Luxoft," https://www.luxoft.com/pr/dxc-technology-to-acquireleading-digital-innovator-luxoft, accessed April 22, 2019.
- 3. S&P Capital IQ, https://www.capitaliq.com, accessed April 15, 2019. Data as of April 15, 2019.



Consulting public comparables¹

							LI	м	NTM
	% of 52	LTM	Revenue	LTM	EBITDA	Enterprise	EV/	EV/	EV/
Company (ticker)	Week high	revenue	CAGR (3 Yr)	EBITDA	margin	value	Revenue	EBITDA	EBITDA
(\$ in Millions)									
Accenture plc (NYSE:ACN)	99.6 %	\$40,839.6	8.9 %	\$6,676.2	16.3 %	\$109,890.0	2.7 x	16.5 x	14.7 x
Booz Allen Hamilton Holding Corporation (NYSE:BAH)	99.7	6,559.3	7.2	666.5	10.2	9,767.0	1.5	14.7	14.0
CBIZ, Inc. (NYSE:CBZ)	84.4	922.0	7.1	116.2	12.6	1,263.7	1.4	10.9	10.5
CRA International, Inc. (NasdaqGS:CRAI)	89.7	417.6	11.2	38.6	9.3	386.1	0.9	10.0	N/A
Exponent, Inc. (NasdaqGS:EXPO)	96.5	354.6	6.2	97.7	27.6	2,693.9	7.6	27.6	26.3
FTI Consulting, Inc. (NYSE:FCN)	96.6	2,027.9	4.5	260.9	12.9	2,870.4	1.4	11.0	11.0
Huron Consulting Group Inc. (NasdaqGS:HURN)	83.4	795.1	4.4	91.5	11.5	1,294.8	1.6	14.1	12.8
ICF International, Inc. (NasdaqGS:ICFI)	92.4	1,338.0	5.7	120.7	9.0	1,617.9	1.2	13.4	11.7
Navigant Consulting, Inc. (NYSE:NCI)	74.5	672.7	(6.9)	57.1	8.5	593.9	0.9	10.4	8.1
Resources Connection, Inc. (NasdaqGS:RECN)	82.3	730.6	7.1	67.8	9.3	524.0	0.7	7.7	8.8
Median	91.0 %	\$858.6	6.7 %	\$107.0	10.8 %	\$1,456.3	1.4 x	12.2 x	11.7 x
Mean	89.9 %		5.5 %		12.7 %		2.0 x	13.6 x	13.1 x

Consulting historical EV/EBITDA multiples²



Return to table of contents

- S&P Capital IQ, https://www.capitaliq.com, accessed April 14, 2019, data as of April 14, 2019. S&P Capital IQ, https://www.capitaliq.com, accessed April 14, 2019, data as of April 14, 2019. 1.
- 2.



Deloitte. Education and Training Sector update | Q1 2019



Education & Training

Education & Training trend

Fleet managers leverage eLearning service providers to streamline orientation and training for truck drivers¹

On the backdrop of one of the most severe driver shortages in American history, fleet management companies are increasingly seeking new technology platforms to flatten the learning curve and get drivers on the road on an accelerated timeline. Through some of these platforms, for-hire carriers are able to assign coursework and training modules to new drivers to complete before orientation. An additional benefit of the trend of digital transformation in the truck driver training space is the ability for carriers to gather crucial feedback from drivers and improve training results.



March 20, 2019 - Career Education Corporation (Career Education), a publicly traded forprofit college company that has shrunk significantly from its 2010 peak enrollment of more than 100,000 and 100 campuses, has announced the purchase of Trident University International (Trident), a fully online for-profit institution with about 4,000 students. Career Education is paying between \$35 million and \$44 million for Trident, which was purchased from the Touro University System for \$190 million in 2007. Career Education says it plans to merge Trident with its American InterContinental University (American InterContinental) institution. American InterContinental and Colorado Technical University are Career Education's two remaining institutions.

(\$ in millions)					
Close date	Target/acquiror	Target business description	Enterprise value (EV)	EV/ Revenue	EV/ EBITDA
Pending	Trident University International American InterContinental University, Inc.	Comprises a university offering online undergraduate, master's, and doctoral programs.	~ \$37.0	0.8 x	4.1 x
Pending	Childrens Services Education Pty Ltd Australian Apex Education Pty Ltd	Provides vocational training and education services to international students.	2.2	0.5	3.6
December-18	Cambium Learning Group, Inc. Veritas Capital Fund Management, LLC	Provides educational technology solutions in the United States and internationally.	725.2	4.5	24.4
November-18	The Learning House, Inc. Wiley Education Services	Develops a cloud-based technology platform for enabling colleges and universities to create, manage, and develop online degrees and programs.	200.0	3.3	28.6
August-18	Capella Education Company Strayer Education, Inc. (nka:Strategic Education, Inc.)	Provides online postsecondary education and job-ready skills services in the United States.	797.0	1.8	11.5
April-18	CEB Talent Assessment Exponent Private Equity LLP	Engages in the development, implementation, and sale of objective assessment products and services worldwide.	400.0	4.1	10.5

Select Education and Training M&A transactions³

- 1. Aaron Huff, "Fast start: carriers use tech to compress driver orientation training," https://www.ccjdigital.com/fast-start-carriers-
- use-tech-to-compress-driver-orientation-training, accessed April 18, 2019. Doug Lederman, "Digital Learning in 'Inside Higher Ed' This Week," https://www.insidehighered.com/digital-learning/insights/2019/03/20/weeks-digital-learning-news-inside-higher-ed, accessed April 18, 2019.
- 3. S&P Capital IQ, https://www.capitaliq.com, accessed April 15, 2019. Data as of April 15, 2019.

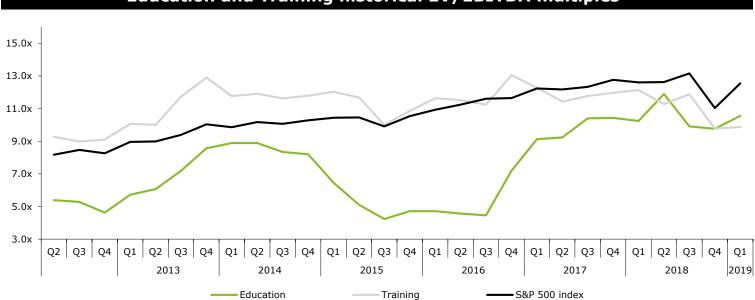


Education & Training public comparables¹

Company (ticker)	% of 52 Week high	LTM revenue	Revenue CAGR (3 Yr)	LTM EBITDA	EBITDA margin	Enterprise value	EV/ Revenue	EV/ EBITDA	NTM EV/ EBITDA
(\$ in Millions)									
Education									
American Public Education, Inc. (NasdaqGS:APEI)	72.4 %	\$297.7	(3.2) %	\$50.9	17.1 %	\$343.5	1.2 x	6.7 x	6.6 x
Career Education Corporation (NasdaqGS:CECO) (NasdaqGS:CPLA	93.1	581.3	(11.8)	106.2	18.3	1,057.8	1.8	10.0	11.7
Adtalem Global Education Inc. (NYSE:ATGE)	81.6	1,230.6	(12.9)	254.1	20.6	2,776.2	2.3	10.9	9.4
Grand Canyon Education, Inc. (NasdaqGS:LOPE)	91.3	845.5	2.8	312.2	36.9	5,545.2	6.6	17.8	17.0
Lincoln Educational Services Corporation (NasdaqGS:LINC)	96.7	263.2	(4.9)	5.0	1.9	112.3	0.4	22.4	8.0
Strategic Education, Inc. (NasdaqGS:STRA)	90.0	634.2	13.4	94.9	15.0	2,639.6	4.2	27.8	12.2
Universal Technical Institute, Inc. (NYSE:UTI)	83.3	318.9	(3.7)	(22.6)	N/A	140.7	0.4	N/A	0.0
Median	90.0 %	\$581.3	(3.7) %	\$94.9	17.7 %	\$1,057.8	1.8 x	14.3 x	9.4 x
Mean	86.9 %		(2.9) %		18.3 %		2.4 x	15.9 x	9.3 x

							L1	ГМ	NTM
	% of 52	LTM	Revenue	LTM	EBITDA	Enterprise	EV/	EV/	EV/
Company (Ticker)	Week high	revenue	CAGR (3 Yr)	EBITDA	margin	value	Revenue	EBITDA	EBITDA
(\$ in Millions)									
Training									
Franklin Covey Co. (NYSE:FC)*	97.1 %	\$219.5	2.1 %	\$12.5	5.7 %	\$426.2	1.9 x	34.1 x	19.2 _X
GP Strategies Corporation (NYSE:GPX)	53.5	515.2	1.7	26.0	5.1	310.3	0.6	11.9	7.2
John Wiley & Sons, Inc. (NYSE:JW.A)	64.6	1,786.1	1.0	305.9	17.1	3,144.1	1.8	10.3	7.4
Wilmington plc (LSE:WIL)	76.5	155.6	7.5	32.5	20.9	289.1	1.9	8.9	9.0
Median	64.6 %	\$515.2	1.7 %	\$32.5	17.1 %	\$310.3	1.8 x	10.3 x	7.4 x
Mean	64.9 %		3.4 %		14.4 %		1.4 x	10.4 x	7.9 x

* Financial information was withheld from median and mean calculations to normalize the data set.



Education and Training historical EV/EBITDA multiples³

Return to table of contents

- S&P Capital IQ, https://www.capitaliq.com, accessed April 14, 2019, data as of April 14, 2019. S&P Capital IQ, https://www.capitaliq.com, accessed April 14, 2019, data as of April 14, 2019. 1.
- 2.

Deloitte.

Deloitte. Staffing and Human Resources Sector update | Q1 2019



Staffing and Human Resources

Staffing and Human Resources trend

Reskilling is a top priority for recruiters and staffers while evaluating potential candidates¹

The rapid evolution of technology has caused many corporations and their outsourced recruiting agencies to place a stronger emphasis on a candidate's ability and eagerness to constantly train and learn new skills that may not yet exist. This focus on reskilling as a talent management strategy is already taking place, said Art Mazor, principal of Deloitte's human capital management consulting practice. "Most big companies today are focused on reskilling, and for good reason: The half-life of skills is two to five years," he said. "That has huge implications for recruiting." Job seekers will need to highlight their ability to ramp quickly with new technologies in order to compete effectively in the market.





Transaction in focus²

March 1, 2019 - Kforce Inc. (KFRC), a provider of professional staffing services and solutions, entered into a stock purchase agreement with ManTech International Corporation (ManTech), to sell Kforce Government Solutions, Inc. (KGS), its federal government solutions business, for an aggregate cash purchase price of \$115.0 million. The operating results of KFRC's federal government solutions business are expected to be reported as a discontinued operation in the quarter that this transaction closes. While this transaction does not include TraumaFX®, KFRC's federal government product business, KFRC continues to explore strategic alternatives for that business.

(\$ in millions)					
Close date	Target/acquiror	Target business description	Enterprise value (EV)	EV/ Revenue	EV/ EBITDA
Pending	DHI Group, Inc. TCS Capital Management, LLC	Provides data, insights, and employment connections through specialized services for technology professionals in the United States and internationally.	\$156.8	0.8 x	5.8 >
April-19	Kforce Government Holdings, Inc. ManTech International Corporation	Provides staffing solutions for government services.	115.0	N/A	13.0
November-18	Martin Healthcare Group HNI Healthcare, Inc.	Provides physician staffing and practice management services for hospitals.	25.0	N/A	N/A
August-18	HeadFirst Source Group N.V. Ruvercap Sourcehub Ag	Provides external professionals hiring services in the Benelux Union.	10,418.6	1.3	9.7
May-18	PeopleFluent, Inc. Learning Technologies Group plc	Provides Software-as-a-Service talent management solutions.	54.1	0.3	8.7

Select Staffing and Human Resources M&A transactions³

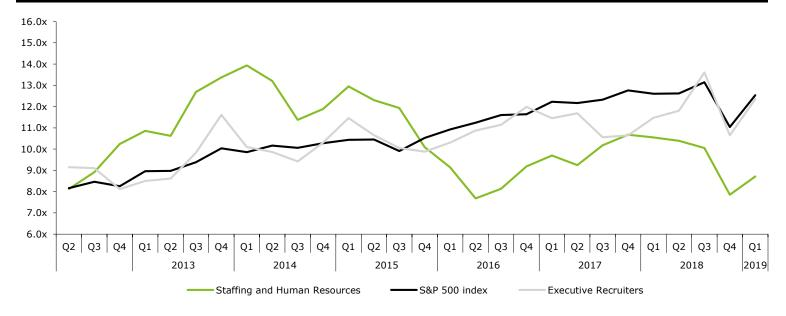
- 1. Sarah Gale, "Reskilling: The New Trend in Recruiting," https://www.workforce.com/2019/02/27/reskilling-the-new-trend-in-recruiting, accessed April 18, 2019.
- 2. Kforce, "Kforce Enters Into Agreement to Sell Its Federal Government Solutions Business," https://investor.kforce.com/index.php/news-releases/news-release-details/kforce-enters-agreement-s
- https://investor.kforce.com/index.php/news-releases/news-release-details/kforce-enters-agreement-sell-its-federal-governmentsolutions, accessed May 10, 2019.
- 3. S&P Capital IQ, https://www.capitaliq.com, accessed April 15, 2019. Data as of April 15, 2019.



Staffing and Human Resources public comparables¹

	% of 52	LTM	Revenue	LTM	EBITDA	Enterprise	L1 EV/	EV/	NTM EV/
Company (ticker)	Week high	revenue	CAGR (3 Yr)	EBITDA	margin	value	Revenue	EBITDA	EBITDA
(\$ in Millions)									
Executive Recruiters									
Heidrick & Struggles International, Inc. (NasdaqGS:HSII)	91.6 %	\$716.0	10.5 %	\$82.7	11.5 %	\$507.9	0.7 x	6.1 x	5.9 x
Korn Ferry (NYSE:KFY)	69.0	1,910.6	18.0	284.7	14.9	2,421.5	1.3	8.5	7.4
Median	80.3 %	\$1,313.3	14.2 %	\$183.7	13.2 %	\$1,464.7	1.0 x	7.3 x	6.6 x
Mean	80.3 %		14.2 %		13.2 %		1.0 x	7.3 x	6.6 x
								м	NTM
Company (Ticker)	% of 52 Week high	LTM revenue	Revenue CAGR (3 Yr)	LTM EBITDA	EBITDA margin	Enterprise value	EV/ Revenue	EV/ EBITDA	EV/ EBITDA
(\$ in Millions)									
Diversified Staffing									
Adecco Group AG (SWX:ADEN)	82.8 %	\$27,326.5	2.7 %	\$1,299.5	4.8 %	\$10,787.2	0.4 x	8.3 x	8.1 x
ASGN Incorporated (NYSE:ASGN)	71.2	3,399.8	18.1	371.7	10.9	4,591.2	1.4	12.4	10.1
Barrett Business Services, Inc. (NasdaqGS:BBSI)	77.4	940.7	8.3	41.2	4.4	534.8	0.6	13.0	10.2
Hays plc (LSE:HAS)	74.5	7,595.9	14.5	337.5	4.4	2,995.2	0.4	8.9	8.0
Impellam Group PLC (AIM: IPEL)	71.8	2,894.2	8.6	38.6	1.3	397.0	0.1	10.3	5.3
Insperity, Inc. (NYSE:NSP)	97.7	3,828.5	13.7	205.2	5.4	5,053.8	1.3	24.6	18.1
Kelly Services, Inc. (NasdaqGS:KELY.A)	69.3	5,513.9	(0.0)	113.6	2.1	840.7	0.2	7.4	6.6
Kforce Inc. (NasdaqGS:KFRC)	84.3	1,418.4	2.4	88.3	6.2	974.6	0.7	11.0	9.9
ManpowerGroup Inc. (NYSE:MAN)	71.6	21,991.2	4.4	917.5	4.2	5,699.5	0.3	6.2	6.5
PageGroup plc (LSE:PAGE)	84.9	1,975.4	13.3	197.8	10.0	2,069.3	1.0	10.5	8.5
Randstad NV (ENXTAM:RAND)	84.5	27,263.6	7.4	1,238.8	4.5	11,411.4	0.4	9.2	8.7
Robert Half International Inc. (NYSE:RHI)	83.8	5,800.3	4.4	653.2	11.3	7,560.2	1.3	11.6	10.8
SThree plc (LSE:STHR)	73.8	1,605.8	14.0	72.5	4.5	498.8	0.3	6.9	5.8
TrueBlue, Inc. (NYSE:TBI)	83.0	2,499.2	(2.5)	121.6	4.9	1,000.8	0.4	8.2	8.2
Median	80.1 %	\$3,614.2	7.8 %	\$201.5	4.6 %	\$2,532.2	0.4 x	9.7 x	8.4 x
Mean	79.3 %		7.8 %		5.6 %		0.6 x	10.6 x	8.9 x

Staffing and Human Resources historical EV/EBITDA multiples²



Return to Table of Contents

- S&P Capital IQ, https://www.capitaliq.com, accessed April 14, 2019, data as of April 14, 2019. S&P Capital IQ, https://www.capitaliq.com, accessed April 14, 2019, data as of April 14, 2019. 1.
- 2.



Deloitte. Transaction Processing Sector update | Q1 2019



Transaction Processing trend

Innovation in business to business payments¹

As the consumer payments technology market continues to mature, investors are increasingly focused on innovative operators in the business to business (B2B) payments sector. Many business customers still use paper checks for B2B payments. The B2B payments sector is estimated to represent a total payment volume of \$36 trillion. Whereas, the consumer payments sector is only estimated to represent a total payment volume of \$3 billion. The distinct lack of digitization and automation combined with an expansive market size is expected to make the B2B payments space a particularly attractive market of focus for many in the investment community in 2019 and the coming years.

Transaction in focus²

March 18, 2019 - Fidelity National Information Services Inc (FIS) announced it has agreed to buy Worldpay, Inc. Worldpay) for about \$35 billion, with the US financial services provider striking the biggest deal to date in the fast-growing electronic payments industry. The FIS deal, valuing Worldpay at about \$43 billion including debt, comes a little more than a year after US firm Worldpay paid nearly \$11 billion for the payments firm, which was set up in Britain and spun off from Royal Bank of Scotland in 2010. FIS and Worldpay combined are expected to have annual revenue of about \$12 billion and adjusted core earnings of about \$5 billion.

	/ .		Enterprise	EV/	EV/ EBITDA
Close date	Target/acquiror	Target business description	value (EV)	Revenue	
Pending	SpeedPay, Inc.	Provides electronic and cash bill payment services for	\$750.0	2.1 x	8.3 x
	ACI Worldwide, Inc.	utility, auto finance, mortgage, insurance and government industries.			
Pending	First Data Corporation	Provides commerce enabled technology and solutions for	41,215.6	4.7	12.5
	Fiserv, Inc.	merchants, financial institutions, and card issuers in the United States, Canada, Europe, the Middle East, Africa, Latin America, and the Asia Pacific.			
Pending	Worldpay, Inc.	Provides electronic payment processing services in the	43,406.3	11.1	28.0
	Fidelity National Information Services, Inc.	United States, Europe, Asia, and Australasia.			
December-18	JetPay Corporation	Provides debit and credit card processing, payroll, human	180.4	2.2	50.7
	NCR Corporation	capital management (HCM) and card services to businesses and their employees in the United States.			
August-18	Cotiviti Holdings, Inc.	Provides analytics-driven payment accuracy and spend	4,929.3	6.7	17.1
	Verscend Technologies, Inc.	management solutions primarily for the healthcare sector in the United States, Canada, the United Kingdom, and India.			

Select Transaction Processing M&A transactions³

- Karla Friede, "5 trends for business payments in 2019," https://www.banklesstimes.com/2019/04/03/5-trends-for-business-payments-in-2019, accessed April 18, 2019.
 Justin Varghese, "U.S. firm FIS buys Worldpay for \$35 billion in payments deal bonanza," https://www.reuters.com/article/us-
- Justin Varghese, "U.S. firm FIS buys Worldpay for \$35 billion in payments deal bonanza," https://www.reuters.com/article/usworldpay-inc-m-a-fidelity-ntl-inf/u-s-firm-fis-buys-worldpay-for-35-billion-in-payments-deal-bonanza-idUSKCN1QZ0ML, accessed April 18, 2019.
- 3. S&P Capital IQ, https://www.capitaliq.com, accessed April 15, 2019. Data as of April 15, 2019.

Deloitte.



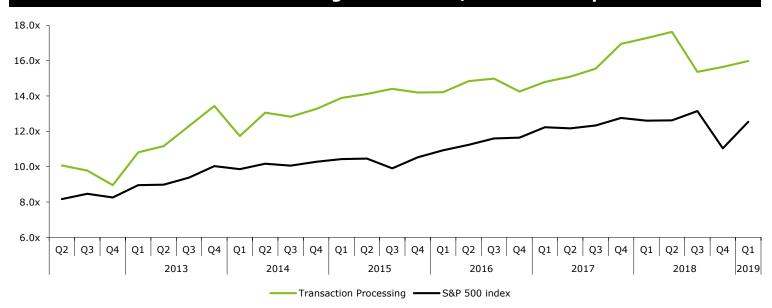




Transaction Processing public comparables¹

		LTM revenue	Revenue CAGR (3 Yr)	LTM EBITDA	EBITDA margin	Enterprise value	LTM		NTM
Company (ticker)	% of 52 Week high						EV/ Revenue	EV/ EBITDA	EV/ EBITDA
(\$ in Millions)									
Broadridge Financial Solutions, Inc. (NYSE:BR)	80.6 %	\$4,318.5	15.6 %	\$812.3	18.8 %	\$13,841.3	3.2 x	17.0 x	14.2 x
Cardtronics plc (NasdaqGS:CATM)	89.5	1,345.2	3.9	277.0	20.6	2,395.2	1.8	8.6	N/A
Conduent Incorporated (NYSE:CNDT)	56.2	5,393.0	(6.8)	635.0	11.8	3,733.4	0.7	5.9	6.2
Euronet Worldwide, Inc. (NasdaqGS:EEFT)	98.1	2,536.6	12.7	471.0	18.6	7,092.5	2.8	15.1	11.5
EVERTEC, Inc. (NYSE:EVTC)	93.2	453.9	6.7	173.5	38.2	2,512.5	5.5	14.5	11.4
Global Payments Inc. (NYSE:GPN)	99.8	3,366.4	0.0	1,316.0	39.1	26,774.9	8.0	20.3	16.7
Jack Henry & Associates, Inc. (NasdaqGS:JKHY)	88.0	1,596.9	7.2	490.9	30.7	11,096.5	6.9	22.6	20.9
Mastercard Incorporated (NYSE:MA)	99.1	14,950.0	15.6	8,896.0	59.5	243,067.9	16.3	27.3	23.9
PayPal Holdings, Inc. (NasdaqGS:PYPL)	99.9	15,451.0	18.7	2,733.0	17.7	120,048.5	7.8	43.9	25.7
The Western Union Company (NYSE:WU)	89.4	5,589.9	0.6	1,375.1	24.6	10,794.4	1.9	7.8	7.7
Total System Services, Inc. (NYSE:TSS)	98.8	4,028.2	13.2	1,122.8	27.9	21,049.2	5.2	18.7	14.5
Visa Inc. (NYSE:V)	100.0	21,253.0	14.8	14,273.0	67.2	361,085.9	17.0	25.3	21.8
Worldpay, Inc. (NYSE:WP)	97.8	3,925.4	7.5	1,547.7	39.4	43,244.2	11.0	27.9	20.1
WEX Inc. (NYSE:WEX)	99.6	1,492.6	20.4	547.7	36.7	10,557.5	7.1	19.3	15.2
Median	98.0 %	\$3,976.8	10.1 %	\$967.5	29.3 %	\$12,468.9	6.2 x	19.0 x	15.2 x
Mean	92.2 %		9.3 %		32.2 %		6.8 x	19.6 x	16.1 x

Transaction Processing historical EV/EBITDA multiples²



Return to Table of Contents

- S&P Capital IQ, https://www.capitaliq.com, accessed April 14, 2019, data as of April 14, 2019. S&P Capital IQ, https://www.capitaliq.com, accessed April 14, 2019, data as of April 14, 2019. 1.
- 2.



Deloitte Corporate Finance LLC (DCF)

DCF provides deal execution and lead financial advisory services to large corporate, middle market, private equity and venture capital firms. DCF and its affiliates maintain a presence in key US financial centers.

Jamie Lewin

James Miller

jlewin@deloitte.com

jamesmiller5@deloitte.com

+1 214 840 7057

+1 704 731 8230

For additional information or to find out more about how DCF can assist the deal initiation and execution process, please contact one of our DCF managing directors:

Phil Colaco, CEO philcolaco@deloitte.com +1 704 333 0533

Jonathan Adams jonadams@deloitte.com +1 214 840 1779

Keith Adams keadams@deloitte.com +1 404 631 3455

Eric Andreozzi eandreozzi@deloitte.com +1 704 333 0518

Tony Blanchard anblanchard@deloitte.com +1 313 396 3738

Doug Bolt dbolt@deloitte.com +1 704 731 7219

Hector Calzada hcalzada@deloitte.com +1 404 631 3015

Nick Cirignano nicirignano@deloitte.com +1 212 436 3273

John Deering jdeering@deloitte.com +1 704 333 0574

Will Frame

Mike Garcia

Simon Gisby

Bill Kerkam

migarcia@deloitte.com

+1 213 996 4901

sgisby@deloitte.com

wkerkam@deloitte.com

+1 212 436 2495

+1 980 312 3613

Lorin DeMordaunt **Byron Nelson** Idemordaunt@deloitte.com bynelson@deloitte.com +1 704 333 0591 +1 469 417 2462

Jonathan Ohm wframe@deloitte.com johm@deloitte.com +1 312 486 4458 +1 212 436 2287

> Lou Paone lpaone@deloitte.com +1 704 731 7202

Garett Poston gposton@deloitte.com +1 213 593 5944

Jason Porter jasporter@deloitte.com +1 704 333 0136

Bill Pucci

Senior Vice President

wpucci@deloitte.com

+1 973 602 4542

Deloitte Corporate Finance Business Development Group:

Brad Heston Senior Vice President bheston@deloitte.com +1 404 631 3839

John Lindsey Senior Vice President ilindsey@deloitte.com +1 469 417 2147

www.investmentbanking.deloitte.com

Matt Preece mpreece@deloitte.com +1 704 731 7186

Ron Rivera rorivera@deloitte.com +1 404 631 3710

Justin Silber jsilber@deloitte.com +1 404 942 6960

Tom Spivey tspivey@deloitte.com +1 214 840 7014

Vijay Balasubramanian vbalasubramanian@deloitte.com +1 212 313 1723

Charlie Welch charliewelch@deloitte.com +1 704 731 7201

Deloitte.

This newsletter is a periodic compilation of certain completed and announced merger and acquisition activity. Information contained in this newsletter should not be construed as a recommendation to sell or a recommendation to buy any security. Any reference to or omission of any reference to any company in this newsletter shall not be construed as a recommendation to sell, buy or take any other action with respect to any security of any such company. We are not soliciting any action with respect to any security or company based on this newsletter. This newsletter is published solely for the general information of clients and friends of Deloitte Corporate Finance LLC. It does not take into account the particular investment objectives, financial situation, or needs of individual recipients. Certain transactions, including those involving early stage companies, give rise to substantial risk and are not suitable for all investors. This newsletter is based on information that we consider reliable, but we do not represent that it is accurate or complete, and it should not be relied upon as such. Prediction of future events is inherently subject to both known risks, uncertainties and other factors that may cause actual results to vary materially. We are under no obligation to update the information contained in this newsletter. We and our affiliates and related entities, partners, principals, directors, and employees, including persons involved in the preparation or issuance of this newsletter, may from time to time have "long" and "short" positions in, and buy or sell, the securities, or derivatives (including options) thereof, of companies mentioned herein. The companies mentioned in this newsletter may be: (i) investment banking clients of Deloitte Corporate Finance LLC; or (ii) clients of Deloitte Financial Advisory Services LLP and its related entities. The decision to include any company for mention or discussion in this newsletter is wholly unrelated to any audit or other services that Deloitte Corporate Finance LLC may provide or to any audit services or any services that any of its affiliates or related entities may provide to such company. No part of this newsletter may be copied or duplicated in any form by any means, or redistributed without the prior written consent of Deloitte Corporate Finance LLC.

About Deloitte

Deloitte Corporate Finance LLC (DCF), a broker-dealer registered with the U.S. Securities and Exchange Commission (SEC) and member of the Financial Industry Regulatory Authority (FINRA) and the Securities Investor Protection Corporation (SIPC), is an indirect wholly-owned subsidiary of Deloitte Financial Advisory Services LLP and affiliate of Deloitte Transactions and Business Analytics LLP. Investment banking or other services that would require registration as a broker-dealer with the SEC and membership in FINRA would be provided exclusively by DCF. For more information, visit www.investmentbanking.deloitte.com. Please see www.deloitte.com/us/about for a detailed description of the legal structure of Deloitte LLP and its subsidiaries. Certain services may not be available to attest clients under the rules and regulations of public accounting.

Copyright © 2019 Deloitte Development LLC. All rights reserved.