
#### Deloitte.



## 2014 Global venture capital confidence survey results

#### How confident are investors?

August 13, 2014



#### **Contents**

Survey methodology, demographics and key findings

**Economic trends** 

Regional and country investing

Capital market, policy and fundraising trends

Sector investing

# Survey methodology, key findings and demographics

#### Methodology

- The 2014 Global Venture Capital Confidence Survey was conducted jointly by Deloitte & Touche LLP and the National Venture Capital Association (NVCA). It was administered to venture capitalists in the following regions: the Americas, Europe, Middle East, and Asia Pacific.
- Deloitte received 331 responses from general partners with assets under management ranging from less than \$50 million to greater than \$10 billion.
   Multiple responses from the same firm were encouraged as the survey was a general measurement of the state of global investing from general partners and not attitudes of specific firms.
- Confidence levels were measured on a scale of 1-to-5, with a score of 5 representing the most confidence.
- Confidence levels between 4.0+ are considered very positive, 3.5 3.99 is considered positive, 2.5 3.49 is neutral and below 2.49 is negative.
- The survey was conducted during May and June of 2014.

As used in this document, "Deloitte" means Deloitte LLP and its subsidiaries. Please see <a href="www.deloitte.com/us/about">www.deloitte.com/us/about</a> for a detailed description of the legal structure of Deloitte LLP and its subsidiaries. Certain services may not be available to attest clients under the rules and regulations of public accounting.

#### Participating venture capital associations

- African Venture Capital Association (AVCA)
- Australian Private Equity & Venture Capital Association Limited (AVCAL)
- Brazilian Association of Private Equity & Venture Capital (ABVCAP)
- British Venture Capital Association (BVCA)
- Canada's Venture Capital & Private Equity Association (CVCA)
- China Venture Capital and Private Equity Association (CVCA)
- East Africa Venture Capital Association (EAVCA)
- Emerging Markets Private Equity Association (EMPEA)
- European Private Equity and Venture Capital Association (EVCA)
- Finnish Venture Capital Association (FVCA)
- Indian Venture Capital Association (IVCA)
- Israel Advanced Technology Industries (IATI)
- Japan Venture Capital Association (JVCA)
- Latin America Venture Capital Association (LAVCA)
- National Venture Capital Association (NVCA)
- Private Equity Growth Capital Council
- Singapore Venture Capital & Private Equity Association (SVCA)
- South African Venture Capital & Private Equity (SAVCA)
- Swedish Private Equity & Venture Capital Association (SVCA)
- Taiwan Venture Capital Association (TVCA)

#### Key findings

- Confidence in the U.S. is increasing which is driven by strong IPO markets, innovative companies and increased confidence in investors being able to fundraise, all of which bodes well for entrepreneurs.
- Confidence is increasing in the U.S. in the face of negativity around the government not being able to enact policies to support the VC industry.
- Less capital intensive sectors such as Cloud and SaaS are seen as more confident.
- Global confidence levels continued to wane in Brazil and China, while Canada, Israel and the UK show increased confidence.

#### Country investing

#### 2014 Global Venture Capital Confidence Survey Results

Investors were asked to rate their overall confidence level **in each country**. Confidence levels were measured on a scale of 1-to-5, with a 5 representing the most confidence.

#### About survey

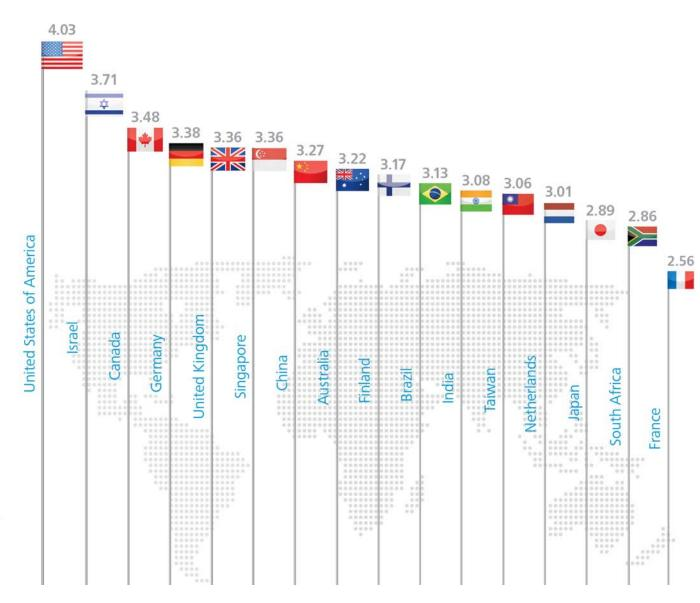
331 venture capital, private equity, and growth equity investors were surveyed from May to June 2014 representing 20 venture capital associations throughout North and South America, Africa, Europe, and Asia Pacific.

www.deloitte.com/us/2014vcsurvey

Source: 2014 Deloitte & NVCA Global Venture Capital Confidence Survey

About Delottie effects to one or more of Deloitte Touche Tohmatsu Limited, a UK private company limited by guarantee ("DTIT"), its network of member firms, and their related entities. DTIL and each of its member firms are legally separate and independent entities. DTIL (also referred to as "Deloited Globar") does not provide services to clients. Please see www.deloitte.com/about for a detailed description of DTTL and its member firms. Please see www.deloitte.com/us/about for a detailed description of the legal structure of Delotte LLP and its subsidiaries. Certain services may not be available to attest client under the rules and regulations of public accounting.

Copyright © 2014 Deloitte Development LLC. All rights reserver Member of Deloitte Touche Tohmatsu Limited



#### Deloitte.



#### 2014 Global Venture Capital Confidence Survey Results

Investors were asked to rate their confidence level in their own governments' ability to enact policies that support domestic investment in the next year. Confidence levels were measured on a scale of 1-to-5, with a 5 representing the most confidence.

#### About survey

331 venture capital, private equity, and growth equity investors were surveyed from May to June 2014 representing 20 venture capital associations throughout North and South America, Africa, Europe, and Asia Pacific.

www.deloitte.com/us/2014vcsurvey



#### About Deloitt

Assett velocites

Disiding refers to one or more of Defoits Touche Tohmatsu Limited, a UK private company limited by guarantee ("DTIL"), its retevoir of member firms, and their related entitles. DTIL and each of a member firms are legally separate and nedspecient entities. DTIL also referred to "Defoits Global") does not provide services to clients. Private see www.defoitsc.com/about for a detailed description of DTIL and its member firms. Please see well-well-defoit com/about for a detailed description of the legal structure of Political train and its subsidiaries. Certain services may not be available to attent dients under the nike and regulations of public accounting.

Copyright © 2014 Deloitte Development LLC. All rights reserved. Member of Deloitte Touche Tohrnatsu Limited

#### Sector investing

#### 2014 Global Venture Capital Confidence Survey Results

Investors were asked to rate their **confidence level in each industry sector**. Confidence levels were measured on a scale of 1-to-5, with a 5 representing the most confidence. Percentage figures indicate year-over-year changes.

#### About survey

214 venture capital investors were surveyed from May to June 2014 representing 20 venture capital associations throughout North and South America, Africa, Europe, and Asia Pacific.

www.deloitte.com/us/2014vcsurvey

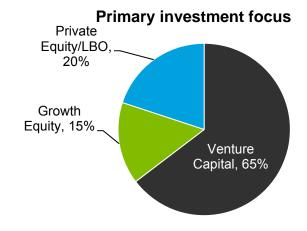


#### bout Deloitt

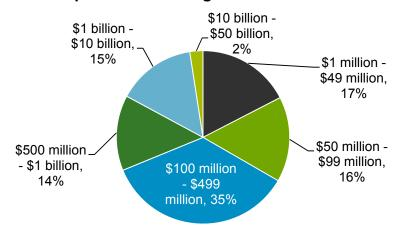
Descriptions of the control of Delotte Touche Tolvinoto Limited, a UK physite company limited by guarantee ("DTL"), its network of member firms, and their related entities. DTL and each of its member firms are legally separate and independent entities. DTTL glob referred to as "Delotte Color" does not provide services to clients. Rease see www.idelotte.com/subout for a detailed description of UTL and its member firms. Please see www.idelotte.com/subbout for a detailed description of the Delotte Library and is subsidiaries. Central subsidiaries. Central number firms are legally separate and independent entities. DTTL glob referred to as "Delotte Color" library does not provide services to clients. Rease see www.idelotte.com/subbout for a detailed description of the Delotte Library does not published services and the subsidiaries. Central number for library delotter published services and the subsidiaries. Central number for library delotter.

#### Responses and demographics

- 331 total responses
  - 25% from U.S.
  - 75% non-U.S. countries
- Survey conducted in the Americas,
   Europe, Middle East, and Asia Pacific
- Responses from large, midsized and small firms, with the largest concentration, 35%, with \$100–\$499 million in assets under management

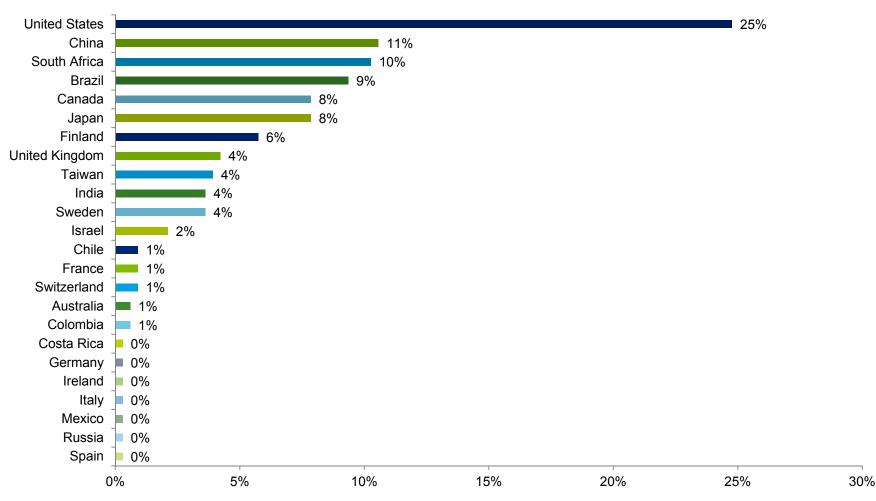


#### Capital under management in \$ USD:



#### **Demographics**

#### Respondents by home country

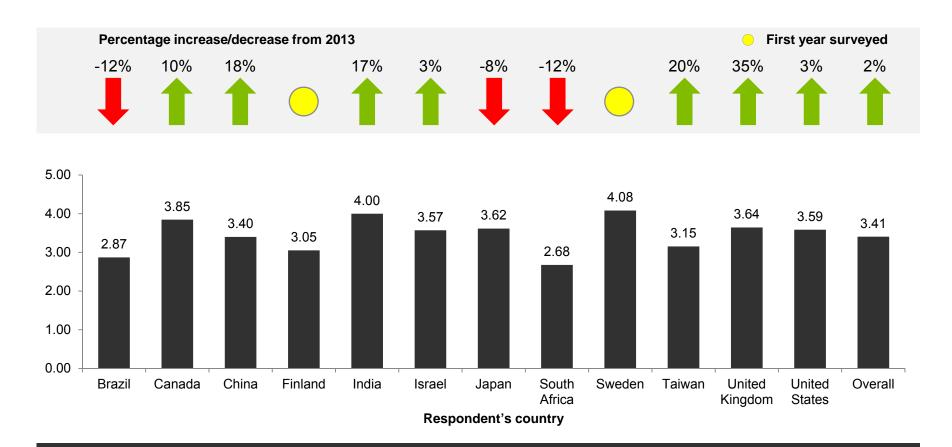


Percentages are rounded to nearest whole number

### **Economic trends**

#### **Economic trends**

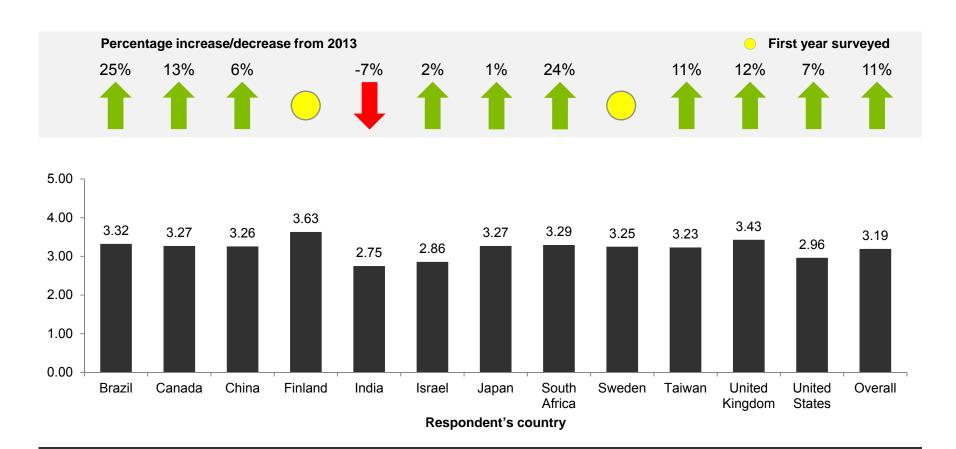
Overall confidence in my home country's macro economy in the next year



Key finding: Sweden and India are most confident in their economy, UK shows largest YoY increase.

#### Economic trends (cont.)

Overall confidence in the global economy in the next year is

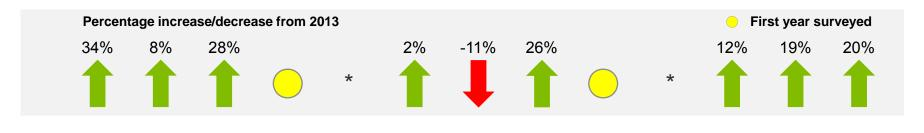


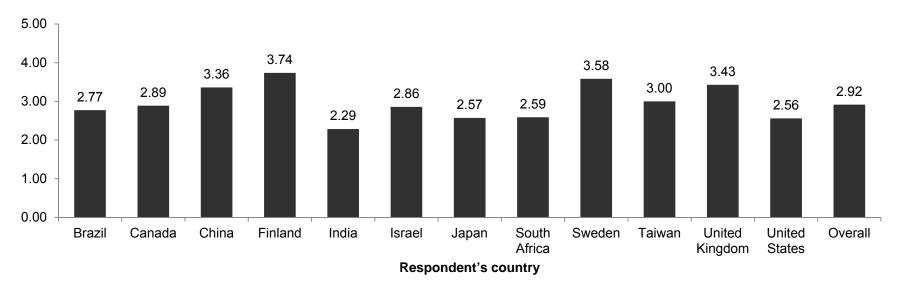
Key finding: Confidence in home country remains higher than global economy (3.41 v. 3.19).

## Regional investing

#### Regional investing

#### Overall confidence in investing in Europe





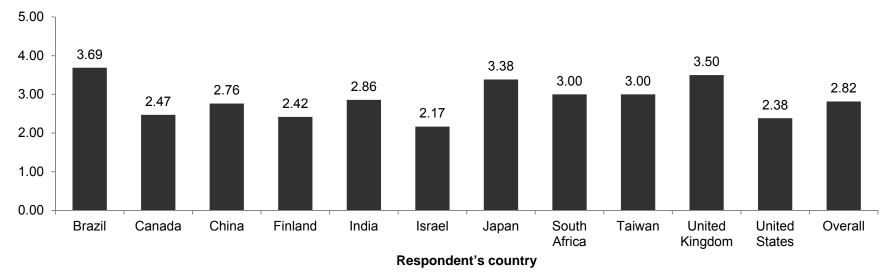
Key finding: Europe is the region with the largest increase in confidence compared to Latin America and Southeast Asia

<sup>\*</sup> YoY data unavailable

#### Regional investing (cont.)

#### Overall confidence in investing in Latin America



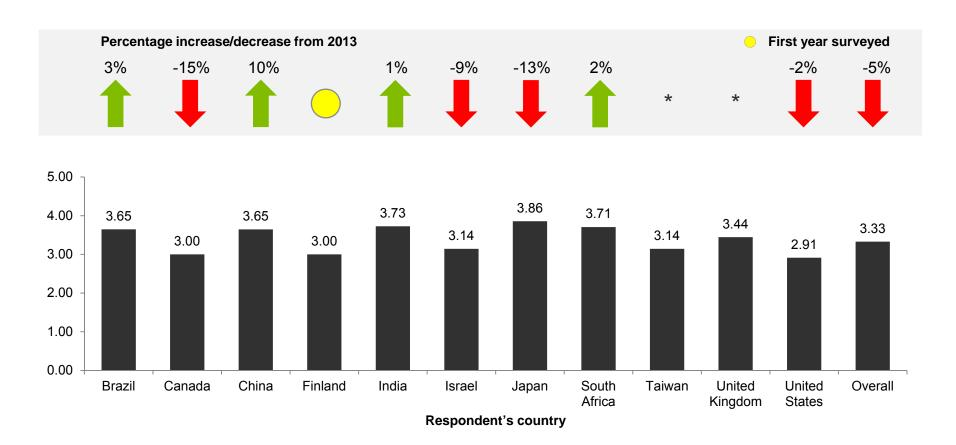


**Key finding: Confidence is continuing to shift downward in Latin America.** 

<sup>\*</sup> YoY data unavailable

#### Regional investing (cont.)

#### Overall confidence in investing in Southeast Asia



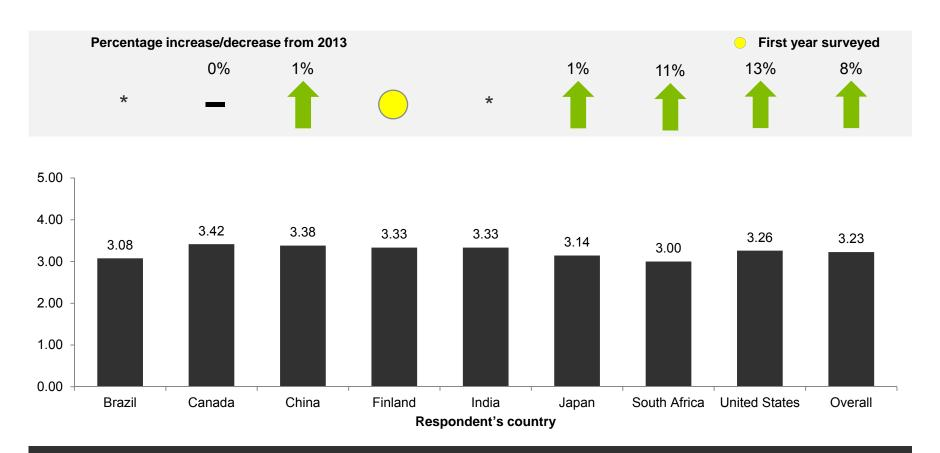
Key finding: Southeast Asia has highest confidence levels when compared to Europe and Latin America.

<sup>\*</sup> YoY data unavailable

## Country investing

#### Country investing

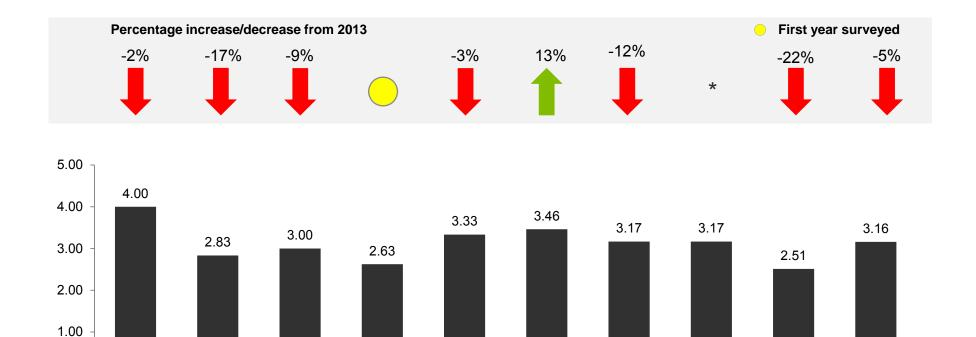
#### Overall confidence in investing in Australia



Key finding: Confidence levels in Australia increased in 2014.

<sup>\*</sup> YoY data unavailable

#### Overall confidence in investing in Brazil



India

Respondent's country

Japan

South Africa

Taiwan

Key finding: Confidence in investing in Brazil continues to decrease.

Finland

China

Brazil

Canada

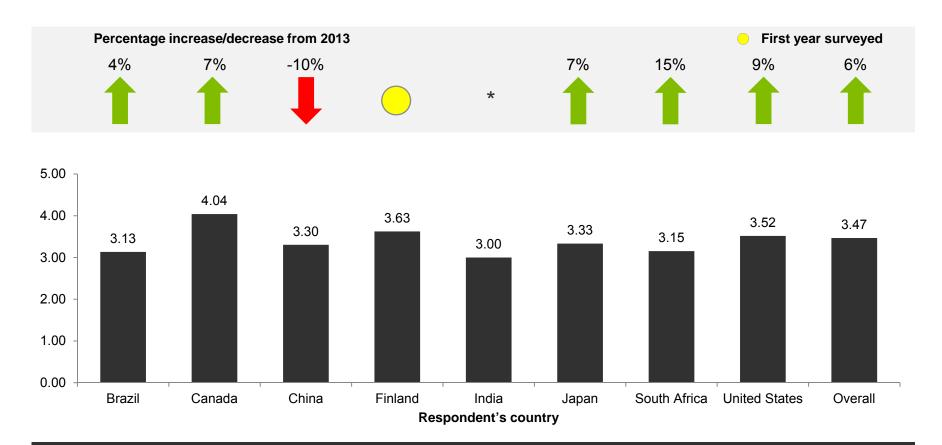
0.00

**United States** 

Overall

<sup>\*</sup> YoY data unavailable


#### Overall confidence in investing in Canada

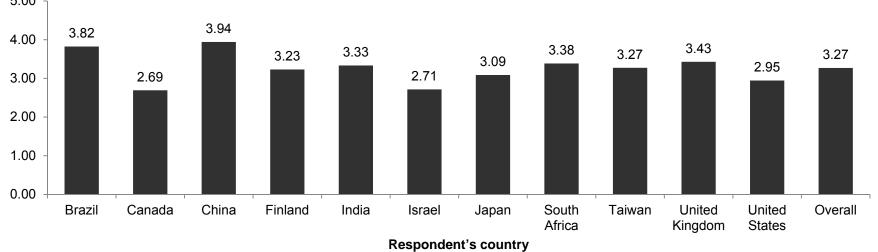


Key finding: Canada shows increased confidence among most countries except China.

<sup>\*</sup> YoY data unavailable

#### Overall confidence in investing in China





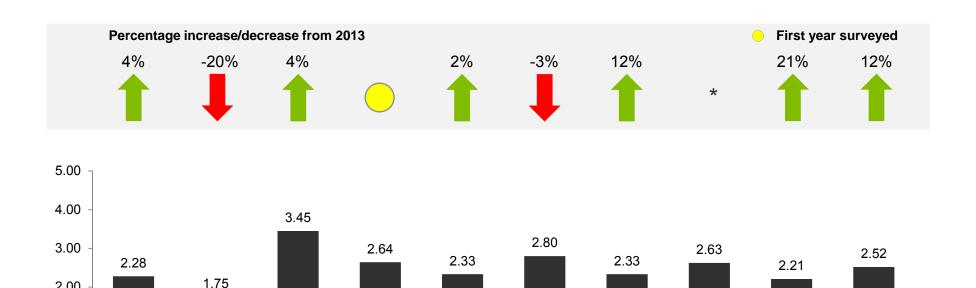
Key finding: Confidence in investing in China remained flat YoY.

<sup>\*</sup> YoY data unavailable

#### Overall confidence in investing in France

China

Canada



Respondent's country

Japan

South Africa

India

Key finding: Overall confidence level in France is lowest among all countries surveyed.

Finland

Brazil

2.00

1.00

0.00

**United States** 

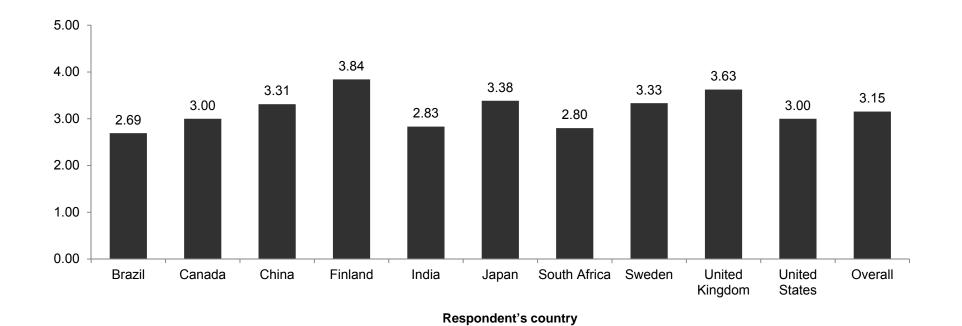
Overall

United

Kingdom

<sup>\*</sup> YoY data unavailable

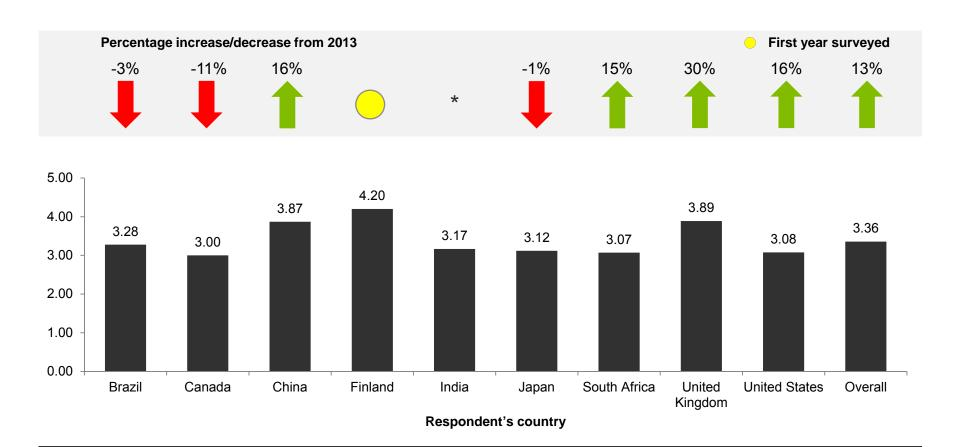
#### Overall confidence in investing in Finland



Key finding: European countries and Japan most confident in Finland.

Footnote: 2014 was first year survey asked about confidence in Finland. No YoY trending date is available.


#### Overall confidence in investing in Germany

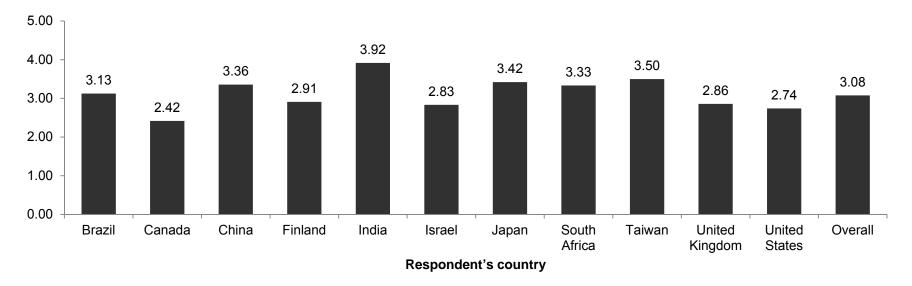


Key finding: Overall confidence in investing in Germany increases YoY.

<sup>\*</sup> YoY data unavailable

#### Overall confidence in investing in India

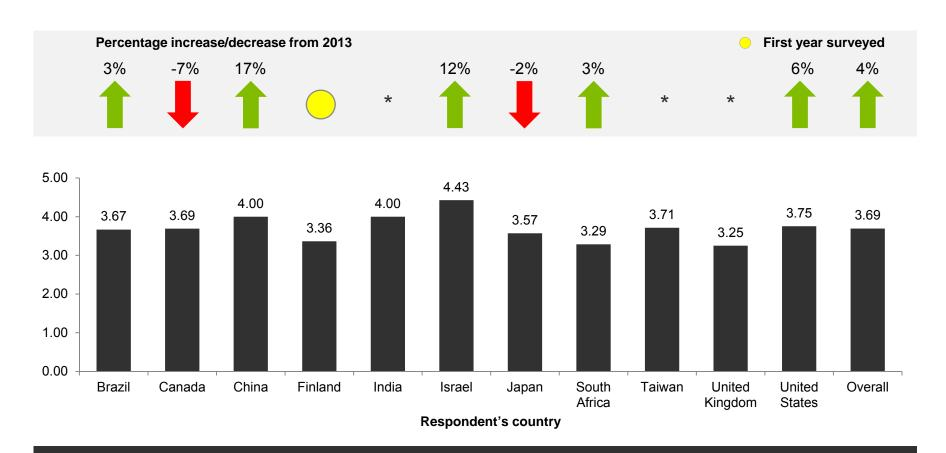




Key finding: India shows differing confidence levels by country.

<sup>\*</sup> YoY data unavailable

#### Overall confidence in investing in Israel

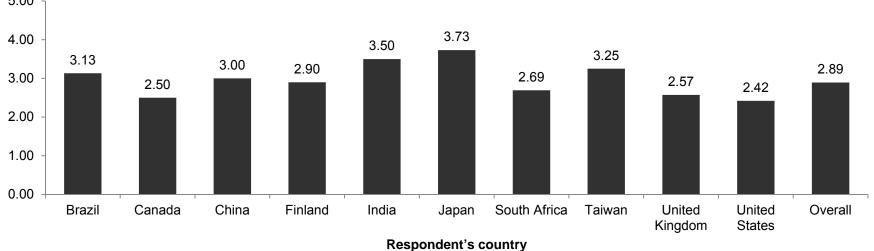


Key finding: Israel is very confident in investing at home.

<sup>\*</sup> YoY data unavailable

#### Overall confidence in investing in Japan



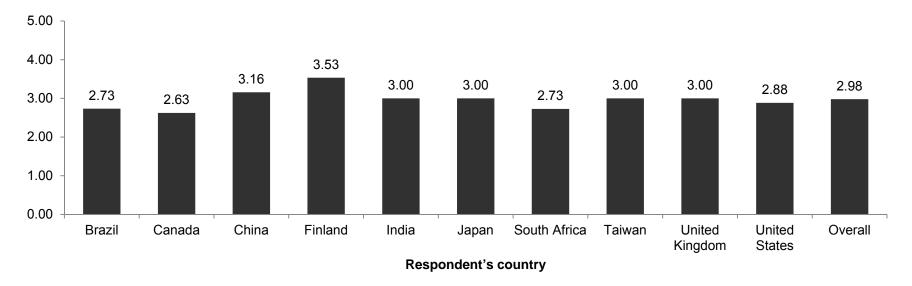


Key finding: Brazil respondents show a significant YoY increase.

<sup>\*</sup> YoY data unavailable

#### Overall confidence in investing in the Netherlands

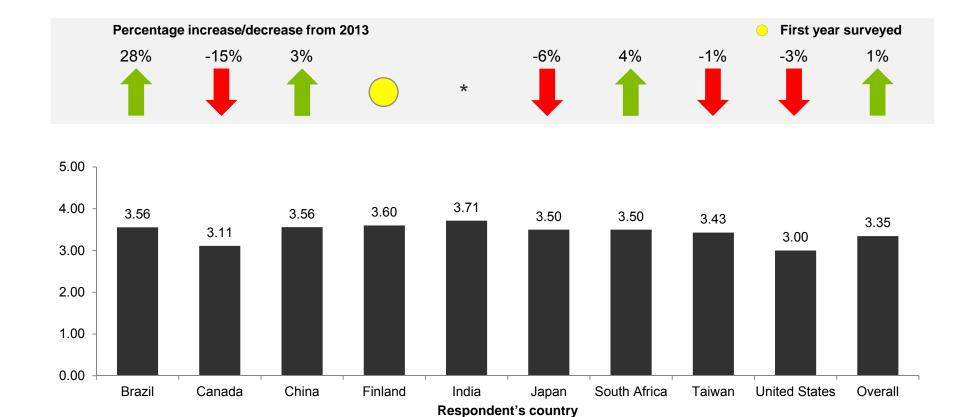




Key finding: The view on investing in the Netherlands is neutral.

<sup>\*</sup> YoY data unavailable

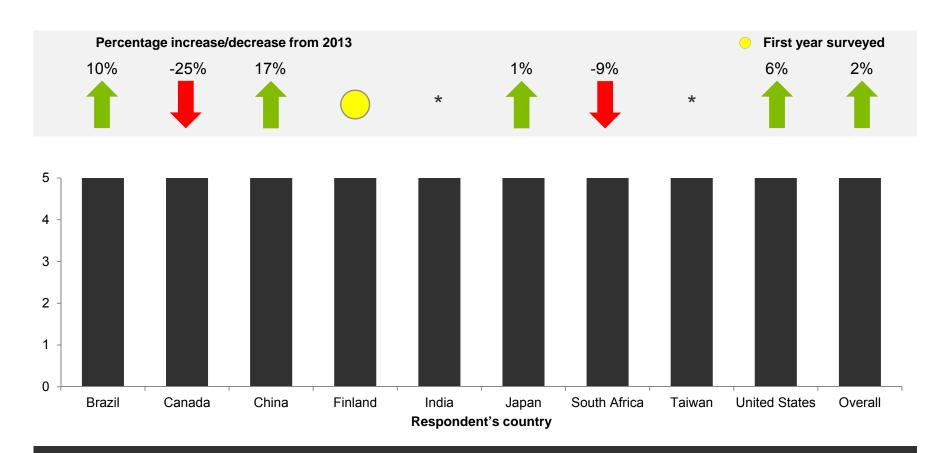
#### Overall confidence in investing in Singapore



Key finding: All countries confidence levels in Singapore were above a 3.0

<sup>\*</sup> YoY data unavailable

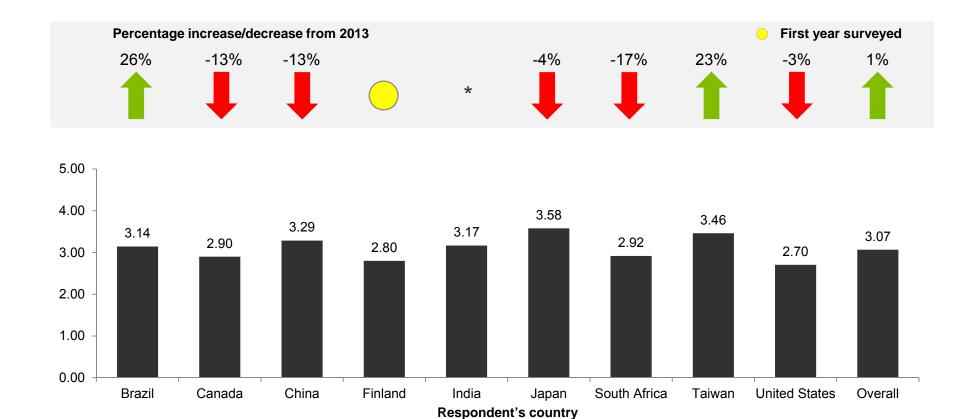
Overall confidence in investing in South Africa



**Key finding: Overall confidence level in South Africa remains constant.** 

<sup>\*</sup> YoY data unavailable

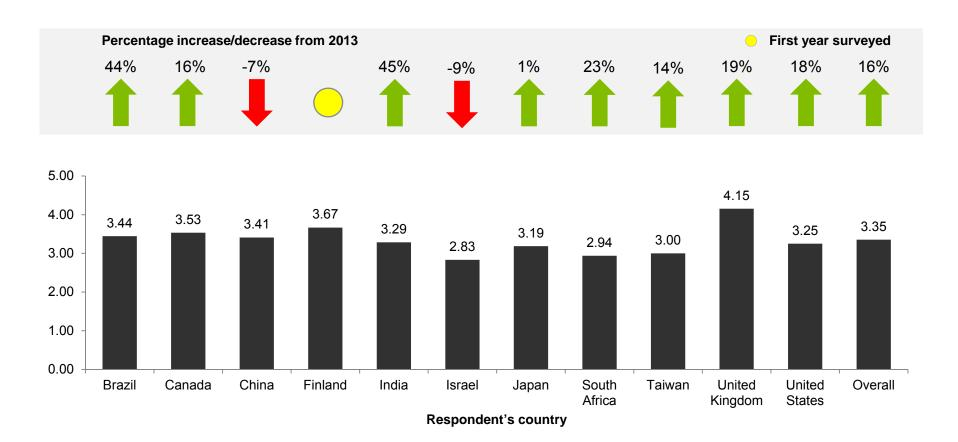
#### Overall confidence in investing in Taiwan



Key finding: Overall confidence in investing in Taiwan remains flat YoY.

<sup>\*</sup> YoY data unavailable

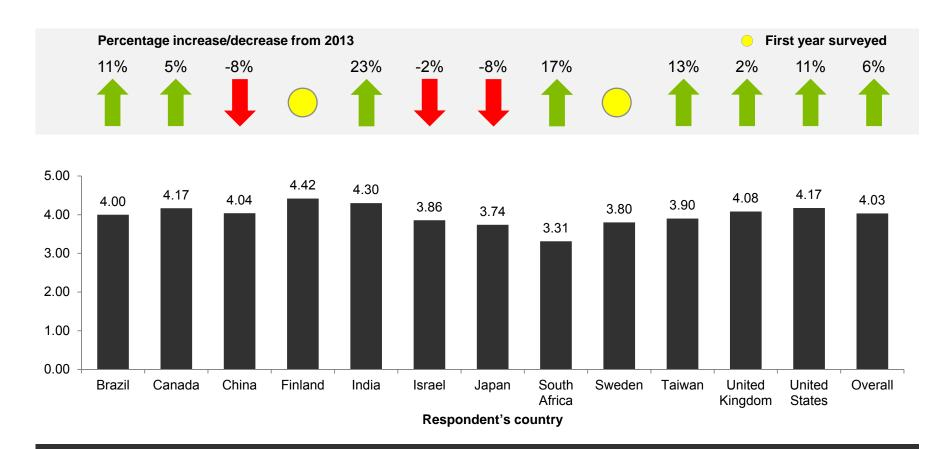
#### Overall confidence in investing in United Kingdom



Key finding: Confidence levels in investing in UK had the highest percentage increase YoY.

<sup>\*</sup> YoY data unavailable

Overall confidence in investing in the United States



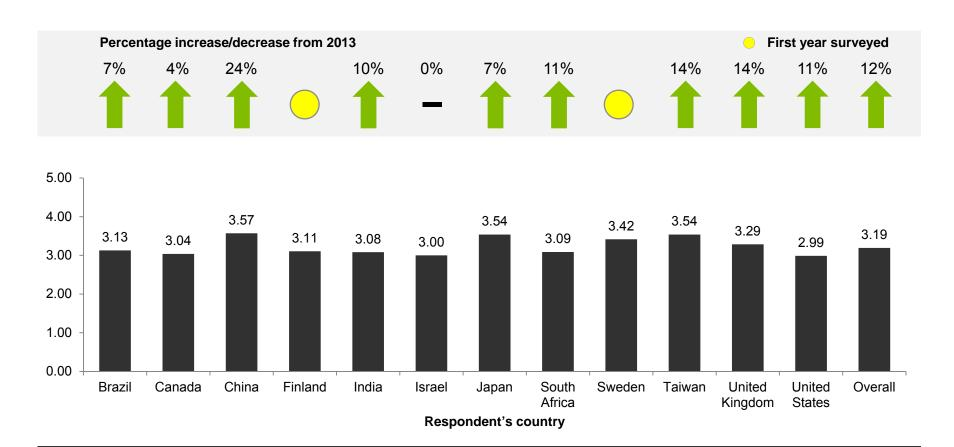
Key finding: Investors rated U.S. overall top country in which to invest.

<sup>\*</sup> YoY data unavailable

## Capital markets, policy and fundraising trends

#### Capital markets

Overall confidence in the global capital markets system over the next year

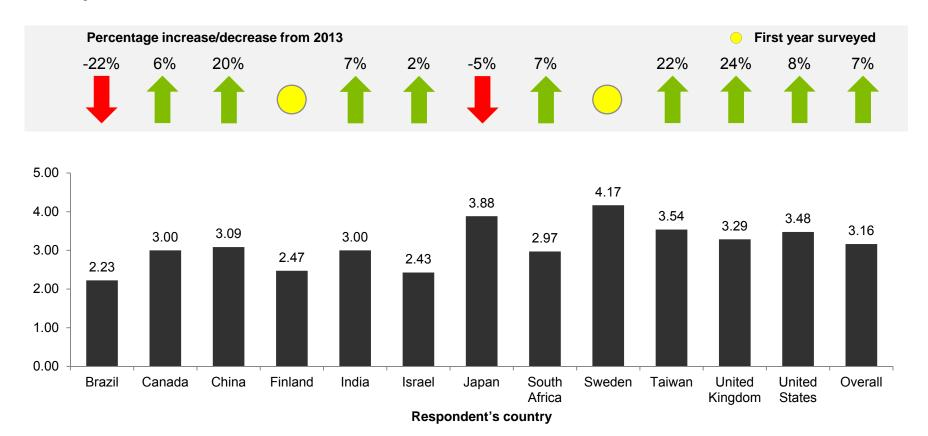


Key finding: Overall respondents are more confident in global capital markets compared to last year.

<sup>\*</sup> YoY data unavailable

# Capital markets (cont.)

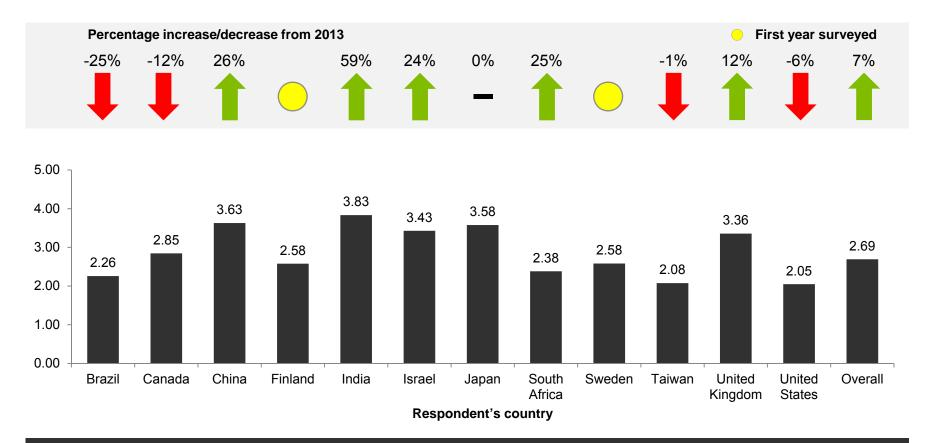
Overall confidence in my home country's capital markets system over the next year



Key finding: Overall confidence is increasing, with Japan and Brazil as the exceptions.

#### Government policy

Overall confidence in my home country's ability to enact government policies that support the domestic investment in the next year

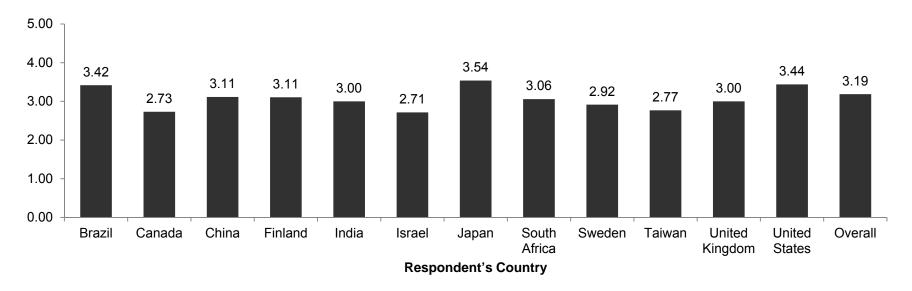


Key finding: U.S. & Taiwan confidence in domestic government amongst world's lowest.

#### Fundraising trends

Overall confidence in the ability of the industry in my home country to raise funds from domestic Limited Partners (LPs) in the next year

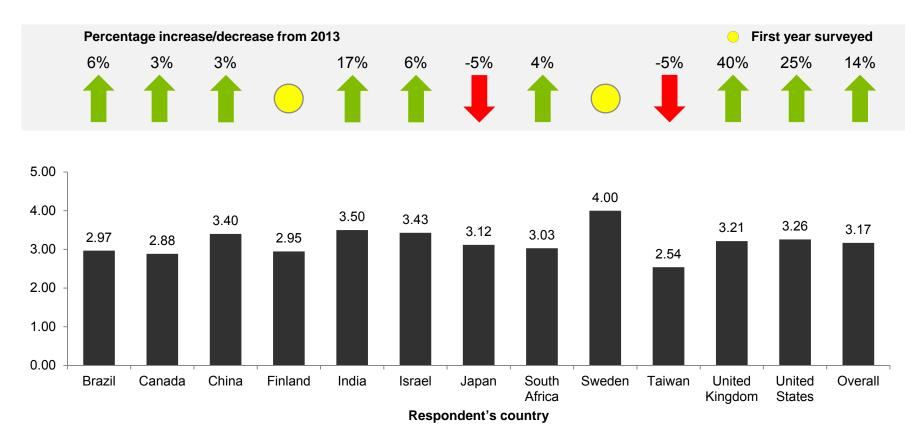




Key finding: United Kingdom confidence scores dramatically increase.

### Fundraising trends (cont.)

Overall confidence in the ability of the industry in my home country to raise necessary funds from LPs outside my home country in the next year

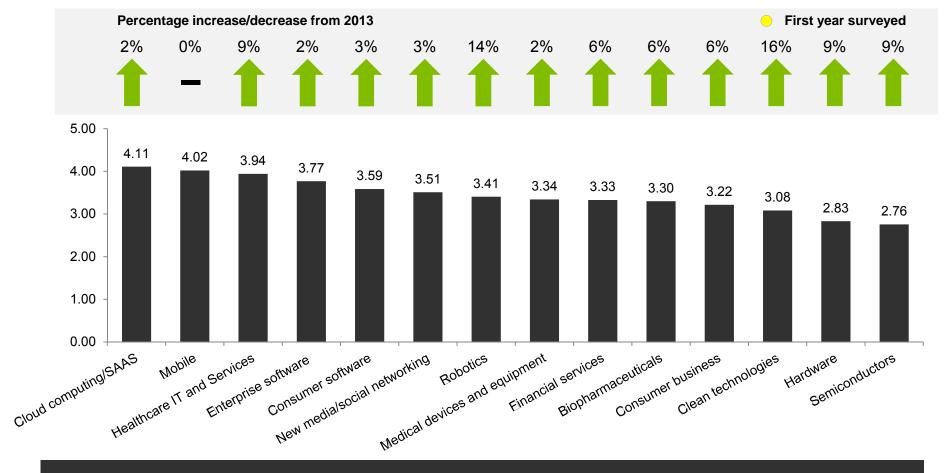


Key finding: UK largest percentage increase YoY.

# Sector investing

#### Sector investing

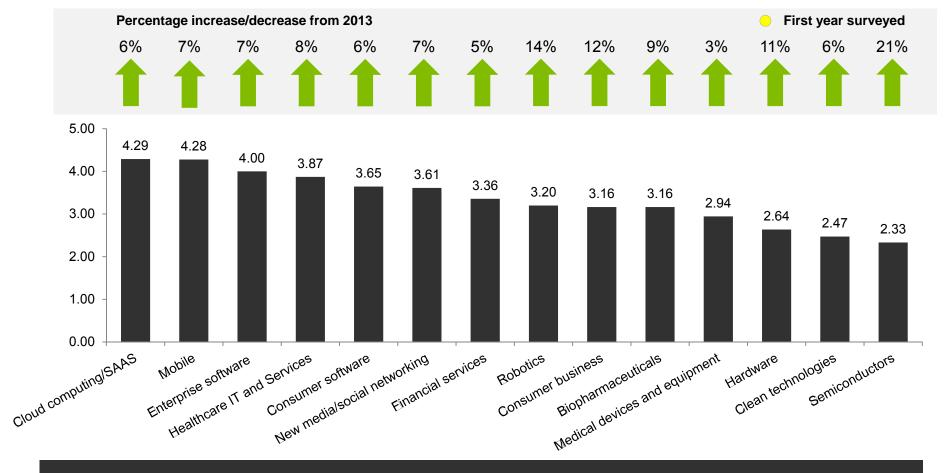
Overall confidence in Venture Capital (VC) investing by sector (all respondents)



Key finding: Confidence in sector investing is on the rise.

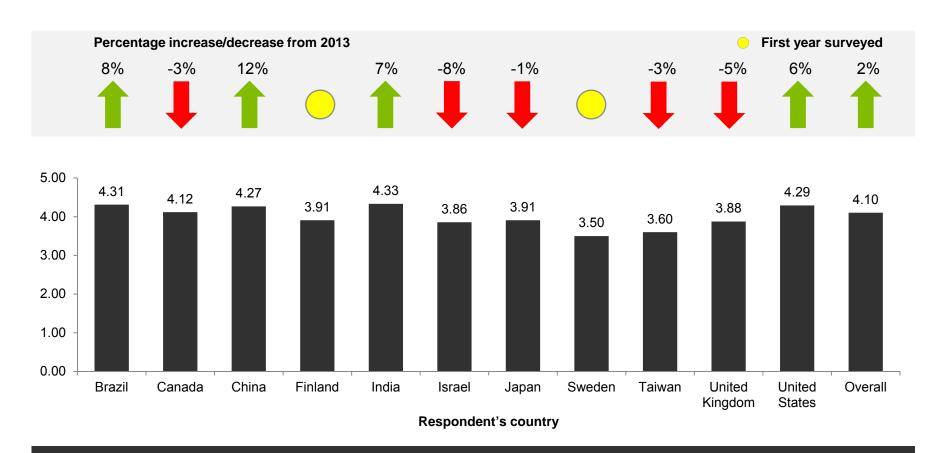
#### Sector investing

Overall confidence in Venture Capital (VC) investing by sector (U.S. respondents)



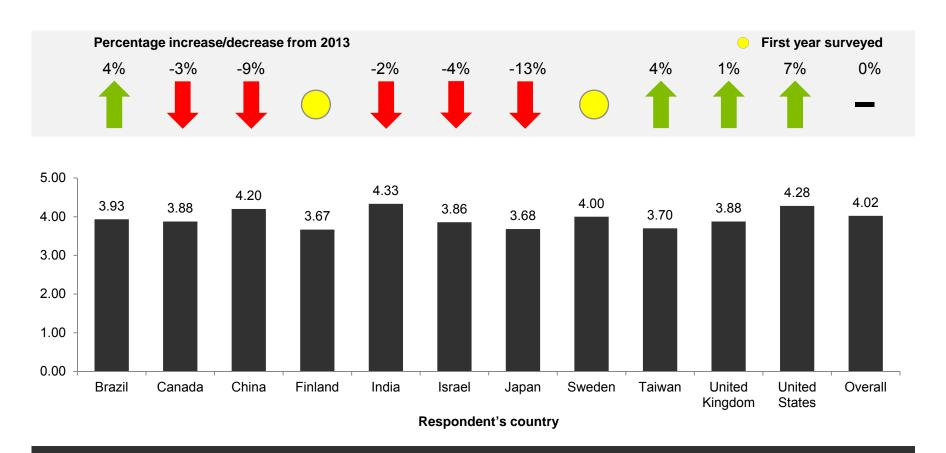
Key finding: U.S. VC investors are very confident in cloud computing, mobile and enterprise software sectors.

Overall confidence in VC investing in the Cloud Computing/SaaS sector



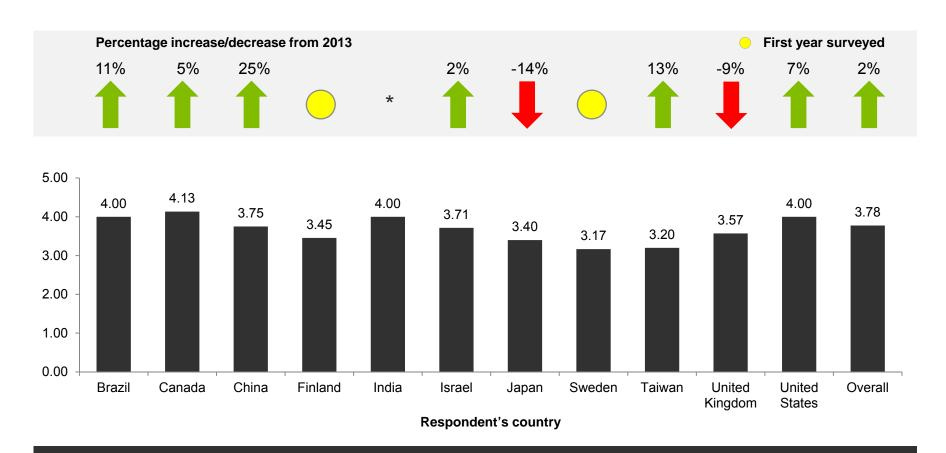
Key finding: Cloud computing/SAAS most confident sector of all sectors surveyed.

Overall confidence in VC investing in the Mobile sector



Key finding: India shows highest overall confidence in the mobile sector.

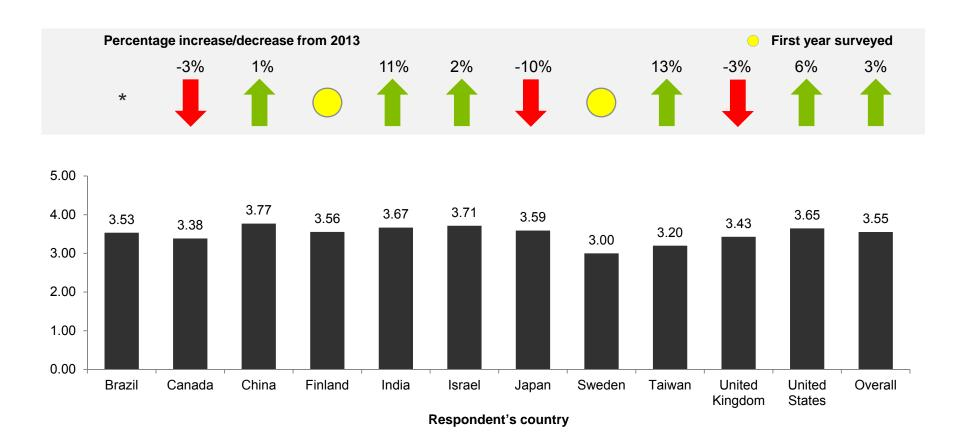
Overall confidence in VC investing in the Enterprise Software sector



Key finding: Enterprise Software scored a 3.5 or higher in most countries.

<sup>\*</sup> YoY data unavailable

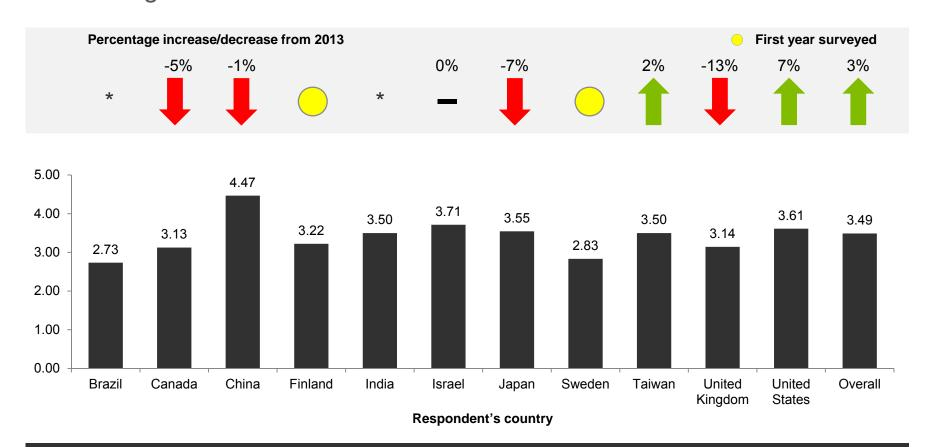
Overall confidence in VC investing in the Consumer Software sector



Key finding: Consumer Software scored a 3 or higher in every country.

<sup>\*</sup> YoY data unavailable

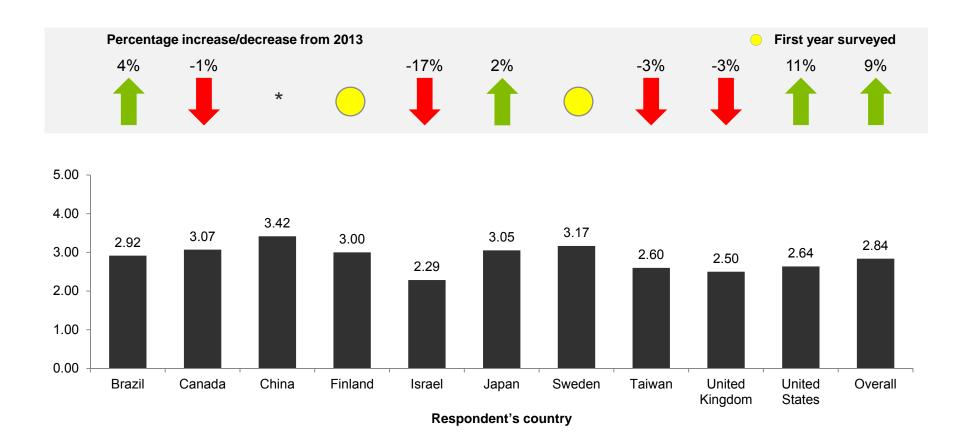
Overall confidence in VC investing in the New Media/Social Networking sector



Key finding: China scores very high in social media.

<sup>\*</sup> YoY data unavailable

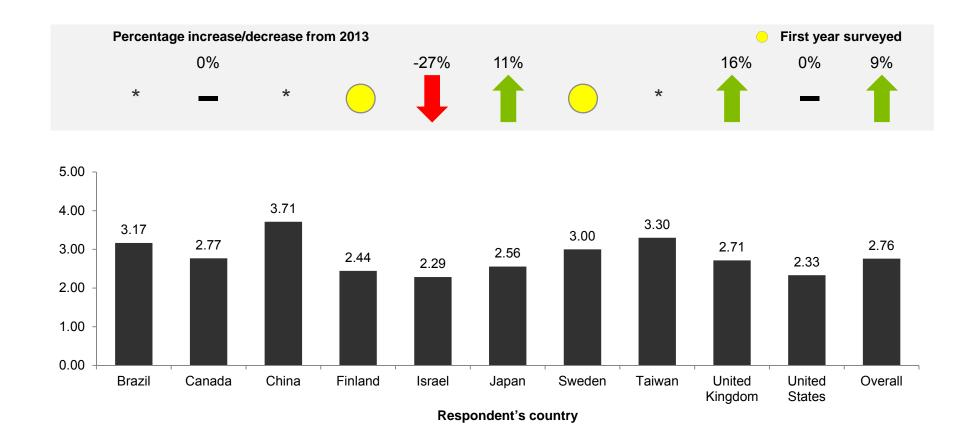
Overall confidence in VC investing in the Hardware sector



Key finding: Low scores across the board, but expected for a mature industry.

<sup>\*</sup> YoY data unavailable

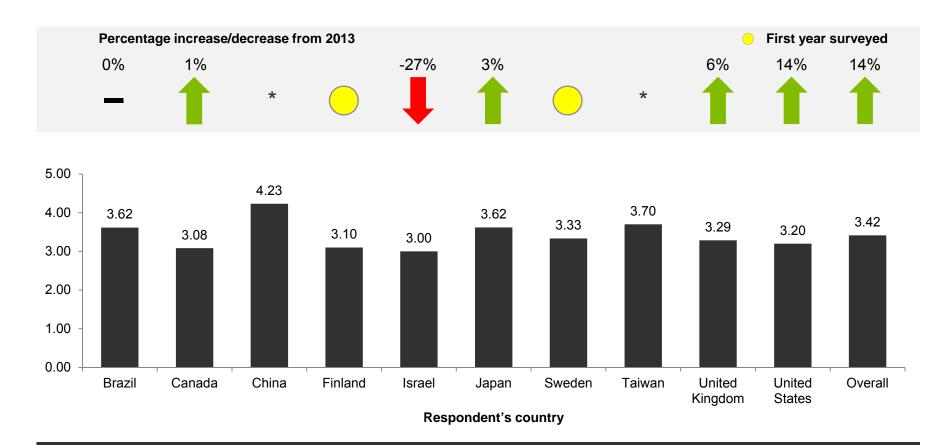
Overall confidence in VC investing in the Semiconductor sector



Key finding: Overall semiconductor confidence levels are the lowest amongst all sectors.

<sup>\*</sup> YoY data unavailable

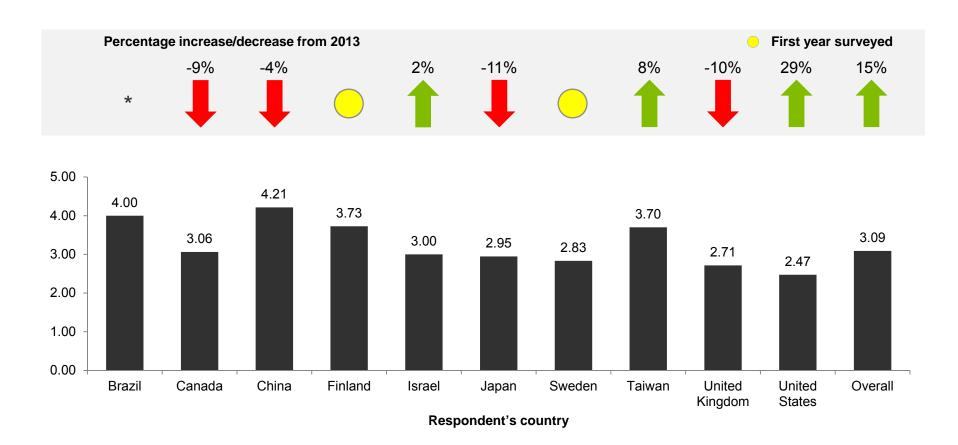
Overall confidence in VC investing in the Robotics sector



Key finding: 14% increase in overall confidence compared to last year.

<sup>\*</sup> YoY data unavailable

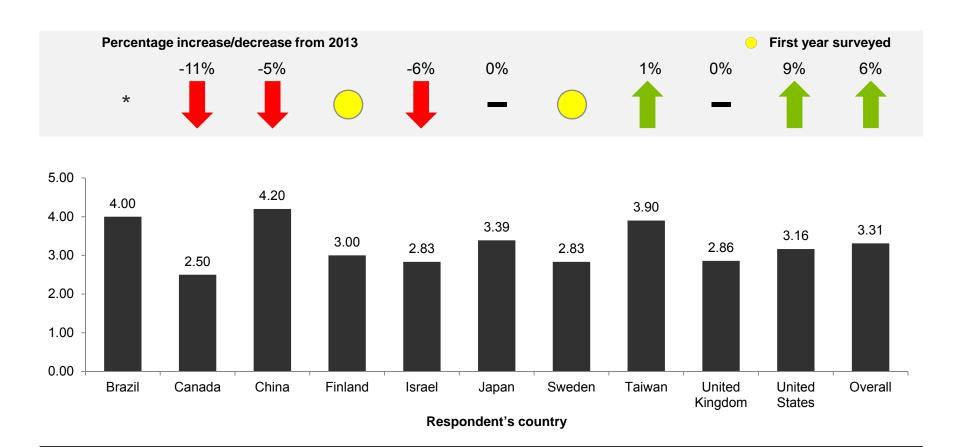
Overall confidence in VC investing in the Energy/clean technologies sector



Key finding: Energy/clean tech saw an increase of 15%. U.S. ranks amongst lowest.

<sup>\*</sup> YoY data unavailable

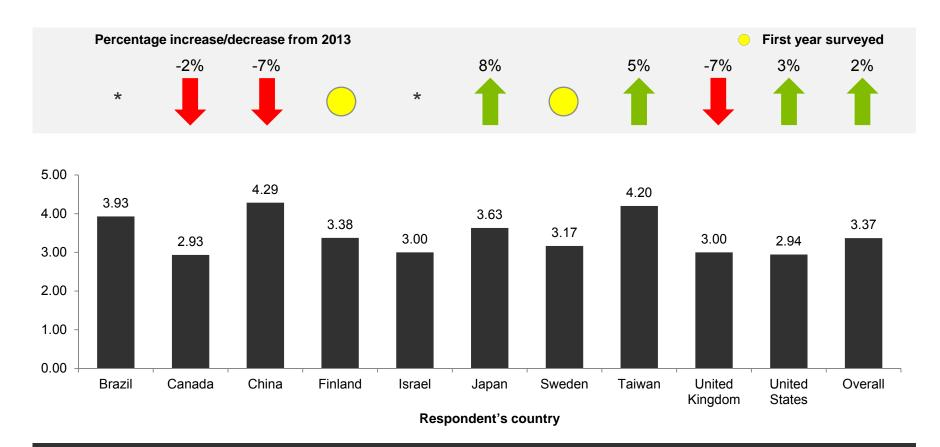
Overall confidence in VC investing in the Biopharmaceuticals sector



Key finding: Biopharm sees slight increase in confidence.

<sup>\*</sup> YoY data unavailable

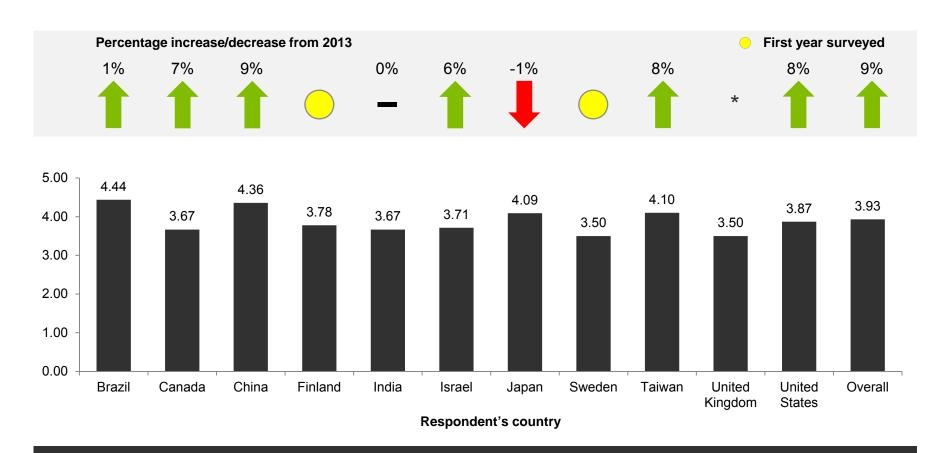
Overall confidence in VC investing in the Medical Device & Equipment sector



**Key finding: Medical devices & equipment remains flat.** 

<sup>\*</sup> YoY data unavailable

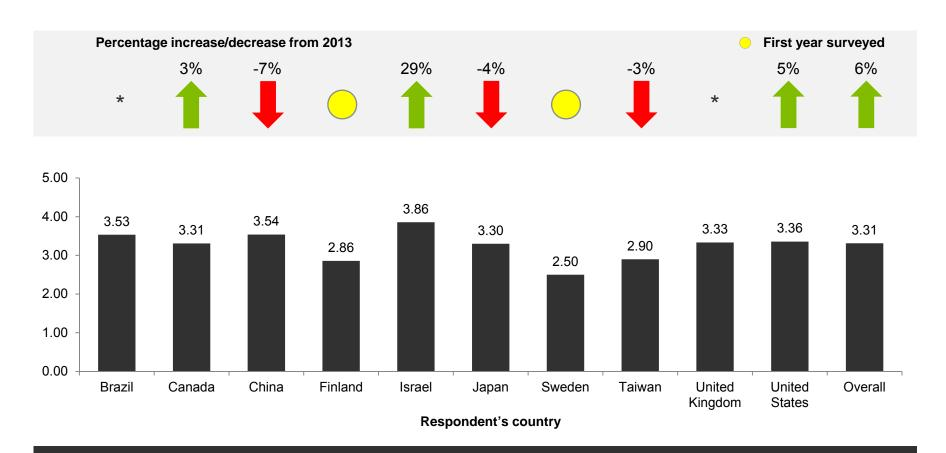
Overall confidence in VC investing in Healthcare IT and Services



Key finding: Healthcare IT saw a slight upward tick, and remains one of the most confident sectors.

<sup>\*</sup> YoY data unavailable

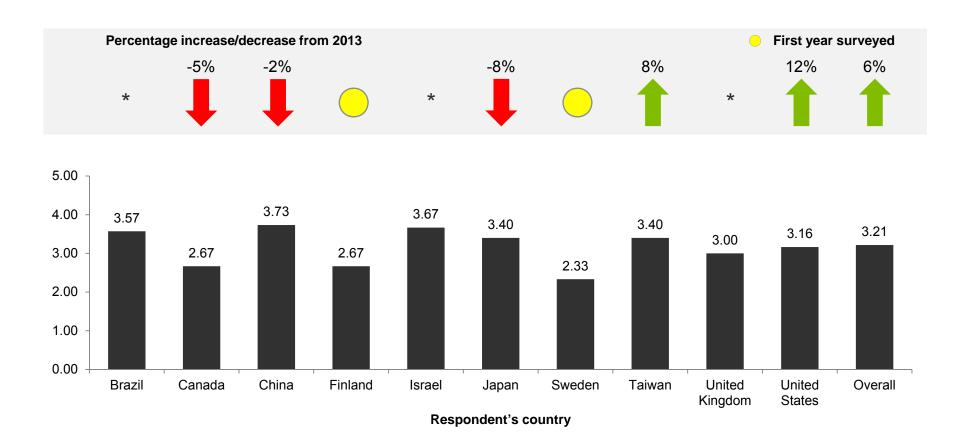
Overall confidence in VC investing in the Financial Services sector



Key finding: Sector had a slight overall increase in confidence.

<sup>\*</sup> YoY data unavailable

Overall confidence in VC investing in the Consumer Business sector



Key finding: Sector saw a slight increase in confidence.

<sup>\*</sup> YoY data unavailable

#### **Contact information**

#### **Kevin Schimmel**

VC Survey Manager
Deloitte Services LP
<a href="mailto:kschimmel@deloitte.com">kschimmel@deloitte.com</a>
+1 602 631 5947

#### **Anisha Sharma**

Public Relations
Deloitte Services LP
<a href="mailto:anissharma@deloitte.com">anissharma@deloitte.com</a>
+1 917 464 3713

#### **Ben Veghte**

VP of Communications
National Venture Capital Association
<a href="mailto:bveghte@nvca.org">bveghte@nvca.org</a>
+1 703 778 9292

This presentation contains general information only and Deloitte is not, by means of this presentation, rendering accounting, business, financial, investment, legal, tax, or other professional advice or services. This presentation is not a substitute for such professional advice or services, nor should it be used as a basis for any decision or action that may affect your business. Before making any decision or taking any action that may affect your business, you should consult a qualified professional adviser. Deloitte shall not be responsible for any loss sustained by any person who relies on this presentation.

#### **About NVCA**

Venture capitalists are committed to funding America's most innovative entrepreneurs, working closely with them to transform breakthrough ideas into emerging growth companies that drive U.S. job creation and economic growth. As the voice of the U.S. venture capital community, the National Venture Capital Association (NVCA) empowers its members and the entrepreneurs they fund by advocating for policies that encourage innovation and reward long-term investment. As the venture community's preeminent trade association, NVCA serves as the definitive resource for venture capital data and unites nearly 400 members through a full range of professional services. For more information about the NVCA, please visit <a href="https://www.nvca.org">www.nvca.org</a>.

#### About Deloitte's Emerging Growth Company (EGC) practice

Deloitte's emerging growth company practice works with innovative high-growth companies on their way to becoming the next generation of market leaders. Through our multidisciplinary approach focused on quality, our team of dedicated professionals understands the challenges that venture capital-backed companies face and offers a broad perspective on emerging issues, leading practices and industry trends. Our extensive IPO experience, across all industries, along with our experienced professionals, enables us to deliver insights that others may have missed. The practice is also home to Tech Venture Centers (TVC) in Waltham, MA and McLean, VA. The Centers are designed to create communities of leading service providers, addressing the needs of emerging, high-growth IPO bound companies and the venture capital community. For more information, please contact <a href="EGC@deloitte.com">EGC@deloitte.com</a> or visit <a href="https://www.deloitte.com/us/egc">www.deloitte.com/us/egc</a>.

#### **About Deloitte**

As used in this document, "Deloitte" means Deloitte LLP and its subsidiaries. Please see <a href="https://www.deloitte.com/us/about">www.deloitte.com/us/about</a> for a detailed description of the legal structure of Deloitte LLP and its subsidiaries. Certain services may not be available to attest clients under the rules and regulations of public accounting.









Official Professional Services Sponsor

Professional Services means audit, tax, consulting and financial advisory services.

Copyright © 2014 Deloitte Development LLC. All rights reserved. 36 USC 220506 Member of Deloitte Touche Tohmatsu Limited